Evolution of the *sex*-Related Locus and Genomic Features Shared in Microsporidia and Fungi

Soo Chan Lee¹, Nicolas Corradi², Sylvia Doan², Fred S. Dietrich^{1,3}, Patrick J. Keeling², Joseph Heitman^{1*}

1 Department of Molecular Genetics and Microbiology, Duke University Medical Center, Durham, North Carolina, United States of America, 2 Canadian Institute for Advanced Research, Department of Botany, University of British Columbia, Vancouver, Canada, 3 Institute for Genome Sciences and Policy, Duke University, Durham, North Carolina, United States of America

Abstract

Background: Microsporidia are obligate intracellular, eukaryotic pathogens that infect a wide range of animals from nematodes to humans, and in some cases, protists. The preponderance of evidence as to the origin of the microsporidia reveals a close relationship with the fungi, either within the kingdom or as a sister group to it. Recent phylogenetic studies and gene order analysis suggest that microsporidia share a particularly close evolutionary relationship with the zygomycetes.

Methodology/Principal Findings: Here we expanded this analysis and also examined a putative *sex*-locus for variability between microsporidian populations. Whole genome inspection reveals a unique syntenic gene pair (*RPS9-RPL21*) present in the vast majority of fungi and the microsporidians but not in other eukaryotic lineages. Two other unique gene fusions (glutamyl-prolyl tRNA synthetase and ubiquitin-ribosomal subunit S30) that are present in metazoans, choanoflagellates, and filasterean opisthokonts are unfused in the fungi and microsporidians. One locus previously found to be conserved in many microsporidian genomes is similar to the *sex* locus of zygomycetes in gene order and architecture. Both *sex*-related and *sex* loci harbor TPT, HMG, and RNA helicase genes forming a syntenic gene cluster. We sequenced and analyzed the *sex*-related locus in 11 different *Encephalitozoon cuniculi* isolates and the sibling species *E. intestinalis* (3 isolates) and *E. hellem* (1 isolate). There was no evidence for an idiomorphic *sex*-related locus in this *Encephalitozoon* species sample. According to sequence-based phylogenetic analyses, the TPT and RNA helicase genes flanking the HMG genes are paralogous rather than orthologous between zygomycetes and microsporidians.

Conclusion/Significance: The unique genomic hallmarks between microsporidia and fungi are independent of sequence based phylogenetic comparisons and further contribute to define the borders of the fungal kingdom and support the classification of microsporidia as unusual derived fungi. And the *sex/sex*-related loci appear to have been subject to frequent gene conversion and translocations in microsporidia and zygomycetes.

Citation: Lee SC, Corradi N, Doan S, Dietrich FS, Keeling PJ, et al. (2010) Evolution of the sex-Related Locus and Genomic Features Shared in Microsporidia and Fungi. PLoS ONE 5(5): e10539. doi:10.1371/journal.pone.0010539

Editor: Elizabeth Didier, Tulane University School of Public Health and Tropical Medicine, United States of America

Received February 25, 2010; Accepted April 15, 2010; Published May 7, 2010

Copyright: © 2010 Lee et al. This is an open-access article distributed under the terms of the Creative Commons Attribution License, which permits unrestricted use, distribution, and reproduction in any medium, provided the original author and source are credited.

Funding: This work was supported by National Institutes of Health (NIH) grant AI50113 to J.H., a grant from the Canadian Institute for Health Research to P.J.K., the Molecular Mycology Pathogenesis Training Program fellowship (AI052080) from the NIH to S.C.L., and a senior postdoctoral fellowship from the Swiss National Science Foundation (PA00P3_124166) to N.C. The funders had no role in study design, data collection and analysis, decision to publish, or preparation of the manuscript.

Competing Interests: The authors have declared that no competing interests exist.

* E-mail: heitm001@duke.edu

Introduction

Microsporidia are obligate intracellular pathogens that mainly infect animals including fish and insects, and also some protists and crustaceans [1,2]. In microsporidia, \sim 150 genera and approximately 1,300 species are known [3]. Thirteen microsporidian species infect humans causing chronic diarrhea in immunocompromised individuals, mainly AIDS patients; in some cases, infection can also occur in otherwise healthy hosts [4]. Microsporidia have a uniquely specialized infection device called the polar tube [5]. The polar spore tube is coiled within dormant spores and when stimulation occurs by encountering and recognizing the host, the polar tube is everted and penetrates the host cell membrane. The polar tube then serves as a conduit for delivery of the infectious material, the sporoplasm. Microsporidial cells lacking a cell wall replicate inside the host and produce meronts, which eventually form mature spores that are released from the host.

The phylogenetic placement of microsporidia has long been debated [6,7]. Originally, microsporidia were placed within an artificial group, the schizomycetes (reviewed in [7]). They were then long considered to be related to other spore forming parasites, but due to the perceived lack of mitochondria, microsporidia were eventually considered to be an ancient eukaryotic lineage [8,9]. Phylogenetic analysis based on protein coding sequences then aligned the microsporidia within the fungal kingdom [10,11,12,13,14,15], and the lack of mitochondria was soon undermined by the discovery of a reduced "mitosome" in microsporidia [8,16]. In addition, recent findings that microsporidian genomes harbor two syntenic ribosomal genes (*RPL21* and

RPS9) that are also syntenic throughout the fungi (with a few exceptions, such as *Schizosaccharomyces pombe*), supports a fungal origin. The *RPL21-RPS9* synteny is only found in microsporidia and fungi [17,18] and not in other opisthokonts or other eukaryotic groups, where these genes are unlinked.

Within the fungi, molecular phylogenetic analyses have suggested a relationship between microsporidia and either ascomycetes and basidiomycetes [19,20] based on some genes, or with zygomycetes based on other genes [21,22]. A phylogenetic relationship with the zygomycetes is also supported by the findings that microsporidian genome architecture is similar to that of zygomycetes, and strongly differs from any other extant fungal phyla [17]. One of the shared loci is of particular potential interest because it may represent a sex locus in microsporidia. This microsporidian sex-related locus is highly similar to the sex locus of the zygomycetes: both contain genes for a triose phosphate transporter (TPT), a high-mobility group (HMG) protein, and an RNA helicase. In zygomycetes, the sex locus orchestrates and regulates sexual reproduction [17,23,24,25,26,27]. This synteny is unique to microsporidia and zygomycetes and absent in other fungi whose genomes are available, including chytridiomycetes, ascomycetes, and basidiomycetes. Therefore, the microsporidian sex-related locus could be involved in an extant sexual cycle, if it is indeed homologous. Furthermore, several recent studies identified the existence of the meiosis specific genes for 'core meiotic recombination machinery' including Spol1, Rad50/Mrel1, Dmc1, Rad51, and Mlh1 in the microsporidian genomes [17,28], which could be an indication of the possible existence of sex in microsporidia [29,30]. However, bona fide sexual development of microsporidia has not been reported although there are some observations and inferences about the possibility based on morphological approaches [31,32].

Here, we have examined the genomic architecture of microsporidia to identify further conserved characteristics to help determine the relationship between microsporidia and other opisthokonts. We have identified unique genomic characteristics shared only in microsporidia and fungi rather than other lineages in the opisthokonts and more divergent eukaryotic lineages that contribute to define the boundaries of the fungal kingdom by features independent of sequence based phylogenetic approaches. We have also analyzed the *sex*-related locus from multiple isolates of Encephalitozoon species to test for the presence of idiomorphic HMG genes as observed in the zygomycete sex locus, in which divergent sexP and sexM genes are encoded by the sex locus of (+)and (-) mating type strains, respectively. Further, we analyzed the TPT, HMG, and RNA helicase genes to determine the phylogenetic relationship with the homologous genes of zygomycetes. We discuss the evolutionary trajectory of the sex locus within the basal fungal lineages for the zygomycetes and microsporidia.

Results and Discussion

Genome structure data support the Microsporidia as fungi

Virtually all available evidence now supports a phylogenetic relationship between microsporidia and the fungi, but whether they are within or sisters to the fungi remains contentious, as does exactly what fungal lineage they might be most closely related to. Individual gene phylogenies place the microsporidia close to the ascomycetes, basidiomycetes, or zygomycetes [19,20,22,33], whereas combined tubulin phylogenies place them with the zygomycetes [21] and a four gene phylogeny suggests that microsporidia are related to *Rozella* [15]. We have found that

microsporidian genomes share an overall higher degree of gene order conservation with zygomycetes than with any other fungal lineage that has been well sampled at the genomic level. Interestingly, one conserved gene pair found in microsporidia (RPS9-RPL21) was also identified in all known fungal genomes except that of Schizosaccharomyces pombe (Figure 1 and Figure S1) [17,18,34]. To test whether this gene pair is a stable marker for fungi, we searched more broadly within the fungi and other opisthokonts. Three other Schizosaccharomyces fission yeast species, S. japonicus, S. octosporus, and S. cryophobus were also found to lack this gene pair, and interestingly the chytrid Spizellomyces punctatus was also found to lack the RPS9-RPL21 pair (Figure 1), and in these species homologs for both genes are present but unlinked. Thus, independent chromosome translocations might have occurred in the two fungal lineages that unlinked the two ribosomal genes in these exceptional species in the fungal kingdom.

Searching for similar genomic markers revealed two other highly conserved characteristics that help distinguish microsporidia from non-fungal opisthokonts. First, a gene encoding a fusion protein between ubiquitin and the ribosomal S30 protein is found in choanozoans as well as metazoans [35], whereas in all fungal lineages, including microsporidia, these two domains are present as separate genes that are unlinked (Figure 1 and Figure S2). Similarly, a glutamyl-prolyl tRNA synthetase fusion protein is also found in metazoans, choanoflagellates and the filasterean Capsaspora [36]. Here, two tRNA synthetase domains are linked by an RNA binding domain that regulates gene expression through controlling translation [37,38]. We found no such fusion gene in the fungal genomes analyzed, including microsporidia, zygomycetes, chytridiomycetes, ascomycetes, and basidiomycetes (Figure 1 and Figure S3). Thus, these two fusion proteins appear to have arisen within the opisthokonts, after the divergence of the ancestors of fungi and metazoans. While these fusions do not suggest a specific fungal lineage that is particularly close to microsporidia, they do support the specific relationship between microsporidia and fungi as a whole to the exclusion of other major opisthokont lineages.

Conservation of sex-related loci in microsporidia

Among the many gene pairs found to be conserved between microsporidia and zygomycetes in our previous study, one of particular interest was a putative sex-related locus in microsporidia [39]. This locus, which comprises an HMG domain-containing gene flanked by RNA helicase and triose phosphate transporter (TPT) genes, is similar in architecture to the sex loci of the zygomycetes Mucor circinelloides, Phycomyces blakesleeanus, and Rhizopus oryzae. In microsporidia, an additional hypothetical protein is found downstream of the TPT gene, and the E. cuniculi sex-related locus also contains a second novel gene with limited identity to HMG genes (weak HMG protein gene) (Figure 2). Interestingly, the sex-related locus of the recently sequenced Nosema ceranae genome is similar to that of Antonospora locustae in that the RNA helicase gene is not linked to the HMG gene in either genome (Figure 2). Molecular phylogenetic analysis consistently shows *Encephalitozoon* is more closely related to *Nosema* than either are to Enterocytozoon, so this pattern suggests the locus was present in the ancestor of Nosema. Moreover, in N. ceranae a hypothetical protein that is found elsewhere in the genomes of all other microsporidia investigated is found in place of the hypothetical protein linked to the HMG gene. Overall, the greater diversity of this locus now apparent suggests that gene conversion and translocation may have occurred frequently around/within the sex-related locus in microsporidia. This variation is also found in the sex locus of three

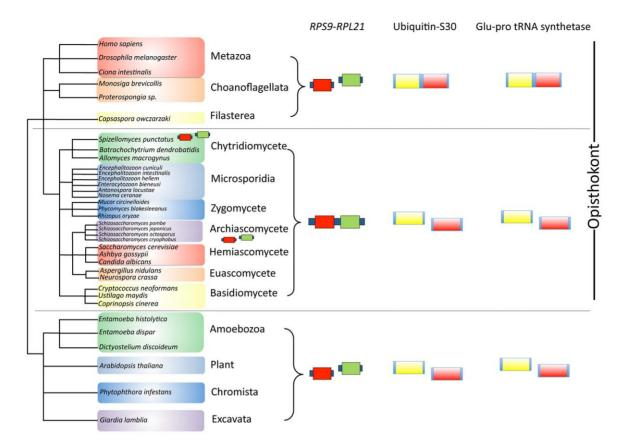


Figure 1. Unique genome characteristics for the fungi and microsporidia. The *RPS9-RPL21* synteny is uniquely found in the fungal and microsporidian genomes with two exceptions including *Schizosaccharomyces* species and *S. punctatus*. The two ribosomal genes, *RPS9* and *RPL21*, are present but unlinked in other non-fungal eukaryotes. Two gene fusions are present in the metazoan and pre-metazoan lineages. Ubiquitin and ribosomal small subunit S30 are encoded by one fused gene (ubiquitin-S30) and two amino-acyl synthetase domains for glutamine and proline are encoded by one gene (glu-pro tRNA synthetase). However, within the opisthokonts, the fungi and microsporidia do not contain either fused gene and two unlinked and separate genes encode each domain. doi:10.1371/journal.pone.0010539.g001

zygomycetes, where the orientation of the TPT and SexP/M genes differs and there is a repetitive element or additional ORF found in the *P. blakesleeanus* and *R. oryzae sex* locus, respectively [17,23,40].

Variation in the putative *sex*-related locus of microsporidia

If this region is a *sex* locus in microsporidia, we might expect to find variation corresponding to distinct *sex* alleles. To test for the presence of such variation, we compared the sequences of *sex*-related locus genes for the presence of multiple paralogs, and also characterized the putative *sex*-related locus from three distinct species and multiple strains in the genus *Encephalitozoon*.

Characterization of the sex-related loci of *E. intestinalis* and *E. hellem* revealed an overall architecture identical to that of *E. cuniculi:* TPT, HP, HMG, weak HMG, and RNA helicase gene (Figure 2). The overall sequence conservation between homologous genes in these three species was also very high (for example see Figure 3). All *Encephalitozoon* isolates were found to be highly conserved (i.e., not an opposite mating type. See below) and the HMG proteins in all *Encephalitozoon* species as well as *A. locustae* have two HMG domains in the HMG protein (Figure 3) [17], whereas in the HMG proteins in N. *ceranae* and *E. bieneusi* only one HMG domain was found (data not shown) [17]. The HMG proteins have ~90% identity between the three *Encephalitozoon* species, whereas the weak HMG domain proteins have relatively lower alignment

scores (~45% identity between *E. cuniculi* vs. *E. intestinalis*, ~46% identity between *E. intestinalis* vs. *E. hellem*, and ~51% identity between *E. cuniculi* vs. *E. hellem*). Comparison of the hypothetical proteins showed >78% identity between each species (data not shown). Thus, only the weak HMG domain protein was shown to be more diverged than the other proteins encoded by the *sex*-related locus between the three species. However the similarity is much higher than between SexP and SexM in zygomycetes. Given that the SexP and SexM proteins share only 14% and 20% similarity in *M. circinelloides* and *P. blakesleeanus*, respectively, the level of variation in microsporidian HMGs does not support the presence of idiomorphic HMG/weak HMG genes in the *Encephalitozoon* species complex.

To examine the level of variation within species for possible allelic heterogeneity, the *sex*-related locus was characterized from eleven genetically distinct *E. cuniculi* isolates and three strains of *E. intestinalis* from different host environments. The *sex*-related locus of the three *E. intestinalis* isolates was also very similar (>99% identity), as were all eleven isolates of *E. cuniculi*.

Given the level of sampling at least for *E. cuniculi*, it seems unlikely that multiple distinct *sex* type alleles exist with equal frequency at this locus, so if *E. cuniculi* sexual development occurs, is the *sex*-related locus involved and if so how? One possibility is that an opposite mating type allele/idiomorph is infrequent or rare, as is in case in the human pathogenic basidiomycete *Cryptococcus neoformans* [41]. A second possibility is that *E. cuniculi* is

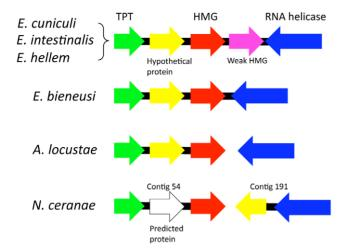


Figure 2. *sex-***related locus of microsporidia.** *Encephalitozoon cuniculi, E. intestinalis,* and *E. hellem* share the same *sex-***related** locus architecture containing the TPT, HMG, weak HMG, and RNA helicase genes. The weak HMG is not conserved outside *Encephalitozoon* species examined including *E. bieneusi, A. locustae*, and *N. ceranae*. In two insect pathogenic microsporidia, *A. locustae* and *N. ceranae*, the RNA helicase gene is unlinked to the HMG genes. The *N. ceranae* sex-related locus contains an additional predicted ORF between the TPT and HMG genes. A hypothetical protein is also linked in the *sex*-related locus across the microsporidia analyzed. Gene sizes are not to scale. doi:10.1371/journal.pone.0010539.g002

homothallic (self-fertile) [42] and sex might involve unisexual reproduction, similar to *C. neoformans* [43,44,45] or *Candida albicans* [46,47]. The *E. cuniculi* HMG protein contains two HMG domains whereas zygomycete SexP and SexM have only one HMG domain (Figure 3) [17]. The two HMG domains may function separately and play the equivalent roles of SexP and SexM. This does not, however, explain the single HMG-domain containing proteins of *N. ceranae* and *Enterocytozoon bieneusi*. Alternatively, the weak HMG protein in the *Encephalitozoon sex*-related locus [17] (Figure 2) could play functions equivalent to SexP and SexM, but once again this protein was not observed in the other microsporidia.

Linking the *sex*-related locus to sexual development in microsporidia

As of yet, there is no direct evidence linking the *sex*-related locus to sex determination or sexual reproduction in the microsporidia. The types of evidence that would be necessary to assign such a functional role could include a demonstration of opposite alleles or idiomorphs present in different isolates. We have sequenced the *sex*-related locus in eleven different *E. cuniculi* isolates, however, and found them to be highly conserved with the exception of a few point mutations, which tellingly are restricted to the flanking genes and are not found in the HMG or weak HMG genes (Figures 3 and 4).

Of course the zygomycete *sex* locus is just one strategy of many used in fungi. Given the independent data favoring a zygomycete origin of microsporidia, both from genome structure and some molecular phylogeny, it is the most reasonable system to search for initially, but others should also be considered if the *sex*-related locus proves not to be related to sex after all. For example, basidiomycetes utilize homeodomain (HD) transcription factors to orchestrate and regulate sexual development, such as the *Ustilago maydis b* alleles that encode two divergently transcribed HD1 and HD2 class proteins (reviewed in [48]), or the *Coprinopsis cinerea A* locus that also encodes two divergently transcribed homeodomain proteins [49]. In *Cryptococcus*, the α and **a** mating type locus encodes different classes of HD proteins, in which the MATa allele encodes only an HD2 factor (Sxi2a) while the $MAT\alpha$ allele encodes only an HD1 factor (Sxi1a), in contrast to other basidiomycete MAT loci [50]. It would be worthwhile to investigate whether microsporidia have a pair of HD genes that are idiomorphic between isolates, as in U. maydis, or two functionally different HD in the same locus, as in different isolates as in Cryptococcus. We investigated three homeodomain gene clusters described previously (six HD genes: ECU03_0600, ECU03_0610, ECU04_0970, ECU04_1030, ECU10_1470, and ECU10_1480) [17,51] in three E. cuniculi isolates that were previously proposed to represent candidate mating type loci [52]. Once again, however, no evidence for distinct alleles or idiomorphs was apparent from sequence analysis across the three homeodomain gene clusters (GenBank accession at HM049491 to HM049502) (Figure S4).

Although there is some morphological data that has been interpreted to suggest that some microsporidian species may undergo sexual reproduction [31,32], this is not known for any of the six species in the current analysis. The type of evidence that would be necessary to show this definitively includes a demonstration of marker exchange (recombination) following co-infection of distinct isolates, or the finding that ploidy changes occur in the population (such as the finding of diploid or dikaryon isolates, or isolates heterozygous for genomic markers). Finally, to provide evidence linking the sex-related locus to sexual reproduction will require, for example, documentation that the genes therein are expressed at an appropriate time in the life cycle, or to show a candidate protein binds physically to the promoters for meiotic gene homologs by chromatin immunoprecipitation studies. These and other studies are ongoing to test whether sexual reproduction occurs in E. cuniculi, and whether the sex-related locus participates in this process.

Oblique ortholog assignment between the *sex*-related/ *sex* locus genes of microsporidia and zygomycetes

The sex-related locus in the *E. cuniculi* genome was originally identified using Blast searches with the sexP gene from the functionally-defined sex locus from *Phycomyces blakesleeanus* [23]. This revealed the homologous *E. cuniculi* HMG gene that is unique in the genome, and the region around this gene was then subjected to manual annotation and inspection, revealing the presence of a flanking triose phosphate transporter (TPT) gene and an RNA helicase gene homologs, strikingly similar to the organization of the sex locus in *P. blakesleeanus*, and also in *Mucor circinelloides* and *Rhizopus oryzae*. Here we address whether the genes flanking and within the sex and sex-related loci are orthologs or paralogs.

With respect to the HMG gene contained in the sex-related locus, while Blast searches with P. blakesleeanus SexP identify the E. cuniculi gene as homologous, reciprocal Blast searches with the E. cuniculi gene against other fungi return a variety of related HMG proteins in the R. oryzae genome. Construction of phylogenetic trees based on either the isolated HMG domains or the full-length proteins suggests that the high rate of divergence makes identifying orthologs problematic. Indeed, no microsporidian genes that are clear candidates to be orthologous with either SexP/M were found, although one domain of the E. cuniculi sex-related locus gene did branch with the *M. circinelloides* SexM with no bootstrap support. Further, there was low bootstrap support for virtually all nodes in the tree (Figure 4A). In fact, the zygomycete sex genes do not form a clade even though there is no question that the sexMand sexP genes are paralogous given the level of sequence identity and functional analysis (Figure 5A). Similarly, the microsporidian

EC1	MSGPCLLLKFYKPFLYPLITMVTEKSKKPRSKTAVKRRKDPNA <mark>PKKPMSGYFIFG</mark>	EC4	MTLFTGFIVFLFFSRSIFRNCIPLGMHR-DVLRFLCKTSTKQRSPYSVFAREFFRENR
EC5	MSGPCLLLKFYKPFLYPLITMVTEKSKKPRSKTAVKRRKDPNA <mark>PKKPMSGYFIFG</mark>	EC7	MTLFTGFIVFLFFSRSIF-NCIPLGMHR-DVLRFLCKTSTKQRSPYSVFAREFFRENR
EC2	MSGPCLLLKFYKPFLYPLITMVTEKSKKPRSKTAVKRRKDPNA <mark>PKKPMSGYFIFG</mark>	EC11	MTLFTGFIVFLFFSRSIFRNCIPLGMHR-DVVRFLCKTSTKQRSPYSVFAREFFRENR
EC3	MSGPCLLLKFYKPFLYPLITMVTEKSKKPRSKTAVKRRKDPNA <mark>PKKPMSGYFIFG</mark>	EC8	MTLFTGFIVFLFFSRSIFRNCIPLGMHR-DVLRFLCKTSTKQRSPYSVFAREFFRENR
EC7	MSGPCLLLNFYKPFLYPLITMVTEKSKKPRSKTAVKRRKDPNA <mark>PKKPMSGYFIFG</mark>	EC10	MTLFTGFIVFLFFSRSIFRNCIPLGMHR-DVLRFLCKTSTKQRSPYSVFAREFFRENR
EC19	MSGPCLLLNFYKPFLYPLITMVTEKSKKPRSKTAVKRRKDPNA <mark>PKKPMSGYFIFG</mark>	EC6	MTLFTGFIVFLFFSRSIFRNCIPLGMHR-DVLRFLCKTSTKQRSPYSVFAREFFRENR
EC4	MSGPCLLLNFYKPFLYPLITMVTEKSKKPRSKTAVKRRKDPNA <mark>PKKPMLGYFIFG</mark>	EC5	MTLFTGFIVFLFFSRSIFRNCIPLGMHR-DVLRFLCKTSTKQRSPYSVFAREFFRENR
EC10	MSGPCLLLNFYKPFLYPLITMVTEKSKKPRSKTAVKRRKDPNA <mark>PKKPMSGYFIFG</mark>	EC3	MTLFTGFIVFLFFSRSIFRNCIPLGMHR-DVLRFLCKTSTKQRSPYSVFAREFFRENR
EC8	MSGPCLLLNFYKPFLYPLITMVTEKSKKPRSKTAVKRRKDPNA <mark>PKKPMSGYFIFG</mark>	EC2	MTLFTGFIVFLFFSRSIFRNCIPLGMHR-DVLRFLCKTSTKQRSPYSVFAREFFRENR
EC11	MSGPCLLLNFYKPFLYPLITMVTEKSKKPRSKTAVKRRKDPNA <mark>PKKPMSGYFIFG</mark>	EC1	MTLFTGFIVFLFFSRSIFRNCIPLGMHR-DVLRFLCKTSTKQRSPYSVFAREFFRENR
EC6	MSGPCLLLNFYKPFLYPLITMVTEKSKKPRSKTAVKRRKDPNAPKKPMSGYFIFG	EC9	MTLFTGFIVFLFFSRSIFRNCIPLGMHR-DVLRFLCKTSTKQRSPYSVFAREFFRENR
EH	PWTEKSKKPKSKTAVKRRKDPNAPKKPMSGYFIFG	EH	PTKQRSPYSVFAREFFRDNR
EI18	MVTEKSKKPRSKAAVKKRKDPNAPKKPMSGYFIFG	EI18	MDSIYWPLLYYLIPLVYFSKIHTPEMKFFESLYSMPTKQRSPFTVFARDFFQSNN
EIg	MVTEKSKKPRSKAAVKKRKDPNAPKKPMSGYFIFG	EIG	MDSIYWPLLYYLIPLVYFSKIHTPEMKFFESLYSMPTKQRSPFTVFARDFFQSNN
EI17	MVTEKSKKPRSKAAVKKRKDPNA <mark>PKKPMSGYFIFG</mark>	EI17	MDSIYWPLLYYLIPLVYFSKIHTPEMKFFESLYSMPTKQRSPFTVFARDFFQSNN
	***************************************		* : : .*****::***::**:.*.
EC1	QEQRKKNEELSRLPVADQGRAISEMWKKLSDEEREEYNKISNRERELYQARIE	EC4	
EC1 EC5	QEQRAINEELSRLPVADQGRAISEMWARLSDEEREEINKISNRERELIQARIE QEQRKKNEELSRLPVADQGRAISEMWKKLSDEEREEYNKISNRERELYQARIE	EC4 EC7	FRYESYVLLAKAMVEEWGKMQAEEKSVYVEKCNKDLQTIGKSPDG-DENKPSDDLDSMKK
ECS EC2			FRYESYVLLAKAMVEEWGKMQAEEKSVYVEKCNKDLQTIGKSPDG-DENKPPDDLDSMKK
	QEQRKKNEELSRLPVADQGRAISEMWKKLSDEEREEYNKISNRERELYQARIE	EC11	FRYESYVLLAKAMVEEWGKMQAEEKSVYVEKCNKDLQTIGKSPDG-DENKPSDDLDSMKK
EC3	QEQRKKNEELSRLPVADQGRAISEMWKKLSDEEREEYNKISNRERELYQARIE	EC8	FRYESYVLLAKAMVEEWGKMQAEEKSVYVEKCNKDLQTIGKSPDG-DENKPSDDLDSMKK
EC7	QEQRKKNEELSRLPVADQGRAISEMWKKLSDEEREEYNKISNRERELYQARIE	EC10	FRYESYVLLAKAMVEEWGKMQAEEKSVYVEKCNKDLQTIGKSPDG-DENKPSDDLDSMKK
EC19	QEQRKKNEELSRLPVADQGRAISEMWKKLSDEEREEYNKISNRERELYQARIE	EC6	FRYESYVLLAKAMVEEWGKMQAEEKSVYVEKCNKDLQTIGKSPDG-DENKPSDDLDSMKK
EC4	QEQRKKNEELSRLPVADQGRAISEMWKKLSDEEREEYNKISNRERELYQARIE	EC5	FRYESYVLLAKAMVEEWGKMQAEEKSVYVEKCNKDLQTIGKSPDG-DENKPSDDLDSMKK
EC10	QEQRKKNEELSRLPVADQGRAISEMWKKLSDEEREEYNKISNRERELYQARIE	EC3	FRYESYVLLAKAMVEEWGKMQAEEKSVYVEKCNKDLQTIGKSPDG-DENKPSDDLDSMKK
EC8	QEQRKKNEELSRLPVADQGRAISEMWKKLSDEEREEYNKISNRERELYQARIE	EC2	FRYESYVLLAKAMVEEWGKMQAEEKSVYVEKCNKDLQTIGKSPDG-DENKPSDDLDSMKK
EC11	QEQRKKNEELSRLPVADQGRAISEMWKKLSDEEREEYNKISNRERELYQARIE	EC1	FRYESYVLLAKAMVEEWGKMQAEEKSVYVEKCNKDLQTIGKSPDG-DENKPSDDLDSMKK
EC6	QEQRKKNEELSRLPVADQGRAISEMWKKLSDEEREEYNKISNRERELYQARIE	EC9	FRYESYVLLAKAMVEEWGKMQAEEKSVYVEKCNKDLQTIGKSPDG-DENKPSDDLDSMKK
EH	QEQRKKNEELSKLPVAEQGRAISEMWKKLTDEEREEYNKISNKERELYQAKAKVE	EH	NEYPNCVDLAKALVKVWNEMEDEEKSIYAERCDRGLSDTRGL-EG-DEGNMSCDKNTISK
EI18	QEQRKKNEELSKLPVADQGRSISEMWKKLSDEEREEYNKISNKERELYLAKVE	EI18	YKYTSCVDTALNMMAVWKEMPDEERNMYVEKCNKDLEEANEL-DGCDDGNLVNDTNTIKE
EIg	QEQRKKNEELSKLPVADQGRSISEMWKKLSDEEREEYNKISNKERELYLAKVE	EIG	YKYTSCVDTALNMMAVWKEMPDEERNMYVEKCNKDLEEANEL-DGCDDGNLVNDTNTIKK
EI17	QEQRKKNEELSKLPVADQGRSISEMWKKLSDEEREEYNKISNKERELYLAKVE	EI17	YKYTSCVDTALNMMAVWKEMPDEERNMYVEKCNKDLEEANEL-DGCDDGNLVNDTNTIKK
	***************************************		.* . * * :: * :* **:.:*.*:*:.*. :* *:.: * :::::
EC1	EYKK SDEYHNHLEKVAADEAAAGKKKKGIKKVTGYNEFFKAVRKAVSEENPSFTM	EC4	LRKYAQSGYTHRWEYSGYLFFVSEIFDICCDVNVSPEENVRMFAEMWNQLDNETQTKCRN
		EC7	T DEVA OCCUTUDE DEVCCUT PERCETED T CODMNICE DEENICIDMEN EMENIOT DIFTOTECON
EC5	EYKKSDEYHNHLEKAAADEAAAGKKKKGIKKVTGYNEFFKAVRKAVSEENPSFTM	EC7	LRKYAQSGYTHRWEYSGYLFFVSEIFDICCDMNVSPEENVRMFAEMWNQLDNETQTKCRN
EC2	EYKK <mark>SDEYHNHLEKVAADEAAAGKKKK</mark> GIKKVTGYNEFFKAVRKAVSEENPSFTM	EC11	LRKYAQSGYTHRWEYSGYLFFVSEIFNICCDMNVSPEENVRMFAEMWNQLDNETQTKCRN
EC2 EC3	<mark>EYKK</mark> SDEYHNHLEKVAADEAAAGKKKGIKKVTGYNEFFKAVRKAVSEENPSFTM <mark>EYKK</mark> SDEYHNHLEKVAADEAAAGKKKKGIKKVTGYNEFFKAVRKAVSEENPSFTM	EC11 EC8	$eq:lrkyaqsgythrweysgylffvseifniccdmnvspeenvrmfaemwnqldnetqtkcrn \\ lrkyaqsgythrweysgylffvseifdiccdmnvspeenvrmfaemwnqldnetqtkcrn \\$
EC2 EC3 EC7	<mark>EYKK</mark> SDEYHNHLEKVAADEAAAGKKKKGIKKVTGYNEFFKAVRKAVSEENPSFTM <mark>EYKK</mark> SDEYHNHLEKVAADEAAAGKKKKGIKKVTGYNEFFKAVRKAVSEENPSFTM <mark>EYKK</mark> SDEYHNHLEKVVADEAAAGKKKKGIKKVTGYNEFFKAVRKAVSEENPSFTM	EC11 EC8 EC10	LRKYAQSGYTHRWEYSGYLFFVSEIFNICCDMNVSPEENVRMFAEMWNQLDNETQTKCRN LRKYAQSGYTHRWEYSGYLFFVSEIFDICCDMNVSPEENVRMFAEMWNQLDNETQTKCRN LRKYAQSGYTHRWEYSGYLFFVSEIFDICCDMNVSPEENVRMFAEMWNQLDNETQTKCRN
EC2 EC3 EC7 EC19	<mark>EYKK</mark> SDEYHNHLEKVAADEAAAGKKKKGIKKVTGYNEFFKAVRKAVSEENPSFTM <mark>EYKK</mark> SDEYHNHLEKVAADEAAAGKKKKGIKKVTGYNEFFKAVRKAVSEENPSFTM <mark>EYKK</mark> SDEYHNHLEKVVADEAAAGKKKKGIKKVTGYNEFFKAVRKAVSEENPSFTM <mark>EYKK</mark> SDEYHNHLEKVAADEAAAGKKK-GIKKVTGYNEFFKAVRKAVSEENPSFTM	EC11 EC8 EC10 EC6	LRKYAQSGYTHRWEYSGYLFFVSEIFNICCDMNVSPEENVRMFAEMWNQLDNETQTKCRN LRKYAQSGYTHRWEYSGYLFFVSEIFDICCDMNVSPEENVRMFAEMWNQLDNETQTKCRN LRKYAQSGYTHRWEYSGYLFFVSEIFDICCDMNVSPEENVRMFAEMWNQLDNETQTKCRN LRKYAQSGYTHRWEYSGYLFFVSEIFDICCDNNVSPEENVRMFAEMWNQLDNETQTKCRN
EC2 EC3 EC7 EC19 EC4	EYKK <mark>SDEYHNHLEKVAADEAAAGKKKKGIKKVTGYNEFFKAVRKAVSEENPSFTM EYKKSDEYHNHLEKVAADEAAAGKKKKGIKKVTGYNEFFKAVRKAVSEENPSFTM EYKKSDEYHNHLEKVVADEAAAGKKKKGIKKVTGYNEFFKAVRKAVSEENPSFTM EYKKSDEYHNHLEKVAADEAAAGKKKKGIKKATGYNEFFKAVRKAVSEENPSFTM</mark>	EC11 EC8 EC10 EC6 EC5	LRKYAQSGYTHRWEYSGYLFFVSEIFNICCDMNVSPEENVRMFAEMWNQLDNETQTKCRN LRKYAQSGYTHRWEYSGYLFFVSEIFDICCDMNVSPEENVRMFAEMWNQLDNETQTKCRN LRKYAQSGYTHRWEYSGYLFFVSEIFDICCDMNVSPEENVRMFAEMWNQLDNETQTKCRN LRKYAQSGYTHRWEYSGYLFFVSEIFDICCDMNVSPEENVRMFAEMWNQLDNETQTKCRN
EC2 EC3 EC7 EC19 EC4 EC10	EYKKSDEYHNHLEKVAADEAAAGKKKKGIKKVTGYNEFFKAVRKAVSEENPSFTM EYKKSDEYHNHLEKVAADEAAAGKKKKGIKKVTGYNEFFKAVRKAVSEENPSFTM EYKKSDEYHNHLEKVVADEAAAGKKKKGIKKVTGYNEFFKAVRKAVSEENPSFTM EYKKSDEYHNHLEKVAADEAAAGKKKGIKKATGYNEFFKAVRKAVSEENPSFTM EYKKSDEYHNHLEKVAADEAAAGKKKKGIKKVTGYNEFFKAVRKAVSEENPSFTM	EC11 EC8 EC10 EC6 EC5 EC3	LRKYAQSGYTHRWEYSGYLFFVSEIFNICCDMNVSPEENVRMFAEMWNQLDNETQTKCRN LRKYAQSGYTHRWEYSGYLFFVSEIFDICCDMNVSPEENVRMFAEMWNQLDNETQTKCRN LRKYAQSGYTHRWEYSGYLFFVSEIFDICCDMNVSPEENVRMFAEMWNQLDNETQTKCRN LRKYAQSGYTHRWEYSGYLFFVSEIFDICCDMNVSPEENVRMFAEMWNQLDNETQTKCRN LRKYAQSGYTHRWEYSGYLFFVSEIFDICCDMNVSPEENVRMFAEMWNQLDNETQTKCRN LRKYAQSGYTHRWEYSGYLFFVSEIFDICCDMNVSPEENVRMFAEMWNQLDNETQTKCRN
EC2 EC3 EC7 EC19 EC4 EC10 EC8	EYKKSDEYHNHLEKVAADEAAAGKKKKGIKKVTGYNEFFKAVRKAVSEENPSFTM EYKKSDEYHNHLEKVAADEAAAGKKKKGIKKVTGYNEFFKAVRKAVSEENPSFTM EYKKSDEYHNHLEKVVADEAAAGKKKKGIKKVTGYNEFFKAVRKAVSEENPSFTM EYKKSDEYHNHLEKVAADEAAAGKKKGIKKATGYNEFFKAVRKAVSEENPSFTM EYKKSDEYHNHLEKVAADEAAAGKKKKGIKKATGYNEFFKAVRKAVSEENPSFTM EYKKSDEYHNHLEKVAADEAAAGKKKKGIKKVTGYNEFFKAVRKAVSEENPSFTM	EC11 EC8 EC10 EC6 EC5 EC3 EC2	LRKYAQSGYTHRWEYSGYLFFVSEIFNICCDMNVSPEENVRMFAEMWNQLDNETQTKCRN LRKYAQSGYTHRWEYSGYLFFVSEIFDICCDMNVSPEENVRMFAEMWNQLDNETQTKCRN LRKYAQSGYTHRWEYSGYLFFVSEIFDICCDMNVSPEENVRMFAEMWNQLDNETQTKCRN LRKYAQSGYTHRWEYSGYLFFVSEIFDICCDMNVSPEENVRMFAEMWNQLDNETQTKCRN LRKYAQSGYTHRWEYSGYLFFVSEIFDICCDMNVSPEENVRMFAEMWNQLDNETQTKCRN LRKYAQSGYTHRWEYSGYLFFVSEIFDICCDMNVSPEENVRMFAEMWNQLDNETQTKCRN LRKYAQSGYTHRWEYSGYLFFVSEIFDICCDMNVSPEENVRMFAEMWNQLDNETQTKCRN
EC2 EC3 EC7 EC19 EC4 EC10 EC8 EC11	EYKKSDEYHNHLEKVAADEAAAGKKKKGIKKVTGYNEFFKAVRKAVSEENPSFTM EYKKSDEYHNHLEKVAADEAAAGKKKKGIKKVTGYNEFFKAVRKAVSEENPSFTM EYKKSDEYHNHLEKVVADEAAAGKKKGIKKVTGYNEFFKAVRKAVSEENPSFTM EYKKSDEYHNHLEKVAADEAAAGKKKGIKKATGYNEFFKAVRKAVSEENPSFTM EYKKSDEYHNHLEKVAADEAAAGKKKKGIKKVTGYNEFFKAVRKAVSEENPSFTM EYKKSDEYHNHLEKVAADEAAAGKKKKGIKKVTGYNEFFKAVRKAVSEENPSFTM EYKKSDEYHNHLEKVAADEAAAGKKKGIKKVTGYNEFFKAVRKAVSEENPSFTM	EC11 EC8 EC10 EC6 EC5 EC3 EC2 EC1	LRKYAQSGYTHRWEYSGYLFFVSEIFNICCDMNVSPEENVRMFAEMWNQLDNETQTKCRN LRKYAQSGYTHRWEYSGYLFFVSEIFDICCDMNVSPEENVRMFAEMWNQLDNETQTKCRN LRKYAQSGYTHRWEYSGYLFFVSEIFDICCDMNVSPEENVRMFAEMWNQLDNETQTKCRN LRKYAQSGYTHRWEYSGYLFFVSEIFDICCDMNVSPEENVRMFAEMWNQLDNETQTKCRN LRKYAQSGYTHRWEYSGYLFFVSEIFDICCDMNVSPEENVRMFAEMWNQLDNETQTKCRN LRKYAQSGYTHRWEYSGYLFFVSEIFDICCDMNVSPEENVRMFAEMWNQLDNETQTKCRN LRKYAQSGYTHRWEYSGYLFFVSEIFDICCDMNVSPEENVRMFAEMWNQLDNETQTKCRN LRKYAQSGYTHRWEYSGYLFFVSEIFDICCDMNVSPEENVRMFAEMWNQLDNETQTKCRN LRKYAQSGYTHRWEYSGYLFFVSEIFDICCDMNVSPEENVRMFAEMWNQLDNETQTKCRN
EC2 EC3 EC7 EC19 EC4 EC10 EC8 EC11 EC6	EYKKSDEYHNHLEKVAADEAAAGKKKKGIKKVTGYNEFFKAVRKAVSEENPSFTM EYKKSDEYHNHLEKVAADEAAAGKKKKGIKKVTGYNEFFKAVRKAVSEENPSFTM EYKKSDEYHNHLEKVAADEAAAGKKKKGIKKVTGYNEFFKAVRKAVSEENPSFTM EYKKSDEYHNHLEKVAADEAAAGKKKKGIKKATGYNEFFKAVRKAVSEENPSFTM EYKKSDEYHNHLEKVAADEAAAGKKKKGIKKVTGYNEFFKAVRKAVSEENPSFTM EYKKSDEYHNHLEKVAADEAAAGKKKKGIKKVTGYNEFFKAVRKAVSEENPSFTM EYKKSDEYHNHLEKVAADEAAAGKKKKGIKKVTGYNEFFKAVRKAVSEENPSFTM EYKKSDEYHNHLEKVAADEAAAGKKKKGIKKVTGYNEFFKAVRKAVSEENPSFTM EYKKSDEYHNHLEKVAADEAAAGKKKKGIKKVTGYNEFFKAVRKAVSEENPSFTM	EC11 EC8 EC10 EC6 EC5 EC3 EC2 EC1 EC9	LRKYAQSGYTHRWEYSGYLFFVSEIFNICCDMNVSPEENVRMFAEMWNQLDNETQTKCRN LRKYAQSGYTHRWEYSGYLFFVSEIFDICCDMNVSPEENVRMFAEMWNQLDNETQTKCRN LRKYAQSGYTHRWEYSGYLFFVSEIFDICCDMNVSPEENVRMFAEMWNQLDNETQTKCRN LRKYAQSGYTHRWEYSGYLFFVSEIFDICCDMNVSPEENVRMFAEMWNQLDNETQTKCRN LRKYAQSGYTHRWEYSGYLFFVSEIFDICCDMNVSPEENVRMFAEMWNQLDNETQTKCRN LRKYAQSGYTHRWEYSGYLFFVSEIFDICCDMNVSPEENVRMFAEMWNQLDNETQTKCRN LRKYAQSGYTHRWEYSGYLFFVSEIFDICCDMNVSPEENVRMFAEMWNQLDNETQTKCRN LRKYAQSGYTHRWEYSGYLFFVSEIFDICCDMNVSPEENVRMFAEMWNQLDNETQTKCRN LRKYAQSGYTHRWEYSGYLFFVSEIFDICCDMNVSPEENVRMFAEMWNQLDNETQTKCRN LRKYAQSGYTHRWEYSGYLFFVSEIFDICCDMNVSPEENVRMFAEMWNQLDNETQTKCRN LRKYAQSGYTHRWEYSGYLFFVSEIFDICCDMNVSPEENVRMFAEMWNQLDNETQTKCRN
EC2 EC3 EC7 EC19 EC4 EC10 EC8 EC11 EC6 EH	EYKKSDEYHNHLEKVAADEAAAGKKKKGIKKVTGYNEFFKAVRKAVSEENPSFTM EYKKSDEYHNHLEKVAADEAAAGKKKKGIKKVTGYNEFFKAVRKAVSEENPSFTM EYKKSDEYHNHLEKVVADEAAAGKKKGIKKVTGYNEFFKAVRKAVSEENPSFTM EYKKSDEYHNHLEKVAADEAAAGKKKGIKKVTGYNEFFKAVRKAVSEENPSFTM EYKKSDEYHNHLEKVAADEAAAGKKKGIKKVTGYNEFFKAVRKAVSEENPSFTM EYKKSDEYHNHLEKVAADEAAAGKKKGIKKVTGYNEFFKAVRKAVSEENPSFTM EYKKSDEYHNHLEKVAADEAAAGKKKKGIKKVTGYNEFFKAVRKAVSEENPSFTM EYKKSDEYHNHLEKVAADEAAAGKKKKGIKKVTGYNEFFKAVRKAVSEENPSFTM EYKKSDEYHNHLEKVAADEAAAGKKKKGIKKVTGYNEFFKAVRKAVSEENPSFTM EYKKSDEYHNHLEKVAADEAAAGKKKKGIKKVTGYNEFFKAVRKAVSEENPSFTM EYKKSDEYHNHLEKVAADEAAAGKKKKGIKKVTGYNEFFKAVRKAVSEENPSFTM	EC11 EC8 EC10 EC6 EC5 EC3 EC2 EC1 EC9 EH	LRKYAQSGYTHRWEYSGYLFFVSEIFNICCDMNVSPEENVRMFAEMWNQLDNETQTKCRN LRKYAQSGYTHRWEYSGYLFFVSEIFDICCDMNVSPEENVRMFAEMWNQLDNETQTKCRN LRKYAQSGYTHRWEYSGYLFFVSEIFDICCDMNVSPEENVRMFAEMWNQLDNETQTKCRN LRKYAQSGYTHRWEYSGYLFFVSEIFDICCDMNVSPEENVRMFAEMWNQLDNETQTKCRN LRKYAQSGYTHRWEYSGYLFFVSEIFDICCDMNVSPEENVRMFAEMWNQLDNETQTKCRN LRKYAQSGYTHRWEYSGYLFFVSEIFDICCDMNVSPEENVRMFAEMWNQLDNETQTKCRN LRKYAQSGYTHRWEYSGYLFFVSEIFDICCDMNVSPEENVRMFAEMWNQLDNETQTKCRN LRKYAQSGYTHRWEYSGYLFFVSEIFDICCDMNVSPEENVRMFAEMWNQLDNETQTKCRN LRKYAQSGYTHRWEYSGYLFFVSEIFDICCDMNVSPEENVRMFAEMWNQLDNETQTKCRN LRKYAQSGYTHRWEYSGYLFFVSEIFDICCDMNVSPEENVRMFAEMWNQLDNETQTKCRN LRKYAQSGYTHRWEYSGYLFFVSEIFDICCDMNVSPEENVRMFAEMWNQLDNETQTKCRN LRKYAQSGYTHRWEYSGYLFFVSEIFDICCDMNVSPEENVRMFAEMWNQLDNETQTKCRN LKRYVAECPYKWEYSGYLFFVSEIFDICCDMNVSPEENVRMFAEMWNQLDNETQTKCRN
EC2 EC3 EC7 EC19 EC4 EC10 EC8 EC11 EC6 EH EI18	EYKKSDEYHNHLEKVAADEAAAGKKKKGIKKVTGYNEFFKAVRKAVSEENPSFTM EYKKSDEYHNHLEKVAADEAAAGKKKKGIKKVTGYNEFFKAVRKAVSEENPSFTM EYKKSDEYHNHLEKVAADEAAAGKKKGIKKVTGYNEFFKAVRKAVSEENPSFTM EYKKSDEYHNHLEKVAADEAAAGKKKGIKKATGYNEFFKAVRKAVSEENPSFTM EYKKSDEYHNHLEKVAADEAAAGKKKKGIKKVTGYNEFFKAVRKAVSEENPSFTM EYKKSDEYHNHLEKVAADEAAAGKKKKGIKKVTGYNEFFKAVRKAVSEENPSFTM EYKKSDEYHNHLEKVAADEAAAGKKKKGIKKVTGYNEFFKAVRKAVSEENPSFTM EYKKSDEYHNHLEKVAADEAAAGKKKKGIKKVTGYNEFFKAVRKAVSEENPSFTM EYKKSDEYHNHLEKVAADEAAAGKKKKGIKKVTGYNEFFKAVRKAVSEENPSFTM EYKKSDEYHNHLEKVAADEAAAGKKKKGIKKVTGYNEFFKAVRKAVSEENPSFTM EYKKSDEYHNHLEKVAADEAAAGKKKKGVKKVTGYNEFFKAVRKAVSEENPSFTM EYKKSDEYHNHLEKVAADEAAAGKKKKGVKKVTGYNEFFKAVRKAVSEENPSFTM	EC11 EC8 EC10 EC6 EC5 EC3 EC2 EC1 EC9 EH EI18	LRKYAQSGYTHRWEYSGYLFFVSEIFNICCDMNVSPEENVRMFAEMWNQLDNETQTKCRN LRKYAQSGYTHRWESGYLFFVSEIFDICCDMNVSPEENVRMFAEMWNQLDNETQTKCRN LRKYAQSGYTHRWEYSGYLFFVSEIFDICCDMNVSPEENVRMFAEMWNQLDNETQTKCRN LRKYAQSGYTHRWEYSGYLFFVSEIFDICCDMNVSPEENVRMFAEMWNQLDNETQTKCRN LRKYAQSGYTHRWEYSGYLFFVSEIFDICCDMNVSPEENVRMFAEMWNQLDNETQTKCRN LRKYAQSGYTHRWEYSGYLFFVSEIFDICCDMNVSPEENVRMFAEMWNQLDNETQTKCRN LRKYAQSGYTHRWEYSGYLFFVSEIFDICCDMNVSPEENVRMFAEMWNQLDNETQTKCRN LRKYAQSGYTHRWEYSGYLFFVSEIFDICCDMNVSPEENVRMFAEMWNQLDNETQTKCRN LRKYAQSGYTHRWEYSGYLFFVSEIFDICCDMNVSPEENVRMFAEMWNQLDNETQTKCRN LRKYAQSGYTHRWEYSGYLFFVSEIFDICCDMNVSPEENVRMFAEMWNQLDNETQTKCRN LRKYAQSGYTHRWESGYLFFVSEIFDICCDMNVSPEENVRMFAEMWNQLDNETQTKCRN LRKYAQSGYTHRWESGYLFFVSEIFDICCDMNVSPEENVRMFAEMWNQLDNETQTKCRN AKKYVKIRDIQRWECSGYLFFVNEIFDICGDINVSPEENVRMFAEMWNSLDDETQNKYR
EC2 EC3 EC7 EC19 EC4 EC10 EC8 EC11 EC6 EH EI18 EIg	EYKKSDEYHNHLEKVAADEAAAGKKKKGIKKVTGYNEFFKAVRKAVSEENPSFTM EYKKSDEYHNHLEKVAADEAAAGKKKKGIKKVTGYNEFFKAVRKAVSEENPSFTM EYKKSDEYHNHLEKVAADEAAAGKKKGIKKVTGYNEFFKAVRKAVSEENPSFTM EYKKSDEYHNHLEKVAADEAAAGKKKGIKKATGYNEFFKAVRKAVSEENPSFTM EYKKSDEYHNHLEKVAADEAAAGKKKKGIKKVTGYNEFFKAVRKAVSEENPSFTM EYKKSDEYHNHLEKVAADEAAAGKKKGIKKVTGYNEFFKAVRKAVSEENPSFTM EYKKSDEYHNHLEKVAADEAAAGKKKGIKKVTGYNEFFKAVRKAVSEENPSFTM EYKKSDEYHNHLEKVAADEAAAGKKKGIKKVTGYNEFFKAVRKAVSEENPSFTM EYKKSDEYHNHLEKVAADEAAAGKKKGIKKVTGYNEFFKAVRKAVSEENPSFTM EYKKSDEYHNHLEKVAADEAAAGKKKGIKKVTGYNEFFKAVRKAVSEENPSFTM EYKKSAEYHHLEKVAADEAAAGKKKKGIKKVTGYNEFFKAVRKAVSEENPSFTM EYKKSAEYHEYLEKVAADEAAAGKKKKGIKKVTGYNEFFKAVRKAVSEENPSFTM EYKKSAEYHEYLEKVAADEAAAGKKKKGIKKVTGYNEFFKAVRKAVSEENPSFTM	EC11 EC8 EC10 EC6 EC5 EC3 EC2 EC1 EC9 EH EI18 EIg	LRKYAQSGYTHRWEYSGYLFFVSEIFNICCDMNVSPEENVRMFAEMWNQLDNETQTKCRN LRKYAQSGYTHRWEYSGYLFFVSEIFDICCDMNVSPEENVRMFAEMWNQLDNETQTKCRN LRKYAQSGYTHRWEYSGYLFFVSEIFDICCDMNVSPEENVRMFAEMWNQLDNETQTKCRN LRKYAQSGYTHRWEYSGYLFFVSEIFDICCDMNVSPEENVRMFAEMWNQLDNETQTKCRN LRKYAQSGYTHRWEYSGYLFFVSEIFDICCDMNVSPEENVRMFAEMWNQLDNETQTKCRN LRKYAQSGYTHRWEYSGYLFFVSEIFDICCDMNVSPEENVRMFAEMWNQLDNETQTKCRN LRKYAQSGYTHRWEYSGYLFFVSEIFDICCDMNVSPEENVRMFAEMWNQLDNETQTKCRN LRKYAQSGYTHRWEYSGYLFFVSEIFDICCDMNVSPEENVRMFAEMWNQLDNETQTKCRN LRKYAQSGYTHRWEYSGYLFFVSEIFDICCDMNVSPEENVRMFAEMWNQLDNETQTKCRN LRKYAQSGYTHRWEYSGYLFFVSEIFDICCDMNVSPEENVRMFAEMWNQLDNETQTKCRN LRKYAQSGYTHRWEYSGYLFFVSEIFDICCDMNVSPEENVRMFAEMWNQLDNETQTKCRN LRKYVAECPYKWEYSGYLFFVSEIFDICCDMNVSPEENVRMFAEMWNQLDNETQTKCRN LRKYVARCDYRWEYSGYLFFVSEIFDICCDMNVSPEENVRMFAEMWNQLDDETQNKCRN LKKYVARDIQRWECSGYLFFVNEIFDICCDMNVSPEENVRMFIAMMSLDDDVQGRYRS
EC2 EC3 EC7 EC19 EC4 EC10 EC8 EC11 EC6 EH EI18	EYKKSDEYHNHLEKVAADEAAAGKKKKGIKKVTGYNEFFKAVRKAVSEENPSFTM EYKKSDEYHNHLEKVAADEAAAGKKKKGIKKVTGYNEFFKAVRKAVSEENPSFTM EYKKSDEYHNHLEKVAADEAAAGKKKGIKKVTGYNEFFKAVRKAVSEENPSFTM EYKKSDEYHNHLEKVAADEAAAGKKKGIKKATGYNEFFKAVRKAVSEENPSFTM EYKKSDEYHNHLEKVAADEAAAGKKKKGIKKVTGYNEFFKAVRKAVSEENPSFTM EYKKSDEYHNHLEKVAADEAAAGKKKKGIKKVTGYNEFFKAVRKAVSEENPSFTM EYKKSDEYHNHLEKVAADEAAAGKKKKGIKKVTGYNEFFKAVRKAVSEENPSFTM EYKKSDEYHNHLEKVAADEAAAGKKKKGIKKVTGYNEFFKAVRKAVSEENPSFTM EYKKSDEYHNHLEKVAADEAAAGKKKKGIKKVTGYNEFFKAVRKAVSEENPSFTM EYKKSDEYHNHLEKVAADEAAAGKKKKGIKKVTGYNEFFKAVRKAVSEENPSFTM EYKKSDEYHNHLEKVAADEAAAGKKKKGVKKVTGYNEFFKAVRKAVSEENPSFTM EYKKSDEYHNHLEKVAADEAAAGKKKKGVKKVTGYNEFFKAVRKAVSEENPSFTM	EC11 EC8 EC10 EC6 EC5 EC3 EC2 EC1 EC9 EH EI18	LRKYAQSGYTHRWEYSGYLFFVSEIFNICCDMNVSPEENVRMFAEMWNQLDNETQTKCRN LRKYAQSGYTHRWEYSGYLFFVSEIFDICCDMNVSPEENVRMFAEMMNQLDNETQTKCRN LRKYAQSGYTHRWEYSGYLFFVSEIFDICCDMNVSPEENVRMFAEMMNQLDNETQTKCRN LRKYAQSGYTHRWEYSGYLFFVSEIFDICCDMNVSPEENVRMFAEMMNQLDNETQTKCRN LRKYAQSGYTHRWEYSGYLFFVSEIFDICCDMNVSPEENVRMFAEMMNQLDNETQTKCRN LRKYAQSGYTHRWEYSGYLFFVSEIFDICCDMNVSPEENVRMFAEMMNQLDNETQTKCRN LRKYAQSGYTHRWEYSGYLFFVSEIFDICCDMNVSPEENVRMFAEMMNQLDNETQTKCRN LRKYAQSGYTHRWEYSGYLFFVSEIFDICCDMNVSPEENVRMFAEMMNQLDNETQTKCRN LRKYAQSGYTHRWEYSGYLFFVSEIFDICCDMNVSPEENVRMFAEMMNQLDNETQTKCRN LRKYAQSGYTHRWEYSGYLFFVSEIFDICCDMNVSPEENVRMFAEMMNQLDNETQTKCRN LRKYAQSGYTHRWEYSGYLFFVSEIFDICCDMNVSPEENVRMFAEMMNQLDNETQTKCRN LRKYAQSGYTHRWEYSGYLFFVSEIFDICCDMNVSPEENVRMFAEMMNQLDNETQTKCRN LRKYAQSGYTHRWEYSGYLFFVSEIFDICCDMNVSPEENVRMFAEMMNQLDNETQTKCRN LRKYAQSGYTHRWEYSGYLFFVSEIFDICCDMNVSPEENVRMFAEMMNQLDNETQTKCRN LRKYKACCPYKWEYSGYLFFVSEIFDICCDMNVSPEENVRMFAEMMNQLDNETQTKCRN LKRYKKIRDIQRWECSGYLFFVNEIFDICGDMVSPEENVRMFIKMWNSLDEDQGRYRS
EC2 EC3 EC7 EC19 EC4 EC10 EC8 EC11 EC6 EH EI18 EIg	EYKKSDEYHNHLEKVAADEAAAGKKKKGIKKVTGYNEFFKAVRKAVSEENPSFTM EYKKSDEYHNHLEKVAADEAAAGKKKKGIKKVTGYNEFFKAVRKAVSEENPSFTM EYKKSDEYHNHLEKVADEAAAGKKKKGIKKVTGYNEFFKAVRKAVSEENPSFTM EYKKSDEYHNHLEKVAADEAAAGKKKKGIKKVTGYNEFFKAVRKAVSEENPSFTM EYKKSDEYHNHLEKVAADEAAAGKKKKGIKKVTGYNEFFKAVRKAVSEENPSFTM EYKKSDEYHNHLEKVAADEAAAGKKKKGIKKVTGYNEFFKAVRKAVSEENPSFTM EYKKSDEYHNHLEKVAADEAAAGKKKKGIKKVTGYNEFFKAVRKAVSEENPSFTM EYKKSDEYHNHLEKVAADEAAAGKKKKGIKKVTGYNEFFKAVRKAVSEENPSFTM EYKKSDEYHNHLEKVAADEAAAGKKKKGIKKVTGYNEFFKAVRKAVSEENPSFTM EYKKSDEYHNHLEKVAADEAAAGKKKKGIKKVTGYNEFFKAVRKAVSEENPSFTM EYKKSDEYHNHLEKVAADEAAAGRKKKGAKKVTGYNEFFKAVRKAVSEENPSFTM EYKKSDEYQDYLEKVAADEAAAGRKKKGAKKVTGYNEFFKAVRKAVSEENPSFTM EYKKSDEYQDYLEKVAADEAAAGRKKKGAKKVTGYNEFFKAVRKAVSEENPSFTM EYKKSDEYQDYLEKVAADEAAAGRKKKGAKKVTGYNEFFKAVRKAVSEENPSFTM	EC11 EC8 EC10 EC6 EC5 EC3 EC2 EC1 EC9 EH EI18 EIg	LRKYAQSGYTHRWEYSGYLFFVSEIFNICCDMNVSPEENVRMFAEMWNQLDNETQTKCRN LRKYAQSGYTHRWEYSGYLFFVSEIFDICCDMNVSPEENVRMFAEMWNQLDNETQTKCRN LRKYAQSGYTHRWEYSGYLFFVSEIFDICCDMNVSPEENVRMFAEMWNQLDNETQTKCRN LRKYAQSGYTHRWEYSGYLFFVSEIFDICCDMNVSPEENVRMFAEMWNQLDNETQTKCRN LRKYAQSGYTHRWEYSGYLFFVSEIFDICCDMNVSPEENVRMFAEMWNQLDNETQTKCRN LRKYAQSGYTHRWEYSGYLFFVSEIFDICCDMNVSPEENVRMFAEMWNQLDNETQTKCRN LRKYAQSGYTHRWEYSGYLFFVSEIFDICCDMNVSPEENVRMFAEMWNQLDNETQTKCRN LRKYAQSGYTHRWEYSGYLFFVSEIFDICCDMNVSPEENVRMFAEMWNQLDNETQTKCRN LRKYAQSGYTHRWEYSGYLFFVSEIFDICCDMNVSPEENVRMFAEMWNQLDNETQTKCRN LRKYAQSGYTHRWEYSGYLFFVSEIFDICCDMNVSPEENVRMFAEMWNQLDNETQTKCRN LRKYAQSGYTHRWEYSGYLFFVSEIFDICCDMNVSPEENVRMFAEMWNQLDNETQTKCRN LRKYAQSGYTHRWEYSGYLFFVSEIFDICCDMNVSPEENVRMFAEMWNQLDNETQTKCRN LRKYKACGYTRWEYSGYLFFVNEIFDICGDMVSPEENVRMFAEMWNGLDNETQTKCRN LRKYKKIRDIQRWECSGYLFFVNELFDICGDINVSPEENVRMFIEMWNSLDEDVQGRYRS LRKYKKIRDIQRWECSGYLFFVNELFDICGDINVSPEENVRMFIEMWNSLDEDVQGRYRS LRKYKIRDIQRWECSGYLFFVNELFDICGDINVSPEENVRMFIEMWNSLDEDVQGRYRS
EC2 EC3 EC7 EC19 EC4 EC10 EC8 EC11 EC6 EH EI18 EIg	EYKKSDEYHNHLEKVAADEAAAGKKKKGIKKVTGYNEFFKAVRKAVSEENPSFTM EYKKSDEYHNHLEKVAADEAAAGKKKKGIKKVTGYNEFFKAVRKAVSEENPSFTM EYKKSDEYHNHLEKVADEAAAGKKKKGIKKVTGYNEFFKAVRKAVSEENPSFTM EYKKSDEYHNHLEKVAADEAAAGKKKKGIKKVTGYNEFFKAVRKAVSEENPSFTM EYKKSDEYHNHLEKVAADEAAAGKKKKGIKKVTGYNEFFKAVRKAVSEENPSFTM EYKKSDEYHNHLEKVAADEAAAGKKKKGIKKVTGYNEFFKAVRKAVSEENPSFTM EYKKSDEYHNHLEKVAADEAAAGKKKKGIKKVTGYNEFFKAVRKAVSEENPSFTM EYKKSDEYHNHLEKVAADEAAAGKKKKGIKKVTGYNEFFKAVRKAVSEENPSFTM EYKKSDEYHNHLEKVAADEAAAGKKKKGIKKVTGYNEFFKAVRKAVSEENPSFTM EYKKSDEYHNHLEKVAADEAAAGKKKKGIKKVTGYNEFFKAVRKAVSEENPSFTM EYKKSDEYHNHLEKVAADEAAAGRKKKGAKKVTGYNEFFKAVRKAVSEENPSFTM EYKKSDEYQDYLEKVAADEAAAGRKKKGAKKVTGYNEFFKAVRKAVSEENPSFTM EYKKSDEYQDYLEKVAADEAAAGRKKKGAKKVTGYNEFFKAVRKAVSEENPSFTM EYKKSDEYQDYLEKVAADEAAAGRKKKGAKKVTGYNEFFKAVRKAVSEENPSFTM	EC11 EC8 EC10 EC6 EC5 EC3 EC2 EC1 EC9 EH EI18 EIg	LRKYAQSGYTHRWEYSGYLFFVSEIFNICCDMNVSPEENVRMFAEMWNQLDNETQTKCRN LRKYAQSGYTHRWEYSGYLFFVSEIFDICCDMNVSPEENVRMFAEMWNQLDNETQTKCRN LRKYAQSGYTHRWEYSGYLFFVSEIFDICCDMNVSPEENVRMFAEMWNQLDNETQTKCRN LRKYAQSGYTHRWEYSGYLFFVSEIFDICCDMNVSPEENVRMFAEMWNQLDNETQTKCRN LRKYAQSGYTHRWEYSGYLFFVSEIFDICCDMNVSPEENVRMFAEMWNQLDNETQTKCRN LRKYAQSGYTHRWEYSGYLFFVSEIFDICCDMNVSPEENVRMFAEMWNQLDNETQTKCRN LRKYAQSGYTHRWEYSGYLFFVSEIFDICCDMNVSPEENVRMFAEMWNQLDNETQTKCRN LRKYAQSGYTHRWEYSGYLFFVSEIFDICCDMNVSPEENVRMFAEMWNQLDNETQTKCRN LRKYAQSGYTHRWEYSGYLFFVSEIFDICCDMNVSPEENVRMFAEMWNQLDNETQTKCRN LRKYAQSGYTHRWEYSGYLFFVSEIFDICCDMNVSPEENVRMFAEMWNQLDNETQTKCRN LRKYAQSGYTHRWESGYLFFVSEIFDICCDMNVSPEENVRMFAEMWNQLDNETQTKCRN LKRYVAGECPYKWEYSGYLFFVNEIFDICCDMNVSPEENVRMFAEMWNSLDNETQTKCRN LKRYVKAECPYKWEYSGYLFFVNEIFDICGDMTVSPEENVRMFAEMWNSLDDETQNKYRN AKKYVKIRDIQRWECSGYLFFVNELFDICGDINVSPEENVRMFIKMWNSLDEDVQGRYRS LRKYVKIRDIQRWECSGYLFFVNELFDICGDINVSPEENVRMFIKMWNSLDEDVQGRYRS LKKYVKIRDIQRWECSGYLFFVNELFDICGDINVSPEENVRMFIKMWNSLDEDVQGRYRS
EC2 EC3 EC7 EC19 EC4 EC4 EC6 EC11 EC6 EH EI18 EIg EI17	EYKKSDEYHNHLEKVAADEAAAGKKKKGIKKVTGYNEFFKAVRKAVSEENPSFTM EYKKSDEYHNHLEKVAADEAAAGKKKKGIKKVTGYNEFFKAVRKAVSEENPSFTM EYKKSDEYHNHLEKVAADEAAAGKKKGIKKVTGYNEFFKAVRKAVSEENPSFTM EYKKSDEYHNHLEKVAADEAAAGKKKGIKKATGYNEFFKAVRKAVSEENPSFTM EYKKSDEYHNHLEKVAADEAAAGKKKGIKKATGYNEFFKAVRKAVSEENPSFTM EYKKSDEYHNHLEKVAADEAAAGKKKGIKKVTGYNEFFKAVRKAVSEENPSFTM EYKKSDEYHNHLEKVAADEAAAGKKKGIKKVTGYNEFFKAVRKAVSEENPSFTM EYKKSDEYHNHLEKVAADEAAAGKKKKGIKKVTGYNEFFKAVRKAVSEENPSFTM EYKKSDEYHNHLEKVAADEAAAGKKKKGIKKVTGYNEFFKAVRKAVSEENPSFTM EYKKSDEYHNHLEKVAADEAAAGKKKKGIKKVTGYNEFFKAVRKAVSEENPSFTM EYKKSDEYHNHLEKVAADEAAAGKKKKGIKKVTGYNEFFKAVRKAVSEENPSFTM EYKKSDEYHNHLEKVAADEAAAGKKKKGIKKVTGYNEFFKAVRKAVSEENPSFTM EYKKSDEYDQILEKVAADEAAAGKKKGAKKVTGYNEFFKAVRKAVSEENPSFTM EYKKSDEYQDILEKVAADEAAAGRKKKGAKKVTGYNEFFKAVRKAVSEENPSFTM	EC11 EC8 EC10 EC5 EC3 EC2 EC1 EC9 EH EI18 EIg EI17	LRKYAQSGYTHRWEYSGYLFFVSEIFNICCDMNVSPEENVRMFAEMWNQLDNETQTKCRN LRKYAQSGYTHRWEYSGYLFFVSEIFDICCDMNVSPEENVRMFAEMWNQLDNETQTKCRN LRKYAQSGYTHRWEYSGYLFFVSEIFDICCDMNVSPEENVRMFAEMWNQLDNETQTKCRN LRKYAQSGYTHRWEYSGYLFFVSEIFDICCDMNVSPEENVRMFAEMWNQLDNETQTKCRN LRKYAQSGYTHRWEYSGYLFFVSEIFDICCDMNVSPEENVRMFAEMWNQLDNETQTKCRN LRKYAQSGYTHRWEYSGYLFFVSEIFDICCDMNVSPEENVRMFAEMWNQLDNETQTKCRN LRKYAQSGYTHRWEYSGYLFFVSEIFDICCDMNVSPEENVRMFAEMWNQLDNETQTKCRN LRKYAQSGYTHRWEYSGYLFFVSEIFDICCDMNVSPEENVRMFAEMWNQLDNETQTKCRN LRKYAQSGYTHRWEYSGYLFFVSEIFDICCDMNVSPEENVRMFAEMWNQLDNETQTKCRN LRKYAQSGYTHRWEYSGYLFFVSEIFDICCDMNVSPEENVRMFAEMWNQLDNETQTKCRN LRKYAQSGYTHRWEYSGYLFFVSEIFDICCDMNVSPEENVRMFAEMWNQLDNETQTKCRN LRKYVASGYTHRWEYSGYLFFVNEIFDICGDINVSPEENVRMFAEMWNQLDDETQTKCRN LRKYVKIRDIQRWECSGYLFFVNELFDICGDINVSPEENVRMFIKMMSLDDEDVQGRYRS LRKYVKIRDIQRWECSGYLFFVNELFDICGDINVSPEENVRMFIKMMNSLDEDVQGRYRS LRKYVKIRDIQRWECSGYLFFVNELFDICGDINVSPEENVRMFIKMMNSLDEDVQGRYRS ::*:: :** *******.*:*:** *:.****** *: :**:.**::**:
EC2 EC3 EC7 EC4 EC10 EC8 EC11 EC6 EH EI18 EIg EI17 EC1	EYKKSDEYHNHLEKVAADEAAAGKKKKGIKKVTGYNEFFKAVRKAVSEENPSFTM EYKKSDEYHNHLEKVAADEAAAGKKKKGIKKVTGYNEFFKAVRKAVSEENPSFTM EYKKSDEYHNHLEKVAADEAAAGKKKGIKKVTGYNEFFKAVRKAVSEENPSFTM EYKKSDEYHNHLEKVAADEAAAGKKKGIKKATGYNEFFKAVRKAVSEENPSFTM EYKKSDEYHNHLEKVAADEAAAGKKKKGIKKVTGYNEFFKAVRKAVSEENPSFTM EYKKSDEYHNHLEKVAADEAAAGKKKKGIKKVTGYNEFFKAVRKAVSEENPSFTM EYKKSDEYHNHLEKVAADEAAAGKKKKGIKKVTGYNEFFKAVRKAVSEENPSFTM EYKKSDEYHNHLEKVAADEAAAGKKKKGIKKVTGYNEFFKAVRKAVSEENPSFTM EYKKSDEYHNHLEKVAADEAAAGKKKKGIKKVTGYNEFFKAVRKAVSEENPSFTM EYKKSDEYHNHLEKVAADEAAAGKKKKGIKKVTGYNEFFKAVRKAVSEENPSFTM EYKKSDEYHNHLEKVAADEAAAGKKKKGIKKVTGYNEFFKAVRKAVSEENPSFTM EYKKSDEYDYLEKVAADEAAAGRKKKGAKKVTGYNEFFKAVRKAVSEENPSFTM EYKKSDEYQDYLEKVAADEAAAGRKKKGAKKVTGYNEFFKAVRKAVSEENPSFTM EYKKSDEYQDYLEKVAADEAAAGRKKKGAKKVTGYNEFFKAVRKAVSEENPSFTM EYKKSDEYQDYLEKVAADEAAAGRKKKGAKKVTGYNEFFKAVRKAVSEENPSFTM EYKKSDEYQDYLEKVAADEAAAGRKKKGAKKVTGYNEFFKAVRKAVSEENPSFTM	EC11 EC8 EC10 EC6 EC5 EC3 EC2 EC1 EC9 EH E118 E117 EC4 EC7	LRKYAQSGYTHRWEYSGYLFFVSEIFNICCDMNVSPEENVRMFAEMWNQLDNETQTKCRN LRKYAQSGYTHRWEYSGYLFFVSEIFDICCDMNVSPEENVRMFAEMWNQLDNETQTKCRN LRKYAQSGYTHRWEYSGYLFFVSEIFDICCDMNVSPEENVRMFAEMWNQLDNETQTKCRN LRKYAQSGYTHRWEYSGYLFFVSEIFDICCDMNVSPEENVRMFAEMWNQLDNETQTKCRN LRKYAQSGYTHRWEYSGYLFFVSEIFDICCDMNVSPEENVRMFAEMWNQLDNETQTKCRN LRKYAQSGYTHRWEYSGYLFFVSEIFDICCDMNVSPEENVRMFAEMWNQLDNETQTKCRN LRKYAQSGYTHRWEYSGYLFFVSEIFDICCDMNVSPEENVRMFAEMWNQLDNETQTKCRN LRKYAQSGYTHRWEYSGYLFFVSEIFDICCDMNVSPEENVRMFAEMWNQLDNETQTKCRN LRKYAQSGYTHRWEYSGYLFFVSEIFDICCDMNVSPEENVRMFAEMWNQLDNETQTKCRN LRKYAQSGYTHRWEYSGYLFFVSEIFDICCDMNVSPEENVRMFAEMWNQLDNETQTKCRN LRKYAQSGYTHRWESGYLFFVSEIFDICCDMNVSPEENVRMFAEMWNQLDNETQTKCRN LKRYVAGECPYKWEYSGYLFFVNEIFDICCDMNVSPEENVRMFAEMWNSLDNETQTKCRN LKRYVKAECPYKWEYSGYLFFVNEIFDICGDMTVSPEENVRMFAEMWNSLDDETQNKYRN AKKYVKIRDIQRWECSGYLFFVNELFDICGDINVSPEENVRMFIKMWNSLDEDVQGRYRS LRKYVKIRDIQRWECSGYLFFVNELFDICGDINVSPEENVRMFIKMWNSLDEDVQGRYRS LKKYVKIRDIQRWECSGYLFFVNELFDICGDINVSPEENVRMFIKMWNSLDEDVQGRYRS
EC2 EC3 EC7 EC4 EC4 EC6 EC8 EC11 EC6 EH EI18 EIg EI17 EC1 EC5	EYKKSDEYHNHLEKVAADEAAAGKKKKGIKKVTGYNEFFKAVRKAVSEENPSFTM EYKKSDEYHNHLEKVAADEAAAGKKKKGIKKVTGYNEFFKAVRKAVSEENPSFTM EYKKSDEYHNHLEKVAADEAAAGKKKKGIKKVTGYNEFFKAVRKAVSEENPSFTM EYKKSDEYHNHLEKVAADEAAAGKKKGIKKVTGYNEFFKAVRKAVSEENPSFTM EYKKSDEYHNHLEKVAADEAAAGKKKKGIKKVTGYNEFFKAVRKAVSEENPSFTM EYKKSDEYHNHLEKVAADEAAAGKKKKGIKKVTGYNEFFKAVRKAVSEENPSFTM EYKKSDEYHNHLEKVAADEAAAGKKKKGIKKVTGYNEFFKAVRKAVSEENPSFTM EYKKSDEYHNHLEKVAADEAAAGKKKKGIKKVTGYNEFFKAVRKAVSEENPSFTM EYKKSDEYHNHLEKVAADEAAAGKKKKGIKKVTGYNEFFKAVRKAVSEENPSFTM EYKKSDEYHNHLEKVAADEAAAGKKKKGIKKVTGYNEFFKAVRKAVSEENPSFTM EYKKSDEYHNHLEKVAADEAAAGKKKKGIKKVTGYNEFFKAVRKAVSEENPSFTM EYKKSDEYDULEKVAADEAAAGKKKKGKKKVTGYNEFFKAVRKAVSEENPSFTM EYKKSDEYDULEKVAADEAAAGRKKKGAKKVTGYNEFFKAVRKAVSEENPSFTM EYKKSDEYQDYLEKVAADEAAAGRKKKGAKKVTGYNEFFKAVRKAVSEENPSFTM EYKKSDEYQDYLEKVAADEAAAGRKKKGAKKVTGYNEFFKAVRKAVSEENPSFTM EYKKSDEYQDYLEKVAADEAAAGRKKKGAKKVTGYNEFFKAVRKAVSEENPSFTM EYKKSDEYQDYLEKVAADEAAAGRKKKGAKKTGYNEFFKAVRKAVSEENPSFTM EYKKSDEYQDYLEKVAADEAAAGRKKKGAKKVTGYNEFFKAVRKAVSEENPSFTM EYKKSDEYQDYLEKVAADEAAAGRKKKGAKKVTGYNEFFKAVRKAVSEENPSFTM EYKKSDEYQDYLEKVAADEAAAGRKKKGAKKVTGYNEFFKAVRKAVSEENPSFTM	EC11 EC8 EC10 EC5 EC3 EC2 EC1 EC9 EH E118 EIg E117 EC4	LRKYAQSGYTHRWEYSGYLFFVSEIFNICCDMNVSPEENVRMFAEMWNQLDNETQTKCRN LRKYAQSGYTHRWEYSGYLFFVSEIFDICCDMNVSPEENVRMFAEMWNQLDNETQTKCRN LRKYAQSGYTHRWEYSGYLFFVSEIFDICCDMNVSPEENVRMFAEMWNQLDNETQTKCRN LRKYAQSGYTHRWEYSGYLFFVSEIFDICCDMNVSPEENVRMFAEMWNQLDNETQTKCRN LRKYAQSGYTHRWEYSGYLFFVSEIFDICCDMNVSPEENVRMFAEMWNQLDNETQTKCRN LRKYAQSGYTHRWEYSGYLFFVSEIFDICCDMNVSPEENVRMFAEMWNQLDNETQTKCRN LRKYAQSGYTHRWEYSGYLFFVSEIFDICCDMNVSPEENVRMFAEMWNQLDNETQTKCRN LRKYAQSGYTHRWEYSGYLFFVSEIFDICCDMNVSPEENVRMFAEMWNQLDNETQTKCRN LRKYAQSGYTHRWEYSGYLFFVSEIFDICCDMNVSPEENVRMFAEMWNQLDNETQTKCRN LRKYAQSGYTHRWEYSGYLFFVSEIFDICCDMNVSPEENVRMFAEMWNQLDNETQTKCRN LRKYAQSGYTHRWEYSGYLFFVSEIFDICCDMNVSPEENVRMFAEMWNQLDNETQTKCRN LRKYVARCPYKWEYSGYLFFVNEIFDICGDINVSPEENVRMFAEMWNQLDNETQTKCRN LRKYVKIRDIQRWECSGYLFFVNEIFDICGDINVSPEENVRMFIKMNSLDEDVQGRYRS LRKYVKIRDIQRWECSGYLFFVNELFDICGDINVSPEENVRMFIKMNSLDEDVQGRYRS LRKYVKIRDIQRWECSGYLFFVNELFDICGDINVSPEENVRMFIKMNSLDEDVQGRYRS SI:::::::::::::::::::::::::::::::::::
EC2 EC3 EC19 EC4 EC10 EC8 EC11 EC6 EH EI18 EIg EI17 EC1 EC5 EC2	EYKKSDEYHNHLEKVAADEAAAGKKKKGIKKVTGYNEFFKAVRKAVSEENPSFTM EYKKSDEYHNHLEKVAADEAAAGKKKKGIKKVTGYNEFFKAVRKAVSEENPSFTM EYKKSDEYHNHLEKVAADEAAAGKKKGIKKVTGYNEFFKAVRKAVSEENPSFTM EYKKSDEYHNHLEKVAADEAAAGKKKGIKKVTGYNEFFKAVRKAVSEENPSFTM EYKKSDEYHNHLEKVAADEAAAGKKKGIKKVTGYNEFFKAVRKAVSEENPSFTM EYKKSDEYHNHLEKVAADEAAAGKKKGIKKVTGYNEFFKAVRKAVSEENPSFTM EYKKSDEYHNHLEKVAADEAAAGKKKGIKKVTGYNEFFKAVRKAVSEENPSFTM EYKKSDEYHNHLEKVAADEAAAGKKKGIKKVTGYNEFFKAVRKAVSEENPSFTM EYKKSDEYHNHLEKVAADEAAAGKKKGIKKVTGYNEFFKAVRKAVSEENPSFTM EYKKSDEYHNHLEKVAADEAAAGKKKGIKKVTGYNEFFKAVRKAVSEENPSFTM EYKKSDEYHNHLEKVAADEAAAGKKKGIKKVTGYNEFFKAVRKAVSEENPSFTM EYKKSDEYUDLEKVAADEAAAGKKKGIKKVTGYNEFFKAVRKAVSEENPSFTM EYKKSDEYUDLEKVAADEAAAGKKKGAKKVTGYNEFFKAVRKAVSEENPSFTM EYKKSDEYUDLEKVAADEAAAGKKKGAKKVTGYNEFFKAVRKAVSEENPSFTM EYKKSDEYUDLEKVAADEAAAGKKKGAKKVTGYNEFFKAVRKAVSEENPSFTM EYKKSDEYUDLEKVAADEAAAGKKKGAKKVTGYNEFFKAVRKAVSEENPSFTM EYKKSDEYUDLEKVAADEAAAGKKKGAKKVTGYNEFFKAVRKAVSEENPSFTM EYKKSDEYUDLEKVAADEAAAGKKKGAKKVTGYNEFFKAVRKAVSEENPSFTM EYKKSDEYUDLEKVAADEAAAGKKKGAKKVTGYNEFFKAVRKAVSEENPSFTM EYKKSDEYUDLEKVAADEAAAGKKKGAKKVTGYNEFFKAVRKAVSEENPSFTM EYKKSDEYUDLEKVAADEAAAGKKKGAKKVTGYNEFFKAVRKAVSEENPSFTM EYKKSDEYUDLEKVAADEAAAGKKKGAKKVTGYNEFFKAVRKAVSEENPSFTM EYKSDEYUDLEKVAADEAAAGKKKAEPKVTGYNEFFKAVRKAVSEENPSFTM EYKSDEYUDYLEKVAADEAAAGKKKAEPKVTGYNEFFKAVRKAVSEENPSFTM EYKSDEYUDYLEKVAADEAAAGKKKAEPKVTGYNEFFKAVRAVSEENPSFTM EYKSDEYUDYLEKVAADEAAAGKKKAEPKVTGYNEFFKAVRAVSEENPSFTM EYKSDEYUDYLEKVAADEAAAGKKKAEPKVTGYNEFFKAVRAVSEENPSFTM EYKSDEYUDYLEKVAADEAAGKKKEPKVTGYNEFFKAVRAVSEENPSFTM EYKSDEYUDYLEKVAADEAAGKKKEPK	EC11 EC8 EC10 EC5 EC2 EC1 EC9 EH E118 E19 E117 EC4 EC4 EC4 EC11 EC8	LRKYAQSGYTHRWEYSGYLFFVSEIFNICCDMNVSPEENVRMFAEMWNQLDNETQTKCRN LRKYAQSGYTHRWEYSGYLFFVSEIFDICCDMNVSPEENVRMFAEMWNQLDNETQTKCRN LRKYAQSGYTHRWEYSGYLFFVSEIFDICCDMNVSPEENVRMFAEMWNQLDNETQTKCRN LRKYAQSGYTHRWEYSGYLFFVSEIFDICCDMNVSPEENVRMFAEMWNQLDNETQTKCRN LRKYAQSGYTHRWEYSGYLFFVSEIFDICCDMNVSPEENVRMFAEMWNQLDNETQTKCRN LRKYAQSGYTHRWEYSGYLFFVSEIFDICCDMNVSPEENVRMFAEMWNQLDNETQTKCRN LRKYAQSGYTHRWEYSGYLFFVSEIFDICCDMNVSPEENVRMFAEMWNQLDNETQTKCRN LRKYAQSGYTHRWEYSGYLFFVSEIFDICCDMNVSPEENVRMFAEMWNQLDNETQTKCRN LRKYAQSGYTHRWEYSGYLFFVSEIFDICCDMNVSPEENVRMFAEMWNQLDNETQTKCRN LRKYAQSGYTHRWEYSGYLFFVSEIFDICCDMNVSPEENVRMFAEMWNQLDNETQTKCRN LRKYAQSGYTHRWEYSGYLFFVSEIFDICCDMNVSPEENVRMFAEMWNQLDNETQTKCRN LKRYVAGEGYLFFVNEIFDICCDMNVSPEENVRMFAEMWNQLDNETQTKCRN LKRYVKAECPYKWEYSGYLFFVNEIFDICGDMTVSPEENVRMFAEMWNSLDDEDQGRYRS LRKYVKIRDIQRWECSGYLFFVNEIFDICGDINVSPEENVRMFIKMWNSLDEDVQGRYRS LRKYVKIRDIQRWECSGYLFFVNEIFDICGDINVSPEENVRMFIKMWNSLDEDVQGRYRS SLRSYVKIRDIQRWECSGYLFFVNEIFDICGDINVSPEENVRMFIKMWNSLDEDVQGRYRS SLRSYVKIRDIQRWECSGYLFFVNEIFDICGDINVSPEENVRMFIKMWNSLDEDVQGRYRS SLRSYVKIRDIQRWECSGYLFFVNEIFDICGDINVSPEENVRMFIKMWNSLDEDVQGRYRS SLRSYVKIRDIQRWECSGYLFFVNEIFDICGDINVSPEENVRMFIKMWNSLDEDVQGRYRS SLRS-LWAERNRERIEMYGAHSRKRIIVKDPRQRDSNPQLRLRRPTL SALS-LWAERNRERIEMYGAHSRKRIIVKDPRPQRDSNPQLRLRRPTL SALS-LWAERNRERIEMYGAHSRKRIIVKDPRPQRDSNPQPSAP
EC2 EC3 EC19 EC4 EC10 EC4 EC11 EC6 EH E118 E1g E117 EC1 EC5 EC2 EC3	EYKKSDEYHNHLEKVAADEAAAGKKKKGIKKVTGYNEFFKAVRKAVSEENPSFTM EYKKSDEYHNHLEKVAADEAAAGKKKKGIKKVTGYNEFFKAVRKAVSEENPSFTM EYKKSDEYHNHLEKVAADEAAAGKKKGIKKVTGYNEFFKAVRKAVSEENPSFTM EYKKSDEYHNHLEKVAADEAAAGKKKGIKKATGYNEFFKAVRKAVSEENPSFTM EYKKSDEYHNHLEKVAADEAAAGKKKKGIKKVTGYNEFFKAVRKAVSEENPSFTM EYKKSDEYHNHLEKVAADEAAAGKKKGIKKVTGYNEFFKAVRKAVSEENPSFTM EYKKSDEYHNHLEKVAADEAAAGKKKGIKKVTGYNEFFKAVRKAVSEENPSFTM EYKKSDEYHNHLEKVAADEAAAGKKKGIKKVTGYNEFFKAVRKAVSEENPSFTM EYKKSDEYHNHLEKVAADEAAAGKKKGIKKVTGYNEFFKAVRKAVSEENPSFTM EYKKSDEYHNHLEKVAADEAAAGKKKGIKKVTGYNEFFKAVRKAVSEENPSFTM EYKKSDEYHNHLEKVAADEAAAGKKKGIKKVTGYNEFFKAVRKAVSEENPSFTM EYKKSDEYHNHLEKVAADEAAAGKKKGIKKVTGYNEFFKAVRKAVSEENPSFTM EYKKSDEYHNHLEKVAADEAAAGKKKGAKKVTGYNEFFKAVRKAVSEENPSFTM EYKKSDEYDYLEKVAADEAAAGRKKKGAKKVTGYNEFFKAVRKAVSEENPSFTM EYKKSDEYDYLEKVAADEAAAGRKKKGAKKVTGYNEFFKAVRKAVSEENPSFTM EYKKSDEYDYLEKVAADEAAAGRKKKGAKKVTGYNEFFKAVRKAVSEENPSFTM EYKKSDEYDYLEKVAADEAAAGRKKKGAKKVTGYNEFFKAVRKAVSEENPSFTM EYKKSDEYDYLEKVAADEAAAGRKKKGAKKVTGYNEFFKAVRKAVSEENPSFTM EYKKSDEYDYLEEVAADEAAAGRKKKGAKKVTGYNEFFKAVRKAVSEENPSFTM EYKKSDEYDDYLEEVAADEAAAGRKKKGAKKVTGYNEFFKAVRKAVSEENPSFTM EYKKSDEYDDYLEEVAADEAAAGRKKKGAKKVTGYNEFFKAVRKAVSEENPSFTM EYKKSDEYDDYLEEVAADEAAAGRKKKGAKKVTGYNEFFKAVRKAVSEENPSFTM EYKKSDEYDDYLEEVAADEAAAGRKKKGAKKVTGYNEFFKAVRKAVSEENPSFTM EYKSDEBEDEKAVYNKIAEEKNVKAGLVGG METTSAVAKRWKELSEDEKAVYNKIAEEKNVKAGLVGG METTSAVAKRWKELSEDEKAVYNKIAEEKNVKAGLVGG	EC11 EC8 EC10 EC6 EC5 EC3 EC2 EC2 EC9 EH EI18 EIG EI17 EC4 EC7 EC11	LRKYAQSGYTHRWEYSGYLFFVSEIFNICCDMNVSPEENVRMFAEMWNQLDNETQTKCRN LRKYAQSGYTHRWEYSGYLFFVSEIFDICCDMNVSPEENVRMFAEMWNQLDNETQTKCRN LRKYAQSGYTHRWEYSGYLFFVSEIFDICCDMNVSPEENVRMFAEMWNQLDNETQTKCRN LRKYAQSGYTHRWEYSGYLFFVSEIFDICCDMNVSPEENVRMFAEMWNQLDNETQTKCRN LRKYAQSGYTHRWEYSGYLFFVSEIFDICCDMNVSPEENVRMFAEMWNQLDNETQTKCRN LRKYAQSGYTHRWEYSGYLFFVSEIFDICCDMNVSPEENVRMFAEMWNQLDNETQTKCRN LRKYAQSGYTHRWEYSGYLFFVSEIFDICCDMNVSPEENVRMFAEMWNQLDNETQTKCRN LRKYAQSGYTHRWEYSGYLFFVSEIFDICCDMNVSPEENVRMFAEMWNQLDNETQTKCRN LRKYAQSGYTHRWEYSGYLFFVSEIFDICCDMNVSPEENVRMFAEMWNQLDNETQTKCRN LRKYAQSGYTHRWEYSGYLFFVSEIFDICCDMNVSPEENVRMFAEMWNQLDNETQTKCRN LRKYAQSGYTHRWEYSGYLFFVSEIFDICCDMNVSPEENVRMFAEMWNQLDNETQTKCRN LRKYAQSGYTHRWEYSGYLFFVNEIFDICGDMVSPEENVRMFAEMWNSLDDETQNKYRN AKKYVKIRDIQRWECSGYLFFVNELFDICGDINVSPEENVRMFIKMWNSLDEDVQGRYRS LRKYVKIRDIQRWECSGYLFFVNELFDICGDINVSPEENVRMFIKMWNSLDEDVQGRYRS SKISTIN IN STATSTINSTINSTINSTINSTINSTINSTINSTINSTINSTI
EC2 EC3 EC19 EC4 EC10 EC4 EC11 EC6 EH E118 E117 EC1 EC5 EC2 EC3 EC7	EYKKSDEYHNHLEKVAADEAAAGKKKKGIKKVTGYNEFFKAVRKAVSEENPSFTM EYKKSDEYHNHLEKVAADEAAAGKKKKGIKKVTGYNEFFKAVRKAVSEENPSFTM EYKKSDEYHNHLEKVAADEAAAGKKKGIKKVTGYNEFFKAVRKAVSEENPSFTM EYKKSDEYHNHLEKVAADEAAAGKKKGIKKVTGYNEFFKAVRKAVSEENPSFTM EYKKSDEYHNHLEKVAADEAAAGKKKKGIKKVTGYNEFFKAVRKAVSEENPSFTM EYKKSDEYHNHLEKVAADEAAAGKKKKGIKKVTGYNEFFKAVRKAVSEENPSFTM EYKKSDEYHNHLEKVAADEAAAGKKKGIKKVTGYNEFFKAVRKAVSEENPSFTM EYKKSDEYHNHLEKVAADEAAAGKKKKGIKKVTGYNEFFKAVRKAVSEENPSFTM EYKKSDEYHNHLEKVAADEAAAGKKKKGIKKVTGYNEFFKAVRKAVSEENPSFTM EYKKSDEYHNHLEKVAADEAAAGKKKKGIKKVTGYNEFFKAVRKAVSEENPSFTM EYKKSDEYHNHLEKVAADEAAAGKKKKGIKKVTGYNEFFKAVRKAVSEENPSFTM EYKKSDEYDYLEKVAADEAAAGRKKKGAKKVTGYNEFFKAVRKAVSEENPSFTM EYKKSDEYQDYLEKVAADEAAAGRKKKGAKKVTGYNEFFKAVRKAVSEENPSFTM EYKKSDEYQDYLEKVAADEAAAGRKKKGAKKVTGYNEFFKAVRKAVSEENPSFTM EYKKSDEYQDYLEKVAADEAAAGRKKKGAKKVTGYNEFFKAVRKAVSEENPSFTM EYKKSDEYQDYLEKVAADEAAAGRKKKGAKKVTGYNEFFKAVRKAVSEENPSFTM EYKKSDEYQDYLEKVAADEAAAGRKKKGAKKVTGYNEFFKAVRKAVSEENPSFTM EYKKSDEYQDYLEKVAADEAAAGRKKKGAKKVTGYNEFFKAVRKAVSEENPSFTM EYKKSDEYQDYLEKVAADEAAGRKKKGAKKVTGYNEFFKAVRKAVSEENPSFTM EYKKSDEYQDYLEKVAADEAAAGRKKKGAKKVTGYNEFFKAVRKAVSEENPSFTM EYKKSDEYQDYLEKVAADEAAAGRKKKGAKKVTGYNEFFKAVRKAVSEENPSFTM EYKKSDEYQDYLEKVAADEAAAGRKKKGAKKVTGYNEFFKAVRKAVSEENPSFTM EYKKSDEYDDYLEKVAADEAAAGRKKKGAKKVTGYNEFFKAVRKAVSEENPSFTM EYKKSDEYDDYLEKVAADEAAAGRKKKGAKKVTGYNEFFKAVRKAVSEENPSFTM EYKKSDEYDDYLEKVAADEAAAGRKKKGAKKVTGYNEFFKAVRAVSEENPSFTM EYKSDEYDDYLEKVAADEAAAGRKKKGAKKVTGYNEFFKAVRAVSEENPSFTM EYKSDEYDDYLEKVAADEAAGRKKKGAKVYGYNEFFKAVRAVSEENPSFTM EYKSDEYDYLEKVAADEAAGRKKKGAKVYGYNEFFKAVRAVSEENPSFTM EYKSDEYDYLEKVAADEAAGRKKKGAKVYGYNEFFKAVRAVSEENPSFTM EYKSDY EYKSDEYDYNG EYKSDEYDYNKILSEENVXAGLYGG METTSAVAKRWKELSEDEKAVYNKIAEEKNVKAGLVGG METTSAVAKRWKELSEDEKAVYNKIAEEKNVKAGLVGG	EC11 EC8 EC10 EC5 EC3 EC2 EC1 EC9 EH E117 EC4 EC7 EC11 EC8 EC10	LRKYAQSGYTHRWEYSGYLFFVSEIFNICCDMNVSPEENVRMFAEMWNQLDNETQTKCRN LRKYAQSGYTHRWEYSGYLFFVSEIFDICCDMNVSPEENVRMFAEMWNQLDNETQTKCRN LRKYAQSGYTHRWEYSGYLFFVSEIFDICCDMNVSPEENVRMFAEMWNQLDNETQTKCRN LRKYAQSGYTHRWEYSGYLFFVSEIFDICCDMNVSPEENVRMFAEMWNQLDNETQTKCRN LRKYAQSGYTHRWEYSGYLFFVSEIFDICCDMNVSPEENVRMFAEMWNQLDNETQTKCRN LRKYAQSGYTHRWEYSGYLFFVSEIFDICCDMNVSPEENVRMFAEMWNQLDNETQTKCRN LRKYAQSGYTHRWEYSGYLFFVSEIFDICCDMNVSPEENVRMFAEMWNQLDNETQTKCRN LRKYAQSGYTHRWEYSGYLFFVSEIFDICCDMNVSPEENVRMFAEMWNQLDNETQTKCRN LRKYAQSGYTHRWEYSGYLFFVSEIFDICCDMNVSPEENVRMFAEMWNQLDNETQTKCRN LRKYAQSGYTHRWEYSGYLFFVSEIFDICCDMNVSPEENVRMFAEMWNQLDNETQTKCRN LRKYAQSGYTHRWEYSGYLFFVNEIFDICGDMNVSPEENVRMFAEMWNQLDNETQTKCRN LRKYVARCPYKMEYSGYLFFVNEIFDICGDINVSPEENVRMFAEMWNQLDNETQTKCRN LRKYVKIRDIQRWECSGYLFFVNEIFDICGDINVSPEENVRMFIKMWNSLDEDVQGRYRS LRKYVKIRDIQRWECSGYLFFVNELFDICGDINVSPEENVRMFIKMWNSLDEDVQGRYRS LRKYVKIRDIQRWECSGYLFFVNELFDICGDINVSPEENVRMFIKMWNSLDEDVQGRYRS SALS-LWAERNRERIEMYGAHSRKRIIVKDPRPQRDSNPQLRLRRPTL SALS-LWAERNRERIEMYGAHSRKRIIVKDPRPQRDSNLQLLRRPTF SALS-LWAERNRERIEMYGAHSRKRIIVKDPRPQRDSNLQLRRPTF SALS-LWAERNRERIEMYGAHSRKRIVKDPRPQRDSNPQPSAP SALS-LWAERNRERIEMYGAHSRKRIVKDPRPQRDSNPQSAP
EC2 EC3 EC19 EC4 EC10 EC8 EC11 EC6 EH E118 E117 EC1 EC5 EC2 EC3 EC7 EC19	EYKKSDEYHNHLEKVAADEAAAGKKKKGIKKUTGYNEFFKAVRKAVSEENPSFTM EYKKSDEYHNHLEKVAADEAAAGKKKKGIKKUTGYNEFFKAVRKAVSEENPSFTM EYKKSDEYHNHLEKVAADEAAAGKKKGIKKUTGYNEFFKAVRKAVSEENPSFTM EYKKSDEYHNHLEKVAADEAAAGKKKGIKKUTGYNEFFKAVRKAVSEENPSFTM EYKKSDEYHNHLEKVAADEAAAGKKKGIKKUTGYNEFFKAVRKAVSEENPSFTM EYKKSDEYHNHLEKVAADEAAAGKKKGIKKUTGYNEFFKAVRKAVSEENPSFTM EYKKSDEYHNHLEKVAADEAAAGKKKGIKKUTGYNEFFKAVRKAVSEENPSFTM EYKKSDEYHNHLEKVAADEAAAGKKKGIKKUTGYNEFFKAVRKAVSEENPSFTM EYKKSDEYHNHLEKVAADEAAAGKKKGIKKUTGYNEFFKAVRKAVSEENPSFTM EYKKSDEYHNHLEKVAADEAAAGKKKGIKKUTGYNEFFKAVRKAVSEENPSFTM EYKKSDEYHNHLEKVAADEAAAGKKKGIKKUTGYNEFFKAVRKAVSEENPSFTM EYKKSDEYDULEKVAADEAAAGKKKGIKKUTGYNEFFKAVRKAVSEENPSFTM EYKKSDEYQDYLEKVAADEAAAGRKKKGKKVTGYNEFFKAVRKAVSEENPSFTM EYKKSDEYQDYLEKVAADEAAAGRKKKGKKVTGYNEFFKAVRKAVSEENPSFTM EYKKSDEYQDYLEKVAADEAAAGRKKKGKKVTGYNEFFKAVRKAVSEENPSFTM EYKKSDEYQDYLEKVAADEAAAGRKKKGKKVGGNEFFKAVRKAVSEENPSFTM EYKKSDEYQDYLEKVAADEAAAGRKKKGPKVTGYNEFFKAVRKAVSEENPSFTM EYKKSDEYQDYLEKVAADEAAAGRKKKGPKVTGYNEFFKAVRKAVSEENPSFTM EYKKSDEYQDYLEKVAADEAAAGRKKKGPKVTGYNEFFKAVRKAVSEENPSFTM EYKKSDEYQDYLEKVAADEAAAGRKKKGPKVTGYNEFFKAVRKAVSEENPSFTM EYKKSDEYQDYLEKVAADEAAAGRKKKGPKVTGYNEFFKAVRKAVSEENPSFTM EYKKSDEYQDYLEKVAADEAAAGRKKKGPKVTGYNEFFKAVRKAVSEENPSFTM EYKKSDEYQDYLEKVAADEAAAGRKKKGPKVTGYNEFFKAVRKAVSEENPSFTM EYKKSDEYQDYLEKVAADEAAAGRKKKAGKVTGYNEFFKAVRAGUNGG METTSAVAKRWKELSEDEKAVYNKIAEEKNVKAGLUGG METTSAVAKRWKELSEDEKAVYNKIAEEKNVKAGLUGG METTSAVAKRWKELSEDEKAVYNKIAEEKNVKAGLUGG	EC11 EC8 EC10 EC5 EC3 EC2 EC1 EC9 EH E118 E19 E117 EC4 EC7 EC11 EC8 EC10 EC6	LRKYAQSGYTHRWEYSGYLFFVSEIFNICCDMNVSPEENVRMFAEMWNQLDNETQTKCRN LRKYAQSGYTHRWEYSGYLFFVSEIFDICCDMNVSPEENVRMFAEMWNQLDNETQTKCRN LRKYAQSGYTHRWEYSGYLFFVSEIFDICCDMNVSPEENVRMFAEMWNQLDNETQTKCRN LRKYAQSGYTHRWEYSGYLFFVSEIFDICCDMNVSPEENVRMFAEMWNQLDNETQTKCRN LRKYAQSGYTHRWEYSGYLFFVSEIFDICCDMNVSPEENVRMFAEMWNQLDNETQTKCRN LRKYAQSGYTHRWEYSGYLFFVSEIFDICCDMNVSPEENVRMFAEMWNQLDNETQTKCRN LRKYAQSGYTHRWEYSGYLFFVSEIFDICCDMNVSPEENVRMFAEMWNQLDNETQTKCRN LRKYAQSGYTHRWEYSGYLFFVSEIFDICCDMNVSPEENVRMFAEMWNQLDNETQTKCRN LRKYAQSGYTHRWEYSGYLFFVSEIFDICCDMNVSPEENVRMFAEMWNQLDNETQTKCRN LRKYAQSGYTHRWEYSGYLFFVSEIFDICCDMNVSPEENVRMFAEMWNQLDNETQTKCRN LRKYVAQSGYTHRWEYSGYLFFVSEIFDICCDMNVSPEENVRMFAEMWNQLDNETQTKCRN LRKYVAQSGYTHRWEYSGYLFFVSEIFDICCDMNVSPEENVRMFAEMWNQLDNETQTKCRN LRKYVKAQSGYTHRWEYSGYLFFVSEIFDICCDMNVSPEENVRMFAEMWNQLDNETQTKCRN LRKYVKAQSGYTHRWEYSGYLFFVNELFDICGDINVSPEENVRMFIKMWNSLDEDVQGRYRS LRKYVKIRDIQRWECSGYLFFVNELFDICGDINVSPEENVRMFIKMWNSLDEDVQGRYRS LRKYVKIRDIQRWECSGYLFFVNELFDICGDINVSPEENVRMFIKMWNSLDEDVQGRYRS LRKYVKIRDIQRWECSGYLFFVNELFDICGDINVSPEENVRMFIKMWNSLDEDVQGRYRS LRKYVKIRDIQRWECSGYLFFVNELFDICGDINVSPEENVRMFIKMWNSLDEDVQGRYRS LRKYVKIRDIQRWECSGYLFFVNELFDICGDINVSPEENVRMFIKMWNSLDEDVQGRYRS LRKYVKIRDIQRWECSGYLFFVNELFDICGDINVSPEENVRMFIKMWNSLDEDVQGRYRS LRKYVKIRDIQRWECSGYLFFVNELFDICGDINVSPEENVRMFIKMWNSLDEDVQGRYRS LRKYVKIRDIQRWECSGYLFFVNELFDICGDINVSPEENVRMFIKMWNSLDEDVQGRYRS LRKYVKIRDIQRWECSGYLFFVNELFDICGDINVSPEENVRMFIKMWNSLDEDVQGRYRS LRKYVKIRDIQRWECSGYLFFVNELFDICGDINVSPEENVRMFIKMWNSLDEDVQGRYRS SALS-LWAERNRERIEMYGAHSRKRIIVKDPRPQRDSNPQPSAP
EC2 EC3 EC19 EC4 EC10 EC8 EC11 EC6 EH EI18 EIG EI17 EC1 EC5 EC2 EC2 EC3 EC7 EC19 EC4	EYKKSDEYHNHLEKVAADEAAAGKKKKGIKKVTGYNEFFKAVRKAVSEENPSFTM EYKKSDEYHNHLEKVVADEAAAGKKKKGIKKVTGYNEFFKAVRKAVSEENPSFTM EYKKSDEYHNHLEKVVADEAAAGKKKGIKKVTGYNEFFKAVRKAVSEENPSFTM EYKKSDEYHNHLEKVAADEAAAGKKKGIKKATGYNEFFKAVRKAVSEENPSFTM EYKKSDEYHNHLEKVAADEAAAGKKKGIKKATGYNEFFKAVRKAVSEENPSFTM EYKKSDEYHNHLEKVAADEAAAGKKKGIKKTGYNEFFKAVRKAVSEENPSFTM EYKKSDEYHNHLEKVAADEAAAGKKKGIKKTGYNEFFKAVRKAVSEENPSFTM EYKKSDEYHNHLEKVAADEAAAGKKKGIKKVTGYNEFFKAVRKAVSEENPSFTM EYKKSDEYHNHLEKVAADEAAAGKKKGIKKVTGYNEFFKAVRKAVSEENPSFTM EYKKSDEYHNHLEKVAADEAAAGKKKGIKKVTGYNEFFKAVRKAVSEENPSFTM EYKKSDEYHNHLEKVAADEAAAGKKKGIKKVTGYNEFFKAVRKAVSEENPSFTM EYKKSDEYDDYLEKVAADEAAAGKKKGAKKVTGYNEFFKAVRKAVSEENPSFTM EYKKSDEYDDYLEKVAADEAAAGKKKGAKKVTGYNEFFKAVRKAVSEENPSFTM EYKKSDEYDDYLEKVAADEAAAGKKKGAKKVTGYNEFFKAVRKAVSEENPSFTM EYKKSDEYDDYLEKVAADEAAAGKKKGAKKVTGYNEFFKAVRKAVSEENPSFTM EYKKSDEYDDYLEKVAADEAAAGKKKGAKKVTGYNEFFKAVRKAVSEENPSFTM EYKKSDEYDDYLEKVAADEAAAGKKKGAKKVTGYNEFFKAVRKAVSEENPSFTM EYKKSDEYDDYLEKVAADEAAAGKKKGAKKVTGYNEFFKAVRKAVSEENPSFTM EYKKSDEYDDYLEKVAADEAAAGKKKGAKKVTGYNEFFKAVRKAVSEENPSFTM EYKKSDEYDDYLEKVAADEAAAGKKKGAKKVGGNEFFKAVRKAVSEENPSFTM EYKKSDEYDDYLEKVAADEAAAGKKKGAKKVGG METTSAVAKRWKELSEDEKAVYNKIAEEKNVKAGLVGG METTSAVAKRWKELSEDEKAVYNKIAEEKNVKAGLVGG METTSAVAKRWKELSEDEKAVYNKIAEEKNVKAGLVGG METTSAVAKRWKELSEDEKAVYNKIAEEKNVKAGLVGG METTSAVAKRWKELSEDEKAVYNKIAEEKNVKAGLVGG METTSAVAKRWKELSEDEKAVYNKIAEEKNVKAGLVGG METTSAVAKRWKELSEDEKAVYNKIAEEKNVKAGLVGG	EC11 EC8 EC10 EC5 EC3 EC1 EC9 E118 E19 E117 EC4 EC7 EC11 EC8 EC10 EC6 EC5	LRKYAQSGYTHRWEYSGYLFFVSEIFNICCDMNVSPEENVRMFAEMWNQLDNETQTKCRN LRKYAQSGYTHRWEYSGYLFFVSEIFDICCDMNVSPEENVRMFAEMWNQLDNETQTKCRN LRKYAQSGYTHRWEYSGYLFFVSEIFDICCDMNVSPEENVRMFAEMWNQLDNETQTKCRN LRKYAQSGYTHRWEYSGYLFFVSEIFDICCDMNVSPEENVRMFAEMWNQLDNETQTKCRN LRKYAQSGYTHRWEYSGYLFFVSEIFDICCDMNVSPEENVRMFAEMWNQLDNETQTKCRN LRKYAQSGYTHRWEYSGYLFFVSEIFDICCDMNVSPEENVRMFAEMWNQLDNETQTKCRN LRKYAQSGYTHRWEYSGYLFFVSEIFDICCDMNVSPEENVRMFAEMWNQLDNETQTKCRN LRKYAQSGYTHRWEYSGYLFFVSEIFDICCDMNVSPEENVRMFAEMWNQLDNETQTKCRN LRKYAQSGYTHRWEYSGYLFFVSEIFDICCDMNVSPEENVRMFAEMWNQLDNETQTKCRN LRKYAQSGYTHRWEYSGYLFFVSEIFDICCDMNVSPEENVRMFAEMWNQLDNETQTKCRN LRKYAQSGYTHRWEYSGYLFFVSEIFDICCDMNVSPEENVRMFAEMWNQLDNETQTKCRN LKRYVAGECPYKWEYSGYLFFVNEIFDICGDMTVSPEENVRMFAEMWNSLDDEDVQGRYRS LRKYVKIRDIQRWECSGYLFFVNEIFDICGDINVSPEENVRMFIKMNSLDEDVQGRYRS LRKYVKIRDIQRWECSGYLFFVNEIFDICGDINVSPEENVRMFIKMNSLDEDVQGRYRS LRKYVKIRDIQRWECSGYLFFVNEIFDICGDINVSPEENVRMFIKMNSLDEDVQGRYRS SLS-LWAERNRERIEMYGAHSRKRIIVKDPRQRDSNPQLRLRRPTL SALS-LWAERNRERIEMYGAHSRKRIIVKDPRQRDSNPQSAP SALS-LWAERNRERIEMYGAHSRKRIIVKDPRQRDSNPQSAP SALS-LWAERNRERIEMYGAHSRKRIIVKDPRQRDSNPQSAP SALS-LWAERNRERIEMYGAHSRKRIIVKDPRQRDSNPQSAP SALS-LWAERNRERIEMYGAHSRKRIIVKDPRQRDSNPQSAP SALS-LWAERNRERIEMYGAHSRKRIIVKDPRQRDSNPQSAP SALS-LWAERNRERIEMYGAHSRKRIIVKDPRQRDSNPQSAP
EC2 EC3 EC19 EC4 EC10 EC4 EC11 EC6 EH E118 E117 EC1 EC1 EC2 EC2 EC3 EC7 EC19 EC10	EYKKSDEYHNHLEKVAADEAAAGKKKKGIKKVTGYNEFFKAVRKAVSEENPSFTM EYKKSDEYHNHLEKVAADEAAAGKKKKGIKKVTGYNEFFKAVRKAVSEENPSFTM EYKKSDEYHNHLEKVAADEAAAGKKKGIKKVTGYNEFFKAVRKAVSEENPSFTM EYKKSDEYHNHLEKVAADEAAAGKKKGIKKVTGYNEFFKAVRKAVSEENPSFTM EYKKSDEYHNHLEKVAADEAAAGKKKKGIKKVTGYNEFFKAVRKAVSEENPSFTM EYKKSDEYHNHLEKVAADEAAAGKKKGIKKVTGYNEFFKAVRKAVSEENPSFTM EYKKSDEYHNHLEKVAADEAAAGKKKGIKKVTGYNEFFKAVRKAVSEENPSFTM EYKKSDEYHNHLEKVAADEAAAGKKKGIKKVTGYNEFFKAVRKAVSEENPSFTM EYKKSDEYHNHLEKVAADEAAAGKKKGIKKVTGYNEFFKAVRKAVSEENPSFTM EYKKSDEYHNHLEKVAADEAAAGKKKGIKKVTGYNEFFKAVRKAVSEENPSFTM EYKKSDEYHNHLEKVAADEAAAGKKKGIKKVTGYNEFFKAVRKAVSEENPSFTM EYKKSDEYHNHLEKVAADEAAAGKKKGIKKVTGYNEFFKAVRKAVSEENPSFTM EYKKSDEYHNHLEKVAADEAAAGKKKGIKKVTGYNEFFKAVRKAVSEENPSFTM EYKKSDEYDYLEKVAADEAAAGKKKGAKKVTGYNEFFKAVRKAVSEENPSFTM EYKKSDEYDYLEKVAADEAAAGRKKKGAKKVTGYNEFFKAVRKAVSEENPSFTM EYKKSDEYDYLEKVAADEAAAGRKKKGAKKVTGYNEFFKAVRKAVSEENPSFTM EYKKSDEYDYLEKVAADEAAAGRKKKGAKKVTGYNEFFKAVRKAVSEENPSFTM EYKKSDEYDYLEKVAADEAAAGRKKKGAKKVTGYNEFFKAVRKAVSEENPSFTM EYKKSDEYDYLEKVAADEAAAGRKKKGAKVTGYNEFFKAVRKAVSEENPSFTM EYKKSDEYDYLEKVAADEAAAGRKKKGAKVTGYNEFFKAVRKAVSEENPSFTM EYKKSDEYDYLEKVAADEAAAGRKKKGAKVTGYNEFFKAVRKAVSEENPSFTM EYKKSDEYDDYLEKVAADEAAAGRKKKGAKVTGYNEFFKAVRKAVSEENPSFTM EYKKSDEYDDYLEKVAADEAAAGRKKKGAKVTGYNEFFKAVRKAVSEENPSFTM EYKKSDEYDDYLEKVAADEAAAGRKKKGAKVTGYNEFFKAVRAY METTSAVAKRWKELSEDEKAVYNKIAEEKNVKAGLVGG METTSAVAKRWKELSEDEKAVYNKIAEEKNVKAGLVGG METTSAVAKRWKELSEDEKAVYNKIAEEKNVKAGLVGG METTSAVAKRWKELSEDEKAVYNKIAEEKNVKAGLVGG METTSAVAKRWKELSEDEKAVYNKIAEEKNVKAGLVGG METTSAVAKRWKELSEDEKAVYNKIAEEKNVKAGLVGG METTSAVAKRWKELSEDEKAVYNKIAEEKNVKAGLVGG	EC11 EC8 EC10 EC5 EC3 EC2 EC1 EC9 EH E118 E118 E118 E117 EC4 EC7 EC11 EC8 EC10 EC6 EC5 EC3	LRKYAQSGYTHRWEYSGYLFFVSEIFNICCDMNVSPEENVRMFAEMWNQLDNETQTKCRN LRKYAQSGYTHRWEYSGYLFFVSEIFDICCDMNVSPEENVRMFAEMWNQLDNETQTKCRN LRKYAQSGYTHRWEYSGYLFFVSEIFDICCDMNVSPEENVRMFAEMWNQLDNETQTKCRN LRKYAQSGYTHRWEYSGYLFFVSEIFDICCDMNVSPEENVRMFAEMWNQLDNETQTKCRN LRKYAQSGYTHRWEYSGYLFFVSEIFDICCDMNVSPEENVRMFAEMWNQLDNETQTKCRN LRKYAQSGYTHRWEYSGYLFFVSEIFDICCDMNVSPEENVRMFAEMWNQLDNETQTKCRN LRKYAQSGYTHRWEYSGYLFFVSEIFDICCDMNVSPEENVRMFAEMWNQLDNETQTKCRN LRKYAQSGYTHRWEYSGYLFFVSEIFDICCDMNVSPEENVRMFAEMWNQLDNETQTKCRN LRKYAQSGYTHRWEYSGYLFFVSEIFDICCDMNVSPEENVRMFAEMWNQLDNETQTKCRN LRKYAQSGYTHRWEYSGYLFFVSEIFDICCDMNVSPEENVRMFAEMWNQLDNETQTKCRN LRKYAQSGYTHRWEYSGYLFFVNEIFDICGDINVSPEENVRMFAEMWNQLDNETQTKCRN LRKYVKIRDIQRWECSGYLFFVNEIFDICGDINVSPEENVRMFIKMWNSLDDETQKCRN SAKYVKIRDIQRWECSGYLFFVNEIFDICGDINVSPEENVRMFIKMWNSLDDEVQGRYRS LRKYVKIRDIQRWECSGYLFFVNEIFDICGDINVSPEENVRMFIKMWNSLDDEVQGRYRS LRKYVKIRDIQRWECSGYLFFVNEIFDICGDINVSPEENVRMFIKMWNSLDEDVQGRYRS SALS-LWAERNRERIEMYGAHSRKRIIVKDPPQRDSNPQRLRRPTL SALS-LWAERNRERIEMYGAHSRKRIIVKDPPQRDSNPQRLRRPTL SALS-LWAERNRERIEMYGAHSRKRIIVKDPRPQRDSNPQPSAP SALS-LWAERNRERIEMYGAHSRKRIIVKDPRPQRDSNPQSAP SALS-LWAERNRERIEMYGAHSRKRIIVKDPRPQRDSNPQSAP SALS-LWAERNRERIEMYGAHSRKRIIVKDPRPQRDSNPQSAP SALS-LWAERNRERIEMYGAHSRKRIIVKDPRPQRDSNPQSAP SALS-LWAERNRERIEMYGAHSRKRIIVKDPRPQRDSNPQSAP SALS-LWAERNRERIEMYGAHSRKRIIVKDPRPQRDSNPQSAP SALS-LWAERNRERIEMYGAHSRKRIIVKDPRPQRDSNPQSAP SALS-LWAERNRERIEMYGAHSRKRIIVKDPRPQRDSNPQSAP SALS-LWAERNRERIEMYGAHSRKRIIVKDPRPQRDSNPQSAP SALS-LWAERNRERIEMYGAHSRKRIIVKDPRPQRDSNPQSAP SALS-LWAERNRERIEMYGAHSRKRIIVKDPRPQRDSNPQSAP
EC2 EC3 EC19 EC4 EC10 EC4 EC11 EC6 EH E117 EC1 EC5 EC2 EC2 EC2 EC3 EC7 EC19 EC4 EC10 EC4 EC10 EC4 EC5 EC2 EC3 EC7 EC19 EC4 EC19 EC4 EC10 EC4 EC11 EC6 EC11 EC6 EC10 EC4 EC10 EC4 EC10 EC4 EC10 EC4 EC10 EC4 EC10 EC4 EC10 EC4 EC10 EC4 EC10 EC4 EC10 EC4 EC10 EC4 EC10 EC4 EC10 EC4 EC10 EC4 EC10 EC4 EC10 EC4 EC10 EC4 EC10 EC4 EC10 EC5 EC2 EC2 EC2 EC2 EC2 EC2 EC2 EC2 EC2 EC2	EYKKSDEYHNHLEKVAADEAAAGKKKKGIKKVTGYNEFFKAVRKAVSEENPSFTM EYKKSDEYHNHLEKVAADEAAAGKKKKGIKKVTGYNEFFKAVRKAVSEENPSFTM EYKKSDEYHNHLEKVAADEAAAGKKKKGIKKVTGYNEFFKAVRKAVSEENPSFTM EYKKSDEYHNHLEKVAADEAAAGKKKGIKKVTGYNEFFKAVRKAVSEENPSFTM EYKKSDEYHNHLEKVAADEAAAGKKKKGIKKVTGYNEFFKAVRKAVSEENPSFTM EYKKSDEYHNHLEKVAADEAAAGKKKGIKKVTGYNEFFKAVRKAVSEENPSFTM EYKKSDEYHNHLEKVAADEAAAGKKKGIKKVTGYNEFFKAVRKAVSEENPSFTM EYKKSDEYHNHLEKVAADEAAAGKKKGIKKVTGYNEFFKAVRKAVSEENPSFTM EYKKSDEYHNHLEKVAADEAAAGKKKGIKKVTGYNEFFKAVRKAVSEENPSFTM EYKKSDEYHNHLEKVAADEAAAGKKKGIKKVTGYNEFFKAVRKAVSEENPSFTM EYKKSDEYDHNLEKVAADEAAAGRKKKGIKKVTGYNEFFKAVRKAVSEENPSFTM EYKKSDEYQDYLEKVAADEAAAGRKKKGIKKVTGYNEFFKAVRKAVSEENPSFTM EYKKSDEYQDYLEKVAADEAAAGRKKKGAKKVTGYNEFFKAVRKAVSEENPSFTM EYKKSDEYQDYLEKVAADEAAAGRKKKGAKKVTGYNEFFKAVRKAVSEENPSFTM EYKKSDEYQDYLEKVAADEAAAGRKKKGAKKVTGYNEFFKAVRKAVSEENPSFTM EYKKSDEYQDYLEKVAADEAAAGRKKKGAKKVTGYNEFFKAVRKAVSEENPSFTM EYKKSDEYQDYLEKVAADEAAAGRKKKGAKKVTGYNEFFKAVRKAVSEENPSFTM EYKKSDEYQDYLEKVAADEAAAGRKKKGAKKVTGYNEFFKAVRKAVSEENPSFTM EYKKSDEYQDYLEKVAADEAAAGRKKKGAKKVTGYNEFFKAVRKAVSEENPSFTM EYKKSDEYQDYLEKVAADEAAAGRKKKGAKKVTGYNEFFKAVRKAVSEENPSFTM EYKKSDEYQDYLEKVAADEAAAGRKKKGAKKVTGYNEFFKAVRKAVSEENPSFTM EYKKSDEYQDYLEKVAADEAAAGRKKKGAKKVTGYNEFFKAVRKAVSEENPSFTM EYKKSDEYQDYLEKVAADEAAAGRKKKGAKKVTGYNEFFKAVRKAVSEENPSFTM EYKKSDEYQDYLEKVAADEAAAGRKKKGAKKVTGYNEFFKAVRKAVSEENPSFTM EYKKSDEYQDYLEKVAADEAAAGRKKKGAKKVTGYNEFFKAVRAVSEENPSFTM EYKSAVKRWKELSEDEKAVYNKIAEEKNVKAGLVGG METTSAVAKRWKELSEDEKAVYNKIAEEKNVKAGLVGG METTSAVAKRWKELSEDEKAVYNKIAEEKNVKAGLVGG METTSAVAKRWKELSEDEKAVYNKIAEEKNVKAGLVGG METTSAVAKRWKELSEDEKAVYNKIAEEKNVKAGLVGG METTSAVAKRWKELSEDEKAVYNKIAEEKNVKAGLVGG METTSAVAKRWKELSEDEKAVYNKIAEEKNVKAGLVGG METTSAVAKRWKELSEDEKAVYNKIAEEKNVKAGLVGG METTSAVAKRWKELSEDEKAVYNKIAEEKNVKAGLVGG	EC11 EC8 EC10 EC5 EC3 EC2 EC1 EC9 EH E118 E19 E117 EC4 EC7 EC11 EC4 EC7 EC10 EC6 EC5 EC3 EC2	LRKYAQSGYTHRWEYSGYLFFVSEIFNICCDMNVSPEENVRMFAEMWNQLDNETQTKCRN LRKYAQSGYTHRWEYSGYLFFVSEIFDICCDMNVSPEENVRMFAEMWNQLDNETQTKCRN LRKYAQSGYTHRWEYSGYLFFVSEIFDICCDMNVSPEENVRMFAEMWNQLDNETQTKCRN LRKYAQSGYTHRWEYSGYLFFVSEIFDICCDMNVSPEENVRMFAEMWNQLDNETQTKCRN LRKYAQSGYTHRWEYSGYLFFVSEIFDICCDMNVSPEENVRMFAEMWNQLDNETQTKCRN LRKYAQSGYTHRWEYSGYLFFVSEIFDICCDMNVSPEENVRMFAEMWNQLDNETQTKCRN LRKYAQSGYTHRWEYSGYLFFVSEIFDICCDMNVSPEENVRMFAEMWNQLDNETQTKCRN LRKYAQSGYTHRWEYSGYLFFVSEIFDICCDMNVSPEENVRMFAEMWNQLDNETQTKCRN LRKYAQSGYTHRWEYSGYLFFVSEIFDICCDMNVSPEENVRMFAEMWNQLDNETQTKCRN LRKYAQSGYTHRWEYSGYLFFVSEIFDICCDMNVSPEENVRMFAEMWNQLDNETQTKCRN LRKYAQSGYTHRWEYSGYLFFVSEIFDICCDMNVSPEENVRMFAEMWNQLDNETQTKCRN LRKYVAGSGYTHRWEYSGYLFFVSEIFDICCDMNVSPEENVRMFAEMWNQLDNETQTKCRN LRKYVAGSGYTHRWEYSGYLFFVSEIFDICCDMNVSPEENVRMFAEMWNQLDNETQTKCRN SAKYVKIRDIQRWECSGYLFFVNEIFDICGDINVSPEENVRMFIKMWNSLDEDVQGRYRS LRKYVKIRDIQRWECSGYLFFVNEIFDICGDINVSPEENVRMFIKMWNSLDEDVQGRYRS SLRSYVKIRDIQRWECSGYLFFVNEIFDICGDINVSPEENVRMFIKMWNSLDEDVQGRYRS SLRSYVKIRDIQRWECSGYLFFVNEIFDICGDINVSPEENVRMFIKMNSLDEDVQGRYRS SLRSYVKIRDIQRWECSGYLFFVNEIFDICGDINVSPEENVRMFIKMWNSLDEDVQGRYRS SLS-LWAERNRERIEMYGAHSRKRIIVKDPPQRDSNPQPLRRPTL SALS-LWAERNRERIEMYGAHSRKRIIVKDPPQRDSNPQPSAP SALS-LWAERNRERIEMYGAHSRKRIIVKDPPQRDSNPQPSAP SALS-LWAERNRERIEMYGAHSRKRIIVKDPPQRDSNPQPSAP SALS-LWAERNRERIEMYGAHSRKRIIVKDPPQRDSNPQPSAP SALS-LWAERNRERIEMYGAHSRKRIIVKDPPQRDSNPQPSAP SALS-LWAERNRERIEMYGAHSRKRIIVKDPPQRDSNPQPSAP SALS-LWAERNRERIEMYGAHSRKRIIVKDPPQRDSNPQPSAP SALS-LWAERNRERIEMYGAHSRKRIIVKDPPQRDSNPQPSAP SALS-LWAERNRERIEMYGAHSRKRIIVKDPPQRDSNPQPSAP SALS-LWAERNRERIEMYGAHSRKRIIVKDPPQRDSNPQPSAP SALS-LWAERNRERIEMYGAHSRKRIIVKDPPQRDSNPQPSAP
EC2 EC3 EC19 EC4 EC10 EC4 EC11 EC6 EH EI18 EIG EI17 EC1 EC2 EC2 EC2 EC3 EC7 EC19 EC4 EC10 EC4 EC10 EC4	EYKKSDEYHNHLEKVAADEAAAGKKKKGIKKVTGYNEFFKAVRKAVSEENPSFTM EYKKSDEYHNHLEKVVADEAAAGKKKKGIKKVTGYNEFFKAVRKAVSEENPSFTM EYKKSDEYHNHLEKVVADEAAAGKKKKGIKKVTGYNEFFKAVRKAVSEENPSFTM EYKKSDEYHNHLEKVADEAAAGKKKGIKKVTGYNEFFKAVRKAVSEENPSFTM EYKKSDEYHNHLEKVADEAAAGKKKGIKKVTGYNEFFKAVRKAVSEENPSFTM EYKKSDEYHNHLEKVADEAAAGKKKGIKKVTGYNEFFKAVRKAVSEENPSFTM EYKKSDEYHNHLEKVADEAAAGKKKGIKKVTGYNEFFKAVRKAVSEENPSFTM EYKKSDEYHNHLEKVADEAAAGKKKGIKKVTGYNEFFKAVRKAVSEENPSFTM EYKKSDEYHNHLEKVADEAAAGKKKGIKKVTGYNEFFKAVRKAVSEENPSFTM EYKKSDEYHNHLEKVADEAAAGKKKGIKKVTGYNEFFKAVRKAVSEENPSFTM EYKKSDEYUDYLEKVADEAAAGKKKGIKKVTGYNEFFKAVRKAVSEENPSFTM EYKKSDEYUDYLEKVADEAAAGKKKGIKKVTGYNEFFKAVRKAVSEENPSFTM EYKKSDEYUDYLEKVADEAAAGKKKGIKKVTGYNEFFKAVRKAVSEENPSFTM EYKKSDEYUDYLEKVADEAAAGKKKGIKKVTGYNEFFKAVRKAVSEENPSFTM EYKKSDEYUDYLEKVADEAAAGRKKKGIKKVTGYNEFFKAVRKAVSEENPSFTM EYKKSDEYUDYLEKVADEAAAGRKKKGIKKVTGYNEFFKAVRKAVSEENPSFTM EYKKSDEYUDYLEKVADEAAAGRKKKGIKKVGGNEFFKAVRKAVSEENPSFTM EYKKSDEYUDYLEKVADEAAAGRKKKGIKKVGGNEFFKAVRKAVSEENPSFTM EYKKSDEYUDYLEKVADEAAAGRKKKGIKKVGGNEFFKAVRKAVSEENPSFTM EYKKSDEYUDYLEKVADEAAAGRKKKEPKVGGNEFFKAVRKAVSEENPSFTM EYKKSDEYUDYLEKVADEAAAGRKKKEPKVGGNE METTSAVAKRWKELSEDEKAVYNKIAEEKNVKAGLVGG METTSAVAKRWKELSEDEKAVYNKIAEEKNVKAGLVGG METTSAVAKRWKELSEDEKAVYNKIAEEKNVKAGLVGG METTSAVAKRWKELSEDEKAVYNKIAEEKNVKAGLVGG METTSAVAKRWKELSEDEKAVYNKIAEEKNVKAGLVGG METTSAVAKRWKELSEDEKAVYNKIAEEKNVKAGLVGG METTSAVAKRWKELSEDEKAVYNKIAEEKNVKAGLVGG METTSAVAKRWKELSEDEKAVYNKIAEEKNVKAGLVGG METTSAVAKRWKELSEDEKAVYNKIAEEKNVKAGLVGG METTSAVAKRWKELSEDEKAVYNKIAEEKNVKAGLVGG METTSAVAKRWKELSEDEKAVYNKIAEEKNVKAGLVGG METTSAVAKRWKELSEDEKAVYNKIAEEKNVKAGLVGG METTSAVAKRWKELSEDEKAVYNKIAEEKNVKAGLVGG METTSAVAKRWKELSEDEKAVYNKIAEEKNVKAGLVGG METTSAVAKRWKELSEDEKAVYNKIAEEKNVKAGLVGG METTSAVAKRWKELSEDEKAVYNKIAEEKNVKAGLVGG METTSAVAKRWKELSEDEKAVYNKIAEEKNVKAGLVGG	EC11 EC8 EC10 EC5 EC2 EC1 EC9 E118 E19 E117 EC4 EC7 EC11 EC8 EC10 EC6 EC5 EC3 EC2 EC1	LRKYAQSGYTHRWEYSGYLFFVSEIFNICCDMNVSPEENVRMFAEMWNQLDNETQTKCRN LRKYAQSGYTHRWEYSGYLFFVSEIFDICCDMNVSPEENVRMFAEMWNQLDNETQTKCRN LRKYAQSGYTHRWEYSGYLFFVSEIFDICCDMNVSPEENVRMFAEMWNQLDNETQTKCRN LRKYAQSGYTHRWEYSGYLFFVSEIFDICCDMNVSPEENVRMFAEMWNQLDNETQTKCRN LRKYAQSGYTHRWEYSGYLFFVSEIFDICCDMNVSPEENVRMFAEMWNQLDNETQTKCRN LRKYAQSGYTHRWEYSGYLFFVSEIFDICCDMNVSPEENVRMFAEMWNQLDNETQTKCRN LRKYAQSGYTHRWEYSGYLFFVSEIFDICCDMNVSPEENVRMFAEMWNQLDNETQTKCRN LRKYAQSGYTHRWEYSGYLFFVSEIFDICCDMNVSPEENVRMFAEMWNQLDNETQTKCRN LRKYAQSGYTHRWEYSGYLFFVSEIFDICCDMNVSPEENVRMFAEMWNQLDNETQTKCRN LRKYAQSGYTHRWEYSGYLFFVSEIFDICCDMNVSPEENVRMFAEMWNQLDNETQTKCRN LRKYAQSGYTHRWEYSGYLFFVSEIFDICCDMNVSPEENVRMFAEMWNQLDNETQTKCRN LKRYVAGCGYKMEVSGYLFFVNEIFDICGDMVSPEENVRMFAEMWNSLDDETQUKCRN LKRYVKIRDIQRWECSGYLFFVNEIFDICGDINVSPEENVRMFIKMWNSLDDETQQKRXS LRKYVKIRDIQRWECSGYLFFVNEIFDICGDINVSPEENVRMFIKMWNSLDDEDVQGRXS LRKYVKIRDIQRWECSGYLFFVNEIFDICGDINVSPEENVRMFIKMWNSLDEDVQGRXS SLRSVVKIRDIQRWECSGYLFFVNEIFDICGDINVSPEENVRMFIKMWNSLDEDVQGRXS SLRSVVKIRDIQRWECSGYLFFVNEIFDICGDINVSPEENVRMFIKMNSLDEDVQGRXS SLRSVVKIRDIQRWECSGYLFFVNEIFDICGDINVSPEENVRMFIKMNSLDEDVQGRXS SLSS-LWAERNRERIEMYGAHSRKRIIVKDPRPQRDSNPQRLRRPTL SALS-LWAERNRERIEMYGAHSRKRIIVKDPRPQRDSNPQSAP SALS-LWAERNRERIEMYGAHSRKRIIVKDPRPQRDSNPQPSAP SALS-LWAERNRERIEMYGAHSRKRIIVKDPRPQRDSNPQPSAP SALS-LWAERNRERIEMYGAHSRKRIIVKDPRPQRDSNPQSAP SALS-LWAERNRERIEMYGAHSRKRIIVKDPRPQRDSNPQSAP SALS-LWAERNRERIEMYGAHSRKRIIVKDPRPQRDSNPQSAP SALS-LWAERNRERIEMYGAHSRKRIIVKDPRPQRDSNPQSAP SALS-LWAERNRERIEMYGAHSRKRIIVKDPRPQRDSNPQSAP
EC2 EC3 EC19 EC4 EC10 EC4 EC11 EC6 EH E118 EIg E117 EC1 EC2 EC2 EC3 EC7 EC19 EC4 EC4 EC10 EC4 EC4 EC4 EC4 EC4 EC4 EC4 EC4 EC4 EC4	EYKKSDEYHNHLEKVAADEAAAGKKKKGIKKVTGYNEFFKAVRKAVSEENPSFTM EYKKSDEYHNHLEKVAADEAAAGKKKKGIKKVTGYNEFFKAVRKAVSEENPSFTM EYKKSDEYHNHLEKVAADEAAAGKKKGIKKVTGYNEFFKAVRKAVSEENPSFTM EYKKSDEYHNHLEKVAADEAAAGKKKGIKKVTGYNEFFKAVRKAVSEENPSFTM EYKKSDEYHNHLEKVAADEAAAGKKKGIKKVTGYNEFFKAVRKAVSEENPSFTM EYKKSDEYHNHLEKVAADEAAAGKKKGIKKVTGYNEFFKAVRKAVSEENPSFTM EYKKSDEYHNHLEKVAADEAAAGKKKGIKKVTGYNEFFKAVRKAVSEENPSFTM EYKKSDEYHNHLEKVAADEAAAGKKKGIKKVTGYNEFFKAVRKAVSEENPSFTM EYKKSDEYHNHLEKVAADEAAAGKKKGIKKVTGYNEFFKAVRKAVSEENPSFTM EYKKSDEYHNHLEKVAADEAAAGKKKGIKKVTGYNEFFKAVRKAVSEENPSFTM EYKKSDEYHNHLEKVAADEAAAGKKKGIKKVTGYNEFFKAVRKAVSEENPSFTM EYKKSDEYUDYLEKVAADEAAAGKKKGAKKVTGYNEFFKAVRKAVSEENPSFTM EYKKSDEYDDYLEKVAADEAAAGKKKGAKKVTGYNEFFKAVRKAVSEENPSFTM EYKKSDEYQDYLEKVAADEAAAGRKKKGAKKVTGYNEFFKAVRKAVSEENPSFTM EYKKSDEYQDYLEKVAADEAAAGRKKKGAKKVTGYNEFFKAVRKAVSEENPSFTM EYKKSDEYQDYLEKVAADEAAAGRKKKGAKKVTGYNEFFKAVRKAVSEENPSFTM EYKKSDEYQDYLEKVAADEAAAGRKKKGAKKVTGYNEFFKAVRKAVSEENPSFTM EYKKSDEYQDYLEKVAADEAAAGRKKKGAKKVTGYNEFFKAVRKAVSEENPSFTM EYKKSDEYQDYLEKVAADEAAAGRKKKGAKKVTGYNEFFKAVRKAVSEENPSFTM EYKKSDEYQDYLEKVAADEAAAGRKKKGAKKVTGYNEFFKAVRKAVSEENPSFTM EYKKSDEYQDYLEKVAADEAAAGRKKKGAKKVTGYNEFFKAVRKAVSEENPSFTM EYKKSDEYQDYLEKVAADEAAAGRKKKGAKKVTGYNEFFKAVRKAVSEENPSFTM EYKKSDEYDYLEKVAADEAAAGRKKKERVKAGLVGG METTSAVAKRWKELSEDEKAVYNKIAEEKNVKAGLVGG METTSAVAKRWKELSEDEKAVYNKIAEEKNVKAGLVGG METTSAVAKRWKELSEDEKAVYNKIAEEKNVKAGLVGG METTSAVAKRWKELSEDEKAVYNKIAEEKNVKAGLVGG METTSAVAKRWKELSEDEKAVYNKIAEEKNVKAGLVGG METTSAVAKRWKELSEDEKAVYNKIAEEKNVKAGLVGG METTSAVAKRWKELSEDEKAVYNKIAEEKNVKAGLVGG METTSAVAKRWKELSEDEKAVYNKIAEEKNVKAGLVGG METTSAVAKRWKELSEDEKAVYNKIAEEKNVKAGLVGG METTSAVAKRWKELSEDEKAVYNKIAEEKNVKAGLVGG METTSAVAKRWKELSEDEKAVYNKIAEEKNVKAGLVGG METTSAVAKRWKELSEDEKAVYNKIAEEKNVKAGLVGG	EC11 EC8 EC10 EC5 EC3 EC2 EC1 EC9 EH E118 E118 E118 E117 EC4 EC7 EC11 EC8 EC10 EC5 EC3 EC2 EC1 EC9 EH	LRKYAQSGYTHRWEYSGYLFFVSEIFNICCDMNVSPEENVRMFAEMWNQLDNETQTKCRN LRKYAQSGYTHRWEYSGYLFFVSEIFDICCDMNVSPEENVRMFAEMWNQLDNETQTKCRN LRKYAQSGYTHRWEYSGYLFFVSEIFDICCDMNVSPEENVRMFAEMWNQLDNETQTKCRN LRKYAQSGYTHRWEYSGYLFFVSEIFDICCDMNVSPEENVRMFAEMWNQLDNETQTKCRN LRKYAQSGYTHRWEYSGYLFFVSEIFDICCDMNVSPEENVRMFAEMWNQLDNETQTKCRN LRKYAQSGYTHRWEYSGYLFFVSEIFDICCDMNVSPEENVRMFAEMWNQLDNETQTKCRN LRKYAQSGYTHRWEYSGYLFFVSEIFDICCDMNVSPEENVRMFAEMWNQLDNETQTKCRN LRKYAQSGYTHRWEYSGYLFFVSEIFDICCDMNVSPEENVRMFAEMWNQLDNETQTKCRN LRKYAQSGYTHRWEYSGYLFFVSEIFDICCDMNVSPEENVRMFAEMWNQLDNETQTKCRN LRKYAQSGYTHRWEYSGYLFFVSEIFDICCDMNVSPEENVRMFAEMWNQLDNETQTKCRN LRKYVARCCPYKWEYSGYLFFVSEIFDICCDMNVSPEENVRMFAEMWNQLDNETQTKCRN LRKYVARCCPYKWEYSGYLFFVSEIFDICCDMNVSPEENVRMFAEMWNQLDNETQTKCRN SAKYVKIRDIQRWECSGYLFFVNELFDICGDINVSPEENVRMFIKMWNSLDEDVQGRYRS LRKYVKIRDIQRWECSGYLFFVNELFDICGDINVSPEENVRMFIKMWNSLDEDVQGRYRS SLRYVKIRDIQRWECSGYLFFVNELFDICGDINVSPEENVRMFIKMWNSLDEDVQGRYRS SLRYVKIRDIQRWECSGYLFFVNELFDICGDINVSPEENVRMFIKMWNSLDEDVQGRYRS SLRYVKIRDIQRWECSGYLFFVNELFDICGDINVSPEENVRMFIKMMNSLDEDVQGRYRS SLRS-LWAERNRERIEMYGAHSRKRIIVKDPRPQRDSNPQPLRRPTL SALS-LWAERNRERIEMYGAHSRKRIIVKDPRPQRDSNPQPSAP SALS-LWAERNRERIEMYGAHSRKRIIVKDPRPQRDSNPQPSAP SALS-LWAERNRERIEMYGAHSRKRIIVKDPRPQRDSNPQPSAP SALS-LWAERNRERIEMYGAHSRKRIIVKDPRPQRDSNPQPSAP SALS-LWAERNRERIEMYGAHSRKRIIVKDPRPQRDSNPQPSAP SALS-LWAERNRERIEMYGAHSRKRIIVKDPRPQRDSNPQPSAP SALS-LWAERNRERIEMYGAHSRKRIIVKDPRPQRDSNPQPSAP SALS-LWAERNRERIEMYGAHSRKRIIVKDPRPQRDSNPQPSAP SALS-LWAERNRERIEMYGAHSRKRIIVKDPRPQRDSNPQPSAP SALS-LWAERNRERIEMYGAHSRKRIIVKDPRPQRDSNPQPSAP SALS-LWAERNRERIEMYGAHSRKRIIVKDPRPQRDSNPQSAP SALS-LWAERNRERIEMYGAHSRKRIIVKDPRPQRDSNPQSAP SALS-LWAERNRERIEMYGAHSRKRIIVKDPRPQRDSNPQSAP SALS-LWAERNRERIEMYGAHSRKRIIVKDPRPQRDSNPQSAP
EC2 EC3 EC19 EC4 EC10 EC4 EC11 EC6 EH E118 E117 EC1 EC2 EC2 EC3 EC7 EC19 EC4 EC10 EC8 EC11 EC6 EC19 EC4 EC19 EC2 EC3 EC7 EC19 EC4 EC19 EC4 EC10 EC2 EC2 EC2 EC2 EC10 EC10 EC4 EC10 EC4 EC4 EC4 EC4 EC4 EC4 EC4 EC4 EC4 EC4	EYKKSDEYHNHLEKVAADEAAAGKKKKGIKKVTGYNEFFKAVRKAVSEENPSFTM EYKKSDEYHNHLEKVAADEAAAGKKKKGIKKVTGYNEFFKAVRKAVSEENPSFTM EYKKSDEYHNHLEKVAADEAAAGKKKGIKKVTGYNEFFKAVRKAVSEENPSFTM EYKKSDEYHNHLEKVAADEAAAGKKKGIKKVTGYNEFFKAVRKAVSEENPSFTM EYKKSDEYHNHLEKVAADEAAAGKKKGIKKVTGYNEFFKAVRKAVSEENPSFTM EYKKSDEYHNHLEKVAADEAAAGKKKGIKKVTGYNEFFKAVRKAVSEENPSFTM EYKKSDEYHNHLEKVAADEAAAGKKKGIKKVTGYNEFFKAVRKAVSEENPSFTM EYKKSDEYHNHLEKVAADEAAAGKKKGIKKVTGYNEFFKAVRKAVSEENPSFTM EYKKSDEYHNHLEKVAADEAAAGKKKGIKKVTGYNEFFKAVRKAVSEENPSFTM EYKKSDEYHNHLEKVAADEAAAGKKKGIKKVTGYNEFFKAVRKAVSEENPSFTM EYKKSDEYHNHLEKVAADEAAAGKKKGIKKVTGYNEFFKAVRKAVSEENPSFTM EYKKSDEYDYLEKVAADEAAAGRKKKGIKKVTGYNEFFKAVRKAVSEENPSFTM EYKKSDEYQDYLEKVAADEAAAGRKKKGAKKVTGYNEFFKAVRKAVSEENPSFTM EYKKSDEYQDYLEKVAADEAAAGRKKKGAKKVTGYNEFFKAVRKAVSEENPSFTM EYKKSDEYQDYLEKVAADEAAAGRKKKGAKKVTGYNEFFKAVRKAVSEENPSFTM EYKKSDEYQDYLEKVAADEAAAGRKKKGAKKVTGYNEFFKAVRKAVSEENPSFTM EYKKSDEYQDYLEKVAADEAAAGRKKKGAKKVTGYNEFFKAVRKAVSEENPSFTM EYKKSDEYQDYLEKVAADEAAAGRKKKGAKKVTGYNEFFKAVRKAVSEENPSFTM EYKKSDEYQDYLEKVAADEAAAGRKKKGAKKVTGYNEFFKAVRKAVSEENPSFTM EYKKSDEYQDYLEKVAADEAAAGRKKKGAKKVTGYNEFFKAVRKAVSEENPSFTM EYKKSDEYQDYLEKVAADEAAAGRKKKGAKKVTGYNEFFKAVRASVSEENPSFTM EYKKSDEYQDYLEKVAADEAAAGRKKKGAKKVTGYNEFFKAVRASVSEENPSFTM EYKKSDEYQDYLEKVAADEAAAGRKKKGAKKVTGYNEFFKAVRASVSEENPSFTM EYKSDEYQDYLEKVAADEAAAGRKKKGAKKVTGYNEFFKAVRASVSEENPSFTM EYKSDEYQDYLEKVAADEAAGRKKKGAKVYKIAEEKNVKAGLVGG METTSAVAKRWKELSEDEKAVYNKIAEEKNVKAGLVGG METTSAVAKRWKELSEDEKAVYNKIAEEKNVKAGLVGG METTSAVAKRWKELSEDEKAVYNKIAEEKNVKAGLVGG METTSAVAKRWKELSEDEKAVYNKIAEEKNVKAGLVGG METTSAVAKRWKELSEDEKAVYNKIAEEKNVKAGLVGG METTSAVAKRWKELSEDEKAVYNKIAEEKNVKAGLVGG METTSAVAKRWKELSEDEKAVYNKIAEEKNVKAGLVGG METTSAVAKRWKELSEDEKAVYNKIAEEKNVKAGLVGG METTSAVAKRWKELSEDEKAVYNKIAEEKNVKAGLVGG METTSAVAKRWKELSEDEKAVYNKIAEEKNVKAGLVGG METTSAVAKRWKELSEDEKAVYNKIAEEKNVKAGLVGG METTSAVAKRWKELSEDEKAVYNKIAEEKNVKAGLVGG METTSAVAKRWKELSEDEKAVYNKIAEEKNVKAGLVGG	EC11 EC8 EC10 EC5 EC3 EC1 EC9 EH E118 E19 E117 EC4 EC7 EC11 EC8 EC10 EC5 EC3 EC2 EC2 EC2 EC2 EC2 EC2	LRKYAQSGYTHRWEYSGYLFFVSEIFNICCDMNVSPEENVRMFAEMWNQLDNETQTKCRN LRKYAQSGYTHRWEYSGYLFFVSEIFDICCDMNVSPEENVRMFAEMWNQLDNETQTKCRN LRKYAQSGYTHRWEYSGYLFFVSEIFDICCDMNVSPEENVRMFAEMWNQLDNETQTKCRN LRKYAQSGYTHRWEYSGYLFFVSEIFDICCDMNVSPEENVRMFAEMWNQLDNETQTKCRN LRKYAQSGYTHRWEYSGYLFFVSEIFDICCDMNVSPEENVRMFAEMWNQLDNETQTKCRN LRKYAQSGYTHRWEYSGYLFFVSEIFDICCDMNVSPEENVRMFAEMWNQLDNETQTKCRN LRKYAQSGYTHRWEYSGYLFFVSEIFDICCDMNVSPEENVRMFAEMWNQLDNETQTKCRN LRKYAQSGYTHRWEYSGYLFFVSEIFDICCDMNVSPEENVRMFAEMWNQLDNETQTKCRN LRKYAQSGYTHRWEYSGYLFFVSEIFDICCDMNVSPEENVRMFAEMWNQLDNETQTKCRN LRKYAQSGYTHRWEYSGYLFFVSEIFDICCDMNVSPEENVRMFAEMWNQLDNETQTKCRN LRKYAQSGYTHRWEYSGYLFFVSEIFDICCDMNVSPEENVRMFAEMWNQLDNETQTKCRN LKRYVAGECYKWEYSGYLFFVNEIFDICGDMTVSPEENVRMFAEMWNSLDNETQTKCRN LKRYVKAECGYLFFVNEIFDICGDINVSPEENVRMFAEMWNSLDEDVQGRYRS LRKYVKIRDIQRWECSGYLFFVNEIFDICGDINVSPEENVRMFIKMWNSLDEDVQGRYRS LRKYVKIRDIQRWECSGYLFFVNEIFDICGDINVSPEENVRMFIKMWNSLDEDVQGRYRS SLRS-LWAERNRERIEMYGAHSRKRIIVKDPRQRDSNPQLRLRRPTL SALS-LWAERNRERIEMYGAHSRKRIIVKDPRQRDSNPQLRLRRPTL SALS-LWAERNRERIEMYGAHSRKRIIVKDPRQRDSNPQPSAP SALS-LWAERNRERIEMYGAHSRKRIIVKDPRQRDSNPQPSAP SALS-LWAERNRERIEMYGAHSRKRIIVKDPRPQRDSNPQPSAP SALS-LWAERNRERIEMYGAHSRKRIIVKDPRPQRDSNPQPSAP SALS-LWAERNRERIEMYGAHSRKRIIVKDPRPQRDSNPQPSAP SALS-LWAERNRERIEMYGAHSRKRIIVKDPRPQRDSNPQPSAP SALS-LWAERNRERIEMYGAHSRKRIIVKDPRPQRDSNPQPSAP SALS-LWAERNRERIEMYGAHSRKRIIVKDPRPQRDSNPQPSAP SALS-LWAERNRERIEMYGAHSRKRIIVKDPRPQRDSNPQPSAP
EC2 EC3 EC19 EC4 EC10 EC8 EC11 EC6 EH E118 E117 EC1 EC5 EC2 EC2 EC3 EC7 EC19 EC4 EC19 EC4 EC11 EC6 EC11 EC6 EC11 EC6 EC12 EC12 EC12 EC12 EC12 EC12 EC12 EC12	EYKKSDEYHNHLEKVAADEAAAGKKKKGIKKVTGYNEFFKAVRKAVSEENPSFTM EYKKSDEYHNHLEKVVADEAAAGKKKKGIKKVTGYNEFFKAVRKAVSEENPSFTM EYKKSDEYHNHLEKVVADEAAAGKKKKGIKKVTGYNEFFKAVRKAVSEENPSFTM EYKKSDEYHNHLEKVAADEAAAGKKKGIKKVTGYNEFFKAVRKAVSEENPSFTM EYKKSDEYHNHLEKVAADEAAAGKKKGIKKVTGYNEFFKAVRKAVSEENPSFTM EYKKSDEYHNHLEKVAADEAAAGKKKGIKKVTGYNEFFKAVRKAVSEENPSFTM EYKKSDEYHNHLEKVAADEAAAGKKKGIKKVTGYNEFFKAVRKAVSEENPSFTM EYKKSDEYHNHLEKVAADEAAAGKKKGIKKVTGYNEFFKAVRKAVSEENPSFTM EYKKSDEYHNHLEKVAADEAAAGKKKGIKKVTGYNEFFKAVRKAVSEENPSFTM EYKKSDEYHNHLEKVAADEAAAGKKKGIKKVTGYNEFFKAVRKAVSEENPSFTM EYKKSDEYUDLEKVAADEAAAGKKKGIKKVTGYNEFFKAVRKAVSEENPSFTM EYKKSDEYUDLEKVAADEAAAGKKKGIKKVTGYNEFFKAVRKAVSEENPSFTM EYKKSDEYUDLEKVAADEAAAGKKKGIKKVTGYNEFFKAVRKAVSEENPSFTM EYKKSDEYUDLEKVAADEAAAGRKKKGIKKVTGYNEFFKAVRKAVSEENPSFTM EYKKSDEYUDLEKVAADEAAAGRKKKGIKKVTGYNEFFKAVRKAVSEENPSFTM EYKKSDEYUDLEKVAADEAAAGRKKKGIKKVTGYNEFFKAVRKAVSEENPSFTM EYKKSDEYUDLEKVAADEAAAGRKKKGIKKVTGYNEFFKAVRKAVSEENPSFTM EYKKSDEYUDLEKVAADEAAAGRKKKGIKKVTGYNEFFKAVRKAVSEENPSFTM EYKKSDEYUDLEKVAADEAAAGRKKKGIKKVTGYNEFFKAVRKAVSEENPSFTM EYKKSDEYUDLEKVAADEAAAGRKKKGIKKVGGNET EYKSAUAKRWKELSEDEKAVYNKIAEEKNVKAGLVGG METTSAVAKRWKELSEDEKAVYNKIAEEKNVKAGLVGG METTSAVAKRWKELSEDEKAVYNKIAEEKNVKAGLVGG METTSAVAKRWKELSEDEKAVYNKIAEEKNVKAGLVGG METTSAVAKRWKELSEDEKAVYNKIAEEKNVKAGLVGG METTSAVAKRWKELSEDEKAVYNKIAEEKNVKAGLVGG METTSAVAKRWKELSEDEKAVYNKIAEEKNVKAGLVGG METTSAVAKRWKELSEDEKAVYNKIAEEKNVKAGLVGG METTSAVAKRWKELSEDEKAVYNKIAEEKNVKAGLVGG METTSAVAKRWKELSEDEKAVYNKIAEEKNVKAGLVGG METTSAVAKRWKELSEDEKAVYNKIAEEKNVKAGLVGG METTSAVAKRWKELSEDEKAVYNKIAEEKNVKAGLVGG METTSAVAKRWKELSEDEKAVYNKIAEEKNVKAGLVGG METTSAVAKRWKELSEDEKAVYNKIAEEKNVKAGLVGG METTSAVAKRWKELSEDEKAVYNKIAEEKNVKAGLVGG METTSAVAKRWKELSEDEKAVYNKIAEEKNVKAGLVGG METTSAVAKRWKELSEDEKAVYNKIAEEKNVKAGLVGG METTSAVAKRWKELSDDEKAVYNKIAEEKNVKAGLVGG METTSAVAKRWKELSDDEKAVYNKIAEEKNVKAGLVGG	EC11 EC8 EC10 EC5 EC3 EC1 EC9 E118 E19 E117 EC4 EC7 EC11 EC8 EC10 EC5 EC2 EC1 EC9 EC1 EC9 EC1 EC9 EC1 EC5 EC3 EC5 EC3 EC5 EC3 EC3 EC4 EC5 EC4 EC5 EC4 EC5 EC4 EC5 EC4 EC5 EC4 EC5 EC5 EC4 EC5 EC5 EC4 EC5 EC4 EC5 EC5 EC4 EC5 EC4 EC5 EC4 EC5 EC4 EC5 EC4 EC5 EC4 EC5 EC4 EC5 EC4 EC5 EC4 EC5 EC4 EC5 EC4 EC5 EC4 EC5 EC4 EC5 EC4 EC5 EC4 EC5 EC4 EC5 EC4 EC4 EC5 EC4 EC5 EC4 EC5 EC4 EC4 EC4 EC4 EC4 EC4 EC4 EC4 EC4 EC4	LRKYAQSGYTHRWEYSGYLFFVSEIFNICCDMNVSPEENVRMFAEMWNQLDNETQTKCRN LRKYAQSGYTHRWEYSGYLFFVSEIFDICCDMNVSPEENVRMFAEMWNQLDNETQTKCRN LRKYAQSGYTHRWEYSGYLFFVSEIFDICCDMNVSPEENVRMFAEMWNQLDNETQTKCRN LRKYAQSGYTHRWEYSGYLFFVSEIFDICCDMNVSPEENVRMFAEMWNQLDNETQTKCRN LRKYAQSGYTHRWEYSGYLFFVSEIFDICCDMNVSPEENVRMFAEMWNQLDNETQTKCRN LRKYAQSGYTHRWEYSGYLFFVSEIFDICCDMNVSPEENVRMFAEMWNQLDNETQTKCRN LRKYAQSGYTHRWEYSGYLFFVSEIFDICCDMNVSPEENVRMFAEMWNQLDNETQTKCRN LRKYAQSGYTHRWEYSGYLFFVSEIFDICCDMNVSPEENVRMFAEMWNQLDNETQTKCRN LRKYAQSGYTHRWEYSGYLFFVSEIFDICCDMNVSPEENVRMFAEMWNQLDNETQTKCRN LRKYAQSGYTHRWEYSGYLFFVSEIFDICCDMNVSPEENVRMFAEMWNQLDNETQTKCRN LRKYAQSGYTHRWEYSGYLFFVSEIFDICCDMNVSPEENVRMFAEMWNQLDNETQTKCRN LRKYVAQSGYTHRWEYSGYLFFVSEIFDICCDMNVSPEENVRMFAEMWNQLDNETQTKCRN LRKYVKIRDIQRWECSGYLFFVNELFDICGDINVSPEENVRMFIKMWNSLDDDVQGRYRS LRKYVKIRDIQRWECSGYLFFVNELFDICGDINVSPEENVRMFIKMWNSLDDDVQGRYRS LRKYVKIRDIQRWECSGYLFFVNELFDICGDINVSPEENVRMFIKMWNSLDDDVQGRYRS LRKYVKIRDIQRWECSGYLFFVNELFDICGDINVSPEENVRMFIKMWNSLDDVQGRYRS SLRSJVKIRDIQRWECSGYLFFVNELFDICGDINVSPEENVRMFIKMWNSLDDVQGRYRS SLRSJVKIRDIQRWECSGYLFFVNELFDICGDINVSPEENVRMFIKMWNSLDDVQGRYRS SLRSJVKIRDIQRWECSGYLFFVNELFDICGDINVSPEENVRMFIKMWNSLDDVQGRYRS SLRSJVKIRDIQRWECSGYLFFVNELFDICGDINVSPEENVRMFIKMNSLDDVQGRYRS SLSJVKIRDIQRWECSGYLFFVNELFDICGDINVSPEENVRMFIKMNSLDDVQGRYRS SLSJVKIRDIQRWECSGYLFFVNELFDICGDINVSPEENVRMFIKMNSLDDVQGRYRS SLSJVKIRDIQRWECSGYLFFVNELFDICGDINVSPEENVRMFIKMNSLDDVQGRYRS SALS-LWAERNRERIEMYGAHSRKRIIVKDPRPQRDSNPQPSAP SALS-LWAERNRERIEMYGAHSRKRIIVKDPRPQRDSNPQSAP SALS-LWAERNRERIEMYGAHSRKRIIVKDPRPQRDSNPQSAP SALS-LWAERNRERIEMYGAHSRKRIIVKDPRPQRDSNPQSAP SALS-LWAERNRERIEMYGAHSRKRIIVKDPRPQRDSNPQSAP SALS-LWAERNRERIEMYGAHSRKRIIVKDPRPQRDSNPQSAP SALS-LWAERNRERIEMYGAHSRKRIIVKDPRPQRDSNPQSAP SALS-LWAERNRERIEMYGAHSRKRIIVKDPRPQRDSNPQSAP SALS-LWAERNRERIEMYGAHSRKRIIVKDPRPQRDSNPQSAP SALS-LWAERNRERIEMYGAHSRKRIIVKDPRPQRDSNPQSAP SALS-LWAERNRERIEMYGAHSRKRIIVKDPRPQRDSNPQSAP SALS-LWAERNRERIEMYGAHSRKRIIVKDPRPQRDSNPQSAP SALS-LWAERNRERIEMYGAHSRKRIIVKDPRPQRDSNPQSAP SALS-LWAERNR
EC2 EC3 EC19 EC4 EC10 EC8 EC11 EC6 EH EI18 EIG EC1 EC5 EC2 EC3 EC7 EC19 EC4 EC10 EC4 EC10 EC4 EC11 EC6 EH EC11 EC6 EC19 EC19 EC10 EC10 EC10 EC10 EC10 EC10 EC10 EC10	EYKKSDEYHNHLEKVAADEAAAGKKKKGIKKVTGYNEFFKAVRKAVSEENPSFTM EYKKSDEYHNHLEKVVADEAAAGKKKKGIKKVTGYNEFFKAVRKAVSEENPSFTM EYKKSDEYHNHLEKVVADEAAAGKKKKGIKKVTGYNEFFKAVRKAVSEENPSFTM EYKKSDEYHNHLEKVAADEAAAGKKKGIKKVTGYNEFFKAVRKAVSEENPSFTM EYKKSDEYHNHLEKVAADEAAAGKKKGIKKVTGYNEFFKAVRKAVSEENPSFTM EYKKSDEYHNHLEKVAADEAAAGKKKGIKKVTGYNEFFKAVRKAVSEENPSFTM EYKKSDEYHNHLEKVAADEAAAGKKKGIKKVTGYNEFFKAVRKAVSEENPSFTM EYKKSDEYHNHLEKVAADEAAAGKKKGIKKVTGYNEFFKAVRKAVSEENPSFTM EYKKSDEYHNHLEKVAADEAAAGKKKGIKKVTGYNEFFKAVRKAVSEENPSFTM EYKKSDEYHNHLEKVAADEAAAGKKKGIKKVTGYNEFFKAVRKAVSEENPSFTM EYKKSDEYUNHLEVVADEAAAGKKKGIKKVTGYNEFFKAVRKAVSEENPSFTM EYKKSDEYUNHLEVVADEAAAGKKKGIKKVTGYNEFFKAVRKAVSEENPSFTM EYKKSDEYQDYLEKVAADEAAAGKKKGAKKVTGYNEFFKAVRKAVSEENPSFTM EYKKSDEYQDYLEKVAADEAAAGKKKGAKKVTGYNEFFKAVRKAVSEENPSFTM EYKKSDEYQDYLEKVAADEAAAGKKKGAKKVTGYNEFFKAVRKAVSEENPSFTM EYKKSDEYQDYLEKVAADEAAAGKKKGAKKVTGYNEFFKAVRKAVSEENPSFTM EYKKSDEYQDYLEKVAADEAAAGKKKGAKKVTGYNEFFKAVRKAVSEENPSFTM EYKKSDEYQDYLEKVAADEAAAGKKKGAKKVTGYNEFFKAVRKAVSEENPSFTM EYKKSDEYQDYLEKVAADEAAAGKKKGAKKVTGYNEFFKAVRKAVSEENPSFTM EYKKSDEYQDYLEKVAADEAAAGKKKGAKKVTGYNEFFKAVRKAVSEENPSFTM EYKKSDEYDYLEVVAADEAAAGKKKGAKKVTGYNEFFKAVRKAVSEENPSFTM EYKKSDEYDDYLEKVAADEAAAGKKKGAKKVTGYNEFFKAVRKAVSEENPSFTM EYKKSDEYDDYLEKVAADEAAAGKKKGAKKVTGYNEFFKAVRKAVSEENPSFTM EYKKSDEYDDYLEKVAADEAAAGKKKGAKKVTGYNEFFKAVRAVSEENPSFTM EYTSAVAKRWKELSEDEKAVYNKIAEEKNVKAGLVGG METTSAVAKRWKELSEDEKAVYNKIAEEKNVKAGLVGG METTSAVAKRWKELSEDEKAVYNKIAEEKNVKAGLVGG METTSAVAKRWKELSEDEKAVYNKIAEEKNVKAGLVGG METTSAVAKRWKELSEDEKAVYNKIAEEKNVKAGLVGG METTSAVAKRWKELSEDEKAVYNKIAEEKNVKAGLVGG METTSAVAKRWKELSEDEKAVYNKIAEEKNVKAGLVGG METTSAVAKRWKELSEDEKAVYNKIAEEKNVKAGLVGG METTSAVAKRWKELSEDEKAVYNKIAEEKNVKAGLVGG METTSAVAKRWKELSEDEKAVYNKIAEEKNVKAGLVGG METTSAVAKRWKELSEDEKAVYNKIAEEKNVKAGLVGG METTSAVAKRWKELSEDEKAVYNKIAEEKNVKAGLVGR METTSAVAKRWKELSEDEKAVYNKIAEEKNVKAGLVGR METTSAVAKRWKELSEDEKAVYNKIAEEKNVKAGLVGR METTSAVAKRWKELSEDEKAVYNKIAEEKNVKAGLVGR METTSAVAKRWKELSEDEKAVYNKIAEEKNVKAGLVGR METTSAVAKRWKELSEDEKAVYNKIAEEKNVKAGLVGR	EC11 EC8 EC10 EC5 EC3 EC1 EC9 EH E118 EIG E117 EC4 EC7 EC11 EC8 EC10 EC6 EC5 EC3 EC2 EC1 EC9 EH E118 E19	LRKYAQSGYTHRWEYSGYLFFVSEIFNICCDMNVSPEENVRMFAEMWNQLDNETQTKCRN LRKYAQSGYTHRWEYSGYLFFVSEIFDICCDMNVSPEENVRMFAEMWNQLDNETQTKCRN LRKYAQSGYTHRWEYSGYLFFVSEIFDICCDMNVSPEENVRMFAEMWNQLDNETQTKCRN LRKYAQSGYTHRWEYSGYLFFVSEIFDICCDMNVSPEENVRMFAEMWNQLDNETQTKCRN LRKYAQSGYTHRWEYSGYLFFVSEIFDICCDMNVSPEENVRMFAEMWNQLDNETQTKCRN LRKYAQSGYTHRWEYSGYLFFVSEIFDICCDMNVSPEENVRMFAEMWNQLDNETQTKCRN LRKYAQSGYTHRWEYSGYLFFVSEIFDICCDMNVSPEENVRMFAEMWNQLDNETQTKCRN LRKYAQSGYTHRWEYSGYLFFVSEIFDICCDMNVSPEENVRMFAEMWNQLDNETQTKCRN LRKYAQSGYTHRWEYSGYLFFVSEIFDICCDMNVSPEENVRMFAEMWNQLDNETQTKCRN LRKYAQSGYTHRWEYSGYLFFVSEIFDICCDMNVSPEENVRMFAEMWNQLDNETQTKCRN LRKYAQSGYTHRWEYSGYLFFVSEIFDICCDMNVSPEENVRMFAEMWNQLDNETQTKCRN LRKYAQSGYTHRWEYSGYLFFVNEIFDICGDMTVSPEENVRMFAEMWNSLDDEDVQGRYRS LRKYVKIRDIQRWECSGYLFFVNEIFDICGDINVSPEENVRMFIKMNSLDEDVQGRYRS LRKYVKIRDIQRWECSGYLFFVNEIFDICGDINVSPEENVRMFIKMNSLDEDVQGRYRS LRKYVKIRDIQRWECSGYLFFVNEIFDICGDINVSPEENVRMFIKMNSLDEDVQGRYRS LRKYVKIRDIQRWECSGYLFFVNEIFDICGDINVSPEENVRMFIKMNSLDEDVQGRYRS LRKYVKIRDIQRWECSGYLFFVNEIFDICGDINVSPEENVRMFIKMNSLDEDVQGRYRS SALS-LWAERNRERIEMYGAHSRKRIIVKDPRQRDSNPQRDRPT SALS-LWAERNRERIEMYGAHSRKRIIVKDPRPQRDSNPQLRLRRPTL SALS-LWAERNRERIEMYGAHSRKRIIVKDPRPQRDSNPQSAP SALS-LWAERNRERIEMYGAHSRKRIIVKDPRPQRDSNPQSAP SALS-LWAERNRERIEMYGAHSRKRIIVKDPRPQRDSNPQSAP SALS-LWAERNRERIEMYGAHSRKRIIVKDPRPQRDSNPQSAP SALS-LWAERNRERIEMYGAHSRKRIIVKDPRPQRDSNPQSAP SALS-LWAERNRERIEMYGAHSRKRIIVKDPRPQRDSNPQSAP SALS-LWAERNRERIEMYGAHSRKRIIVKDPRPQRDSNPQSAP SALS-LWAERNRERIEMYGAHSRKRIIVKDPRPQRDSNPQSAP SALS-LWAERNRERIEMYGAHSRKRIIVKDPRPQRDSNPQSAP SALS-LWAERNRERIEMYGAHSRKRIIVKDPRPQRDSNPQSAP SALS-LWAERNRERIEMYGAHSRKRIIVKDPRPQRDSNPQSAP SALS-LWAERNRERIEMYGAHSRKRIIVKDPRPQRDSNPQSAP SALS-LWAERNRERIEMYGAHSRKRIIVKDPRPQRDSNPQSAP SALS-LWAERNRERIEMYGAHSRKRIIVKDPRPQRDSNPQSAP SALS-LWAERNRERIEMYGAHSRKRIIVKDPRPQRDSNPQSAP SALS-LWAERNRERIEMYGAHSRKRIIVKDPRPQRDSNPQSAP SALS-LWAERNRERIEMYGAHSRKRIIVKDPRPQRDSNPQSAP SALS-LWAERNRERIEMYGAHSRKRIIVKDPRPRDSNPQSAP NALEMWMKKSKKSFERKNATKGTRPRDSNPQSAP NALEMW

Figure 3. Alignments for HMG and weak HMG proteins in *Encephalitozoon* **species.** Alignment for the HMG proteins shows the HMG gene is highly conserved in eleven *E. cuniculi*, three *E. intestinalis*, and one *E. hellem* isolates suggesting divergent HMG genes are absent in this sample collection in contrast to the zygomycete *sex* locus which has *sexP* and *sexM* alleles. Tandem HMG domains are observed across the three species (highlighted boxes). Alignment for the weak HMG proteins also displays a relatively high level of conservation across the three species. doi:10.1371/journal.pone.0010539.g003

HMG domains (also including both domains from the dual-HMG genes) do not form a clade either, even though they are found in nearly identical genomic contexts and the orthology of the microsporidian TPT and RNA helicase genes is not in question (see below). In reciprocal Blast searches, there is a second HMG domain gene in the *P. blakesleeanus* genome that does share a modestly higher level of identity with the microsporidian HMG domain gene in the *sex*-related locus (jgi|Phybl1|79113|estExt_fgeneshPB_pg.C_220136). The HMG domain gene family is very divergent and subject to accelerated rates of change in the case of

the *sex* locus. In addition the evolutionary trajectory for an HMG domain determinant in the zygomycetes, which are heterothallic and have two opposite mating type genes (*sexM* and *sexP*), may be very different in a hypothesized homothallic species that may have a single sex determinant. It may simply be the case that this is an example of syntenic orthologs that do not share the highest level of identity with the syntenic partner, a problem for which there are precedents in other fungi.

We also performed phylogenetic analysis of the microsporidian TPT, which identified another gene in the zygomycete genomes

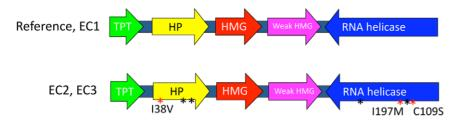


Figure 4. *sex*-related locus comparison between *E. cuniculi* isolates. The *sex*-related locus of EC1 and the reference isolate share 100% sequence identity, whereas the EC2 and EC3 *sex*-related locus has four synonomous (black asterisks) and three nonsynonomous (red asterisks) base substitutions (I38V in the hypothetical protein and C109S and I197M in the RNA helicase). These limited base changes do not support assignment as idiomorphs.

doi:10.1371/journal.pone.0010539.g004

that is more closely related compared to the *sex* locus linked TPT gene (Figure 5B). In maximum likelihood analysis, the zygomy-cotan *sex*-linked TPT genes were also closely related, so we find it hard to conclude with much certainty which of these genes are orthologous.

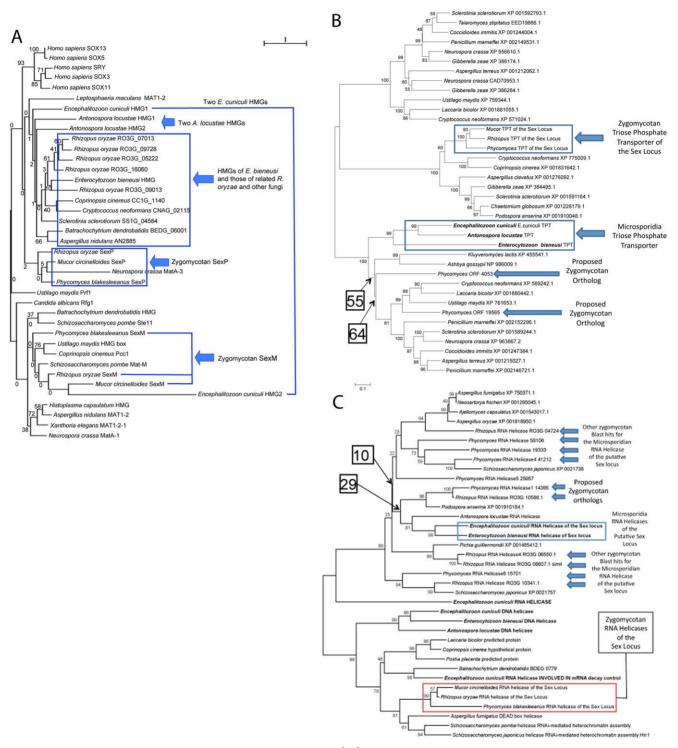
There are multiple paralogs of the RNA helicase present in microsporidian genomes, and again phylogenetic analysis reveals that the RNA helicase genes linked to the *sex* locus and the *sex*-related locus are also either paralogs or highly derived orthologs (Figure 5C). The microsporidian RNA helicases of the *sex*-related locus group in a clade that is distinct from the zygomycotan RNA helicases of the *sex* locus. However, within that clade, the support for the position of the proposed orthologs is extremely low. In fact, the entire clade is unsupported, so there is no evidence that the microsporidian helicases of the *sex*-related locus are more closely related to the ones proposed in Figure 5C than to any zygomycete helicase in this family. Overall, therefore, both the TPT and RNA helicase genes flanking the *sex* or *sex*-related locus are either highly derived orthologs or paralogs.

It is interesting to ask, if the RNA helicase and TPT genes are not orthologous to those in the zygomycete *sex* locus, why are the microsporidian, especially *E. cuniculi/intestinalis/hellem* and *E. bieneusi*, HMG genes also surrounded by a TPT and RNA helicase gene? The functional and genomic architecture of the microsporidian *sex*-related locus is highly similar to the zygomycotan *sex* locus, even though the sequences of the genes are highly derived. Moreover, this architecture (TPT/HMG/ RNA helicase or TPT/HMG gene cluster) is conserved only between these two groups and is not shared with other fungal phyla or representative outgroups, including the choanoflagellate *Monosiga brevicollis* and the filasterea *Capsaspora owczarzaki* (see also reference [17]).

The question, therefore, is whether there is a functional relationship between these three genes in the microsporidian sexrelated locus and those in the zygomycete sex locus? There are several possible interpretations of these findings. First, the three genes may represent positional orthologs that are rapidly diverging as a result of gene duplication and conversion (Figure 6) and therefore appear less closely related. Gene duplications tend to occur locally, leading to linked paralogs. Gene loss can then result in paralog-ortholog syntenic gene pairs compared to orthologortholog gene pairs. There are clear examples of this throughout the Ascomycota in which positional information has been necessary to correctly assign orthologous relationships [53]. Given the nature of the mating type locus and genes resident therein as rapidly evolving [54,55,56,57], it is likely that similar criteria will be necessary here as well. There are also clear cases in hemiascomycetous fungi in which true orthologs can be defined by synteny, though they are not always the gene pair that shares the highest level of identity in pairwise comparisons of the two genomes. One striking example involves the six kinesin genes in Saccharomyces cerevisiae compared to Ashbya gossypii. There is another important example for this in the microsporidia. A cellular hallmark of all microsporidia is the presence of a polar tube. The proteins that compose the tube (PTP1, 2 and 3) are extremely divergent between members of the group, to the point that synteny is actually the only available way (outside antibody precipitation) to identify and annotate these proteins in newly sequenced genomes [58]. In N. ceranae, two of the PTP proteins only share 16.7% and 19.6% percent identity, respectively, when aligned with their putative E. cuniculi orthologs. Thus, it is simply not possible to assign the correct orthologous relationships by Blast searches, but syntenic position information can reveal which are orthologs based on conservation in the flanking genes [53]. Another striking example of difficulty in assigning orthologs based on sequence similarity is the case of the BAR1 gene in Candida albicans and S. cerevisiae. The Bar1 protein encoded by BAR1 is an aspartyl protease that degrades the alpha factor pheromone in S. cerevisiae [59]. In studies by Schaefer et al., Blast searches of the C. albicans genome with S. cerevisiae Bar1 revealed 14 homologous proteins, and the 12th protein, based on the sequence comparison % similarity, was found to be the bona fide Bar1 ortholog based on functional studies. The 11 paralogs that share greater similarity than the bona fide ortholog are members of the SAP protease family [46,60].

Second, the HMG genes may be orthologs and one or both of the flanking genes may share a paralogous relationship (see Figure 7). The promoter of the TPT gene is part of the M. circinelloides sex locus, indicating that these genes lie at the junction spanning both the common and diverged regions of the genome at the border of the sex locus. From detailed analyses of the mating type locus of Cryptococcus, it is clear that genes can be evicted from this locus, and genes which are quite divergent and clearly part of MAT are fixed as one of the two paralogs (IKS1, NMC1, BSP3) in other closely related lineages [61,62]. Moreover, gene duplication and conversion events can occur within MAT which change the phylogenetic relationship of the resident genes (Figure 6). Thus, one possible scenario is that the TPT, HMG, and helicase genes were all part of an ancestral locus, and that one or the other paralog for the TPT and helicase gene was fixed and linked to the HMG gene in two descendent lineages. Sequence analysis of other basal fungi will allow this model to be tested in further detail. This notion has some interesting implications developed in more detail below (see Figure 7).

Third, the three genes of the *sex*-related locus identified in the microsporidia may each be paralogous with the genes in the *sex* locus of zygomycetes. This model is the most straightforward in terms of the available sequence data, but it invokes the convergent



0.1

Figure 5. Phylogenetic analyses of the HMG, TPT, and RNA helicases. (A) One of the *E. cuniculi* HMG domains (HMG2) is aligned with SexM of the zygomycetes. The other HMG domain (HMG1) is aligned with HMG domains of zygomycetes other than SexP or SexM. The HMG domains of *E. bieneusi* and *A. locustae* are also aligned with HMG domains other than SexP or SexM. Note the low bootstrap values on each node of the tree. (B) The microsporidian TPTs are aligned to other TPTs rather than the one in the *sex* locus. This result suggests that the TPTs in the *sex*-related/*sex* loci are paralogs (for further discussion, see the text). (C) The microsporidian RNA helicases are also paralogs to the zygomycotan *sex* locus RNA helicases. Scale indicates an amino acid alteration per position (see the text for further discussion). doi:10.1371/journal.pone.0010539.g005

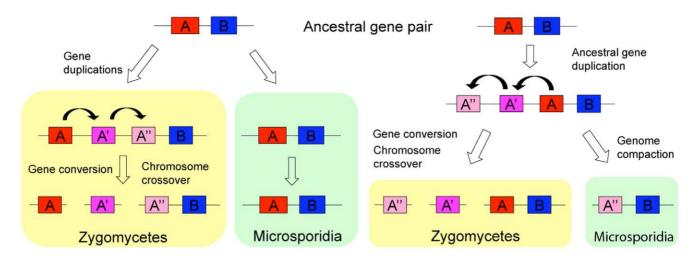


Figure 6. Hypothesis for the paralogous relationship between syntenic genes in zygomycetes and microsporidia. In the model presented, gene duplication, gene conversion, and chromosome translocation within the syntenic regions resulted in the formation of a syntenic locus with paralogous rather than orthologous genes. doi:10.1371/journal.pone.0010539.g006

evolution of two similar gene clusters including a TPT transporter, an HMG domain protein, and an RNA helicase. Remembering that genome structure and some phylogenetic analysis both support a close relationship between microsporidia and zygomycetes [12], it seems unlikely that a gene cluster with such functional significance in zygomycetes would also assemble by chance independently in their sisters, the microsporidia (see supplementary discussion File S1).

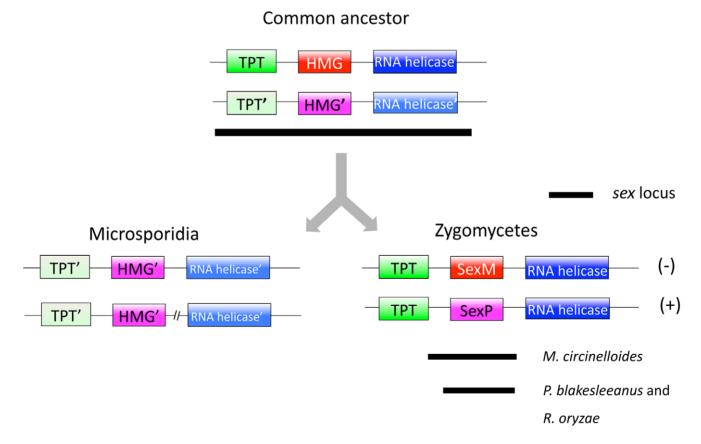


Figure 7. Evolutionary trajectory of the *sex locus within zygomycetes and microsporidia.* An ancestral *sex* locus might have spanned the TPT and RNA helicase genes. Thus, two divergent TPT, HMG, and RNA helicase genes were present in the two *sex*-alleles. In the microsporidian lineage, only one allele was retained. In the zygomycetes, local recombination might have fixed the TPT and RNA helicase genes resulting in one allele for these genes, whereas two alleles of the HMG genes remain in the two opposite mating types. doi:10.1371/journal.pone.0010539.g007

A model for the evolution of mating type loci by gene capture and eviction

A P. blakesleeanus TPT gene unlinked to the sex locus is present in the genome that may be more closely related to the TPT gene linked to the sex-related locus of microsporidia. Again this may simply be a case in which the gene is rapidly evolving and sequence similarity is not sufficient to correctly assign the orthologous relationship. However if we assume that the TPT genes linked to the sex and the sex-related locus are paralogous, it leads to an interesting model for the evolution of the mating type locus (Figure 7). The assignment of the sex locus in P. blakesleeanus and M. circinelloides has been definitively established based on functional approaches that show the sex genes control sexual identity and orchestrate sexual reproduction [23] (Lee, Gryganskyi, Li, Vilgalys, and Heitman, unpublished data). One interesting feature involves the border of the sex locus and the TPT gene [17]. While the TPT gene and its promoter flank the sex locus in P. blakesleeanus, the ORF of the TPT gene lies in the region flanking the sex locus in M. circinelloides, and the promoter lies within the sex locus, and is thus sexually dimorphic. Thus, the TPT gene straddles the border of the sex locus, similar to the amelogenin gene at the border between the pseudoautosomal and sex-specific regions of the mammalian sex chromosomes [63].

This raises the possibility that in a last common ancestor, and possibly also in some extant species, the TPT gene promoter including the ORF was a bona fide component of the sex locus (Figure 7). There are clear examples throughout the fungal kingdom of genes that have been captured into the mating type locus, lost from the mating type locus, or evicted from the mating type locus [64,65,66,67,68,69]. A striking example of this last process is found in the detailed comparisons of the mating type locus in the Cryptococcus neoformans and Cryptococcus gattii lineages (serotypes A, D, and B that have diverged over ~ 40 million years of evolution) [61,62]. In serotypes A and B, three genes (IKS1, *NCM1*, and *BSP3*) are clearly part of the mating type locus, present in both the **a** and α alleles, and sex-specific. In contrast, in the serotype D C. neoformans var. neoformans lineage, these three genes have been evicted from MAT by a gene conversion event, and fixed as the α allele in the 3' flanking region of the MAT locus. Thus, these three genes were within MAT in the last common ancestor, and remain within MAT in two extant lineages, but are no longer within MAT in a related diverged lineage.

Based on this analogy, it is possible that the TPT gene was part of an ancestral *sex* locus, but then evicted by similar gene conversion events (Figure 7). If one TPT allele was fixed in the zygomycete lineage as part of the *sex* locus and the other allele was fixed in the microsporidian lineage but evicted from *MAT*, then the observed situation would arise. To test this model additional genome or *sex* and *sex*-related loci must be characterized from zygomycete and microsporidian lineages, and these studies are in progress.

Based on this model, at one point there may have been that an ancestral *sex* locus that contained two HMG domain genes, similar to heterothallic to homothallic transitions that occur commonly in other fungi. One or the other was lost or transposed elsewhere in the genome in a transition to heterothallism. As of yet it is unknown how the two HMG domains in the microsporidia arose, but each of the two domains appears to be more closely related to SexP than to SexM of the zygomycetes. Thus, this might have resulted from a SexP-SexP gene fusion that subsequently underwent accelerated evolution, and its orthologous relationship to the ancestral gene is now less clear based solely on percent identity comparisons for genes in this large, divergent family of transcriptional regulators. Currently these comparisons are restricted to speculation by the paucity of genomic information from basal fungal lineages, currently limited to three Mucorales and two chytrid species, and from microsporidia, currently limited to three genomes (*E. cuniculi/intestinalis/hellem*, the last two of which are in progress to be released) and genome survey/draft genomes (*A. locustae*, *N. ceranae*, and *Octosporea bayeri*) [39,70,71,72]. As additional whole genome analyses are reported these hypotheses can be tested more directly, and it is also possible that species with currently unsampled genomes may emerge as even more closely related to the microsporidia than are the Mucorales.

Materials and Methods

E. cuniculi cultures and genomic DNA extraction

Three E. cuniculi strains, EC1, EC2, and EC3 (Table 1), were kindly provided by Dr. Louis Weiss. These strains were isolated from the kidney of an infected rabbit, mouse, and dog, respectively and represent three genotypes of E. cuniculi [73,74]. The strains were maintained in RK13 (rabbit kidney) cells. RK13 cells were grown in MEM media containing 7% FBS supplemented with penicillin-streptomycin (Invitrogen, Co.) as described previously [75]. Monolayers of RK13 cells were subject to E. cuniculi infection. The MEM media was changed twice a week and spent media was collected to accumulate spores. Genomic DNA from EC1, EC2, and EC3 was extracted as described [75]. Encephalitozoon intestinalis and Encephalitozoon hellem (Table 1) previously harvested from humans were maintained in RK13 cells [74,76,77]. Spores were isolated by sequential washing with dH₂O, TBS-Tween 20 (0.3%), and TBS, followed by PercollTM centrifugation, a final wash with TBS-SDS (0.1%), and genomic DNA was extracted using established protocols [78].

Identification and sequencing of the sex-related locus

The *sex*-related locus from the EC1, EC2, and EC3 isolates was amplified with high fidelity *Taq* polymerase (Roche) using primers, JOHE20578- CCGGTGTTCATCCTTCTGTT and JOHE-20579-GCACGTCTCACAGTTGACCA. The amplicons were

Table 1. Strains used in this study.

Isolate				
designation	Species	genotypes	hosts	references
EC1	E. cuniculi	genotype l	rabbit	[74]
EC2	E. cuniculi	genotype ll	mouse	[74]
EC3	E. cuniculi	genotype III	dog	[74]
EC4	E. cuniculi	genotype III	dog	[74]
EC5	E. cuniculi	genotype l	rabbit	[74]
EC6	E. cuniculi	genotype ll	mouse	[74]
EC7	E. cuniculi	genotype III	dog	[74]
EC8	E. cuniculi	genotype l	dwarf rabbit	[74]
EC10	E. cuniculi	genotype ll	mouse	[74]
EC11	E. cuniculi	genotype III	human	[74]
EC19	E. cuniculi	genotype l	rabbit	[74]
EI17	E. intestinalis		human feces	[76]
EI18	E. intestinalis		human nasal	[76]
Elg	E. intestinalis		human alveolar	[76]
EH	E. hellem		human eye	[77]

doi:10.1371/journal.pone.0010539.t001

sequenced with primers JOHE20578, JOHE20579, JOHE20720-CAGTAAAAAGGCGCAAGGAC, and JOHE20721-CTAGA-ATGCGCCCCATACAT. Three independent PCR reactions were performed and analyzed. The *sex*-related locus of *E. intestinalis* and *E. hellem* was identified through in-depth genome surveys. This locus was samples in all isolates analyzed here using the following "forward" primer sets: TPTF1-TGTGCAGAGAGTTTACGCTCGTT; TPT-F2-TGAACTATGTTGGGCTGACCATAA; TPTF3-CTGACC-ATAAGCATTGCAGGAAT in combination with the following reverse primers: HelicaseR1-GGCTTGACATTCCGTATCTC-GAC and HelicaseR2-TACGACCTATGTGACGAGAGAACAT

The *sex*-related locus of *N. ceranae* and *RPL21-RPS9* synteny were identified by Blast with the *E. cuniculi* TPT, HMG, and RNA helicase genes using Formatdb against a local copy of the NCBI nr database.

Annotation and phylogenetic analyses

Sequences were annotated by using FGENESH or ORFfinder (NCBI). For phylogenic analyses for the *sex*-related locus components, deduced amino sequences were aligned with ClustalW and the alignment results were manually inspected and corrected if needed. Maximum likelihood trees (bootstrap number = 100) were generated by using the PhyML 3.0 software [79].

Blast search for the *RPS9-RPL21* gene synteny, glutamylprolyl tRNA synthetase gene, and ubiquitin-ribosomal subunit S30 gene

Blast search with glutamyl-prolyl tRNA sythetase and ubiquitin-ribosomal S30 genes against Mucor circinelloides (http:// genome.jgi-psf.org/Muccil/Muccil.home.html), Phycomyces blakesleeanus (http://genome.jgi-psf.org/Phybl1/Phybl1.home.html), Rhizopus oryzae (http://www.broadinstitute.org/annotation/genome/ rhizopus_oryzae/MultiHome.html), Batrachochytrium dendrobatidis (http:// www.broadinstitute.org/annotation/genome/batrachochytrium_ dendrobatidis/MultiHome.html), Allomyces macrogynus (the Origin of Multicellularity Project at the Broad Institute), Encephalitozoon cuniculi (NCBI), Enterocytozoon bieneusi (NCBI), Nosema ceranae (NCBI), and Antonospora locustae (http://gmod.mbl.edu/antonospora) genomes was conducted to identify homologs in the basal fungal lineages. The flanking areas were manually annotated to test whether fused amino-acyl synthetases were conserved in these fungi. A synteny search for RPS9-RPL21 was conducted against the genomes of Capsaspora owczarzaki, Proterospongia sp, and Spizellomyces punctatus presented in the database for the Origin of Multicellularity Project at

References

- Troemel ER, lix M-A, Whiteman NK, Barriere A, Ausubel FM (2008) Microsporidia are natural intracellular parasites of the nematode *Caenorhabditis elegans*. PLoS Biol 6: e309.
- Keeling PJ, Fast NM (2002) Microsporidia: biology and evolution of highly reduced intracellular parasites. Annu Rev Microbiol 56: 93–116.
- Wittner M, Weiss LM (1999) The microsporidia and microsporidiosis. Washington D.C.: ASM Press.
- Didier ES, Maddry JA, Brindley PJ, Stovall ME, Didier PJ (2005) Therapeutic strategies for human microsporidia infections. Expert Rev of Anti infec Ther 3: 419–434.
- Xu Y, Weiss LM (2005) The microsporidian polar tube: a highly specialised invasion organelle. Int J Parasitol 35: 941–953.
- Corradi N, Keeling PJ (2009) Microsporidia: a journey through radical taxonomical revisions. Fungal Biol Rev 23: 1–8.
- 7. Keeling P (2009) Five questions about microsporidia. PLoS Pathog 5: e1000489.
- Vossbrinck CR, Maddox JV, Friedman S, Debrunner-Vossbrinck BA, Woese CR (1987) Ribosomal-RNA sequence suggests microsporidia are extremely ancient eukaryotes. Nature 326: 411–414.
- 9. Cavalier-Smith T (1986) The kingdoms of organisms. Nature 324: 416-417.
- Peyretaillade E, Biderre C, Peyret P, Duffieux F, Metenier G, et al. (1998) Microsporidian *Encephalitozoon cuniculi*, a unicellular eukaryote with an unusual

the Broad Institute. For other eukaryotic lineages, Giardia lamblia (Excavata) (NCBI), Phytophthora infestans (Chromista) (Broad Institute), Arabidopsis thalina (Planta) (NCBI), and three amoebozoans (NCBI) including the Entamoeba histolytica, E. dispar, and Dictyostelium discoideum genomes were analyzed. Four archiascomycete genomes for Schizosaccharomyces pombe, S. japonicus, S. octosporus, and S. cryophobus (http:// www.broadinstitute.org/annotation/genome/schizosaccharomyces_ group/MultiHome.html) were analyzed for RPS9-RPL21 gene synteny.

Supporting Information

File S1 Calculation of the probability of convergence to similar gene clusters.

Found at: doi:10.1371/journal.pone.0010539.s001 (0.04 MB DOC)

Figure S1 Fungal specific *RPL21-RPS9* gene cluster in newly sequenced microsporidians and fungi.

Found at: doi:10.1371/journal.pone.0010539.s002 (0.34 MB TIF)

Figure S2 A fusion gene for ubiquitin and ribosome small subunit S30 found within non-fungal lineages in opisthokonts. Found at: doi:10.1371/journal.pone.0010539.s003 (0.36 MB TIF)

Figure S3 A fusion gene for two tRNA synthetases found within non-fungal lineages in opisthokonts.

Found at: doi:10.1371/journal.pone.0010539.s004 (0.38 MB TIF)

Figure S4 Sequence comparison for homeodomain gene clusters in four *E. cuniculi* isolates.

Found at: doi:10.1371/journal.pone.0010539.s005 (0.07 MB TIF)

Acknowledgments

We thank Tim James, Jason Stajich, Cecelia Shertz, Ingo Ebersberger, Paul Fox, and John Taylor for critical discussions. We are indebted to Louis Weiss and Elizabeth Didier for providing *E. cuniculi, E. hellem*, and *E. intestinalis* isolates and instructions and advice for culture. We are grateful to the Broad Institute and the DOE Joint Genome Institute for making genome sequences available.

Author Contributions

Conceived and designed the experiments: PJK JH. Performed the experiments: SCL NC SD FSD. Analyzed the data: SCL NC FSD PJK JH. Contributed reagents/materials/analysis tools: PJK JH. Wrote the paper: SCL NC PJK JH.

chromosomal dispersion of ribosomal genes and a LSU rRNA reduced to the universal core. Nucleic Acids Res 26: 3513–3520.

- Hirt RP, Logsdon JM, Healy B, Dorey MW, Doolittle WF, et al. (1999) Microsporidia are related to fungi: evidence from the largest subunit of RNA polymerase II and other proteins. Proc Natl Acad Sci U S A 96: 580–585.
- Weiss LM, Edlind TD, Vossbrinck CF, Hashimoto T (1999) Microsporidian molecular phylogeny: the fungal connection. J Eukaryot Microbiol 46: 17S–18S.
- Edlind TD, Li J, Visvesvara GS, Vodkin MH, McLaughlin GL, et al. (1996) Phylogenetic analysis of beta-tubulin sequences from amitochondrial protozoa. Mol Phylogenet Evol 5: 359–367.
- Keeling PJ, Doolittle WF (1996) Alpha-tubulin from early-diverging eukaryotic lineages and the evolution of the tubulin family. Mol Biol Evol 13: 1297–1305.
- James TY, Kauff F, Schoch CL, Matheny PB, Hofstetter V, et al. (2006) Reconstructing the early evolution of fungi using a six-gene phylogeny. Nature 443: 818–822.
- Williams BAP, Hirt RP, Lucocq JM, Embley TM (2002) A mitochondrial remnant in the microsporidian *Trachipleistophora hominis*. Nature 418: 865– 869.
- Lee SC, Corradi N, Byrnes EJ, Torres-Martinez S, Dietrich FS, et al. (2008) Microsporidia evolved from ancestral sexual fungi. Curr Biol 18: 1675–1679.

- Lee SC, Weiss LM, Heitman J (2009) Generation of genetic diversity in microsporidia via sexual reproduction and horizontal gene transfer. Commun Integr Biol 2: 1–5.
- Thomarat F, Vivarès CP, Gouy M (2004) Phylogenetic analysis of the complete genome sequence of *Encephalitozoon cuniculi* supports the fungal origin of microsporidia and reveals a high frequency of fast-evolving genes. J Mol Evol 59: 780–791.
- Gill EE, Fast NM (2006) Assessing the microsporidia-fungi relationship: combined phylogenetic analysis of eight genes. Gene 375: 103–109.
- Keeling P (2003) Congruent evidence from alpha-tubulin and beta-tubulin gene phylogenies for a zygomycete origin of microsporidia. Fungal Genet Biol 38: 298–309.
- Keeling PJ, Luker MA, Palmer JD (2000) Evidence from beta-tubulin phylogeny that microsporidia evolved from within the fungi. Mol Biol Evol 17: 23–31.
- Idnurm A, Walton FJ, Floyd A, Heitman J (2008) Identification of the sex genes in an early diverged fungus. Nature 451: 193–196.
- Daniels KJ, Srikantha T, Lockhart SR, Pujol C, Soll DR (2006) Opaque cells signal white cells to form biofilms in *Candida albicans*. EMBO J 25: 2240–2252.
- Dyer PS (2008) Evolutionary biology: genomic clues to original sex in fungi. Curr Biol 18: R207–R209.
- Dyer PS (2008) Evolutionary biology: microsporidia sex-a missing link to fungi. Curr Biol 18: R1012–1014.
- Casselton LA (2008) Fungal sex genes-searching for the ancestors. BioEssays 30: 711–714.
- Malik S-B, Pightling AW, Stefaniak LM, Schurko AM, Logsdon JM, Jr. (2008) An expanded inventory of conserved meiotic genes provides evidence for sex in *Trichomonas vaginalis*. PLoS ONE 3: e2879.
- Schurko AM, Logsdon JMJ (2008) Using a meiosis detection toolkit to investigate ancient asexual "scandals" and the evolution of sex. BioEssays 30: 579–589.
- Schurko AM, Neiman M, Logsdon JM, Jr. (2009) Signs of sex: what we know and how we know it. Trends Ecol Evol 24: 208–217.
- Hazard EI, Brookbank JW (1984) Karyogamy and meiosis in an Amblyospora Sp (Microspora) in the mosquito Cules salinarius. J Invertebr Pathol 44: 3–11.
- Sweeney AW, Graham MF, Hazard EI (1988) Life cycle of Amblyospora dyxenoides sp. nov. in the mosquito Culex annulirostris and the copepod Mesocyclops albians. J Invertebr Pathol 51: 46–57.
- Liu Y, Steenkamp E, Brinkmann H, Forget L, Philippe H, et al. (2009) Phylogenomic analyses predict sistergroup relationship of nucleariids and Fungi and paraphyly of zygomycetes with significant support. BMC Evol Biol 9: 272.
- Stajich JÉ, Berbee ML, Blackwell M, Hibbett DS, James TY, et al. (2009) The fungi. Curr Biol 19: R840–R845.
- Shalchian-Tabrizi K, Minge MA, Espelund M, Orr R, Ruden T, et al. (2008) Multigene phylogeny of Choanozoa and the origin of animals. PLoS ONE 3: e2098.
- Berthonneau E, Mirande M (2000) A gene fusion event in the evolution of aminoacyl-tRNA synthetases. FEBS Lett 470: 300–304.
- Mukhopadhyay R, Jia J, Arif A, Ray PS, Fox PL (2009) The GAIT system: a gatekeeper of inflammatory gene expression. Trends Biochem Sci 34: 324–331.
- Jia J, Arif A, Ray PS, Fox PL (2008) WHEP domains direct noncanonical function of glutamyl-prolyl tRNA synthetase in translational control of gene expression. Mol Cell 29: 679–690.
- Katinka MD, Duprat S, Cornillot E, Metenier G, Thomarat F, et al. (2001) Genome sequence and gene compaction of the eukaryote parasite *Encephalitozoon cuniculi*. Nature 414: 450–453.
- Lee SC, Ni M, Li W, Shertz C, Heitman J (2010) The evolution of sex: a perspective from the fungal kingdom. Microbiol Mol Biol Rev: In press.
- Lengeler KB, Wang P, Cox GM, Perfect JR, Heitman J (2000) Identification of the MATa mating-type locus of *Cryptococcus neoformans* reveals a serotype A MATa strain thought to have been extinct. Proc Natl Acad Sci U S A 97: 14455–14460.
- Lin X, Heitman J (2007) Mechanisms of homothallism in fungi and transitions between heterothalism and homothalism. In: Heitman J, Kronstad JW, Taylor JW, Casselton LA, eds. Sex in fungi. Washington, DC: ASM Press.
- Lin X, Hull CM, Heitman J (2005) Sexual reproduction between partners of the same mating type in *Cryptococcus neoformans*. Nature 434: 1017–1021.
- Lin X, Litvintseva AP, Nielsen K, Patel S, Floyd A, et al. (2007) αADα hybrids of *Cryptococcus neoformans*: evidence of same-sex mating in nature and hybrid fitness. PLoS Genet 3: e186.
- 45. Lin X, Patel S, Litvintseva AP, Floyd A, Mitchell TG, et al. (2009) Diploids in the *Cryptococcus neoformans* serotype A population homozygous for the α mating type originate via unisexual mating. PLoS Pathog 5: e1000283.
- Alby K, Schaefer D, Bennett RJ (2009) Homothallic and heterothallic mating in the opportunistic pathogen *Candida albicans*. Nature 460: 890–893.
- Heitman J (2009) Microbial genetics: love the one you're with. Nature 460: 807–808.
- Kahmann R, Schirawski J (2007) Mating in the smut fungi: from a to b to the downstream cascades. In: Heitman J, Kronstad JW, Taylor JW, Casselton LA, eds. Sex in fungi. Washington, DC: ASM Press.
- Morrow CA, Fraser JA (2009) Sexual reproduction and dimorphism in the pathogenic basidiomycetes. FEMS Yeast Res 9: 161–177.
- Hull CM, Boily MJ, Heitman J (2005) Sex-specific homeodomain proteins Sxi1α and Sxi2a coordinately regulate sexual development in *Cryptococcus neoformans*. Eukaryot Cell 4: 526–535.

- Ironside J (2007) Multiple losses of sex within a single genus of microsporidia. BMC Evol Biol 7: 48.
- Bürglin TR (2003) The homeobox genes of *Encephalitozoon cuniculi* (Microsporidia) reveal a putative mating-type locus. Dev Genes Evol 213: 50–52.
- Dietrich FS, Voegeli S, Brachat S, Lerch A, Gates K, et al. (2004) The Ashbya gosypii genome as a tool for mapping the ancient Saccharomyces cerevisiae genome. Science 304: 304–307.
- Badrane H, May G (1999) The divergence-homogenization duality in the evolution of the b1 mating type gene of *Coprinus cinereus*. Mol Biol Evol 16: 975–986.
- May G, Shaw F, Badrane H, Vekemans X (1999) The signature of balancing selection: Fungal mating compatibility gene evolution. Proc Natl Acad Sci U S A 96: 9172–9177.
- Swanson WJ, Vacquier VD (2002) The rapid evolution of reproductive proteins. Nat Rev Genet 3: 137–144.
- Wu J, Saupe SJ, Glass NL (1998) Evidence for balancing selection operating at the het-c heterokaryon incompatibility locus in a group of filamentous fungi. Proc Natl Acad Sci U S A 95: 12398–12403.
- Polonais V, Prensier G, Metenier G, Vivares CP, Delbac F (2005) Microsporidian polar tube proteins: highly divergent but closely linked genes encode PTP1 and PTP2 in members of the evolutionarily distant *Antonospora* and *Encephalitozoon* groups. Fungal Genet Biol 42: 791–803.
- MacKay VL, Welch SK, Insley MY, Manney TR, Holly J, et al. (1988) The Saccharomyces cerevisiae BAR1 gene encodes an exported protein with homology to pepsin. Proc Natl Acad Sci U S A 85: 55–59.
- Schaefer D, Cote P, Whiteway M, Bennett RJ (2007) Barrier activity in *Candida* albicans mediates pheromone degradation and promotes mating. Eukaryot Cell 6: 907–918.
- Fraser JA, Diezmann S, Subaran RL, Allen A, Lengeler KB, et al. (2004) Convergent evolution of chromosomal sex-determining regions in the animal and fungal kingdoms. PLoS Biol 2: e384.
- Lengeler KB, Fox DS, Fraser JA, Allen A, Forrester K, et al. (2002) Mating-type locus of *Cryptococcus neoformans*: a step in the evolution of sex chromosomes. Eukaryot Cell 1: 704–718.
- Iwase M, Satta Y, Hirai Y, Hirai H, Imai H, et al. (2003) The amelogenin loci span an ancient pseudoautosomal boundary in diverse mammalian species. Proc Natl Acad Sci U S A 100: 5258–5263.
- Butler G, Kenny C, Fagan A, Kurischko C, Gaillardin C, et al. (2004) Evolution of the *MAT* locus and its Ho endonuclease in yeast species. Proc Natl Acad Sci U S A 101: 1632–1637.
- Fraser JA, Hsueh Y-P, Findley K, Heitman J (2007) Evolution of the mating-type locus: the basidiomycetes. In: Heitman J, Kronstad JW, Taylor JW, Casselton LA, eds. Sex in fungi. Washington, DC: ASM Press.
- Reedy JL, Floyd AM, Heitman J (2009) Mechanistic plasticity of sexual reproduction and meiosis in the *Candida* pathogenic species complex. Curr Biol 19: 891–899.
- Butler G, Rasmussen MD, Lin MF, Santos MAS, Sakthikumar S, et al. (2009) Evolution of pathogenicity and sexual reproduction in eight *Candida* genomes. Nature 459: 657–662.
- Butler G (2010) Fungal sex and pathogenesis. Clin Microbiol Rev 23: 140–159.
 Fraser JA, Stajich JE, Tarcha EJ, Cole GT, Inglis DO, et al. (2007) Evolution of
- 69. Pract JA, Stajich JL, Farcha EJ, Cole GT, Highs DO, et al. (2007) Evolution of the mating type locus: insights gained from the dimorphic primary fungal pathogens Histoplasma capsulatum, Coccidioides immitis, and Coccidioides posadasii. Eukaryot Cell 6: 622–629.
- Akiyoshi DE, Morrison HG, Lei S, Feng X, Zhang Q, et al. (2009) Genomic survey of the non-cultivatable opportunistic human pathogen, *Enterocytozoon bieneusi*. PLoS Pathog 5: e1000261.
- Cornman RS, Chen YP, Schatz MC, Street C, Zhao Y, et al. (2009) Genomic analyses of the microsporidian *Nosema ceranae*, an emergent pathogen of honey bees. PLoS Pathog 5: e1000466.
- Corradi N, Haag K, Pombert J-F, Ebert D, Keeling P (2009) Draft genome sequence of the Daphnia pathogen *Octosporea bayeri*: insights into the gene content of a large microsporidian genome and a model for host-parasite interactions. Genome Biol 10: R106.
- Xiao L, Li L, Visvesvara GS, Moura H, Didier ES, et al. (2001) Genotyping *Encephalitozoon curiculi* by multilocus analyses of genes with repetitive sequences. J Clin Microbiol 39: 2248–2253.
- Didier ES, Vossbrinck CR, Baker MD, Rogers LB, Bertucci DC, et al. (1995) Identification and characterization of three *Encephalitozoon cuniculi* strains. Parasitology 111: 411–421.
- Xu Y, Takvorian P, Cali A, Wang F, Zhang H, et al. (2006) Identification of a new spore wall protein from *Encephalitozoon cuniculi*. Infect Immun 74: 239–247.
- Didier ES, Roger LB, Orenstein JM, Baker MD, Vossbrinck CR, et al. (1996) Characterization of *Encephalitozoon (Septata) intestinalis* isolates cultured from nasal mucosa and bronchoalveolar lavage fluids of two AIDS patients. J Eukaryot Microbiol 43: 34–43.
- Didier PJ, Didier ES, Orenstein JM, Shadduck JA (1991) Fine structure of a new human microsporidian, *Encephalitozoon hellem*, in culture. J Protozool 38: 502–507.
- Green LC, Didier PJ, Didier ES (1999) Fractionation of sporogonial stages of the microsporidian *Encephalitozoon cuniculi* by Percoll gradients. J Eukaryot Microbiol 46: 434–438.
- Guindon S, OG (2003) A simple, fast, and accurate algorithm to estimate large phylogenies by maximum likelihood. Syst Biol 52: 696–704.